

Thurrock - An ambitious and collaborative community which is proud of its heritage and excited by its diverse opportunities and future

Health and Wellbeing Overview and Scrutiny Committee

The meeting will be held at 7.00 pm on 3 November 2022

Committee Room 2, Civic Offices, New Road, Grays, Essex, RM17 6SL.

Membership:

Councillors Shane Ralph (Chair), Terry Piccolo (Vice-Chair), Tony Fish, Georgette Polley, Jane Pothecary and Sue Sammons

Georgina Bonsu (Thurrock Lifestyle Solutions) and Kim James (Healthwatch Thurrock Representative)

Substitutes:

Councillors Alex Anderson, Adam Carter, Victoria Holloway, John Kent and Elizabeth Rigby

Agenda

Open to Public and Press

Page

1. Apologies for Absence

2. Minutes 5 - 12

To approve as a correct record the minutes of the Health and Wellbeing Overview and Scrutiny Committee meeting held on 1 September 2022.

3. Urgent Items

To receive additional items that the Chair is of the opinion should be considered as a matter of urgency, in accordance with Section 100B (4) (b) of the Local Government Act 1972. To agree any relevant briefing notes submitted to the Committee.

4. Declarations of Interests

6.	Community Inpatient Beds in Mid and South Essex	13 - 16
7.	Under Doctoring in Thurrock - Powerpoint Presentation	
8.	Integrated Medical Centres Update - Powerpoint Presentation	
9.	Transforming Health and Care in Thurrock - Powerpoint Presentation	
10.	Request to Consult for the Charging of Assistive Technology Monitoring Service	17 - 20
11.	Annual Public Health Report 2022	21 - 90
12.	Adults, Housing and Health - Fees and Charges Pricing Strategy 2023/24	91 - 104
13.	Service Harmonisation Mid and South Essex ICB	105 - 116
14.	Work Programme	117 - 120

Queries regarding this Agenda or notification of apologies:

Please contact Jenny Shade, Senior Democratic Services Officer by sending an email to Direct.Democracy@thurrock.gov.uk

Agenda published on: 26 October 2022

5.

HealthWatch

Information for members of the public and councillors

Access to Information and Meetings

Advice Regarding Public Attendance at Meetings

If you are feeling ill or have tested positive for Covid and are isolating you should remain at home, the meeting will be webcast and you can attend in that way.

Hand sanitiser will also be available at the entrance for your use.

Recording of meetings

This meeting will be live streamed and recorded with the video recording being published via the Council's online webcast channel: www.thurrock.gov.uk/webcast

If you have any queries regarding this, please contact Democratic Services at Direct.Democracy@thurrock.gov.uk

Guidelines on filming, photography, recording and use of social media at council and committee meetings

The council welcomes the filming, photography, recording and use of social media at council and committee meetings as a means of reporting on its proceedings because it helps to make the council more transparent and accountable to its local communities. If you wish to film or photograph the proceedings of a meeting and have any special requirements or are intending to bring in large equipment please contact the Communications Team at CommunicationsTeam@thurrock.gov.uk before the meeting. The Chair of the meeting will then be consulted and their agreement sought to any specific request made.

Where members of the public use a laptop, tablet device, smart phone or similar devices to use social media, make recordings or take photographs these devices must be set to 'silent' mode to avoid interrupting proceedings of the council or committee. The use of flash photography or additional lighting may be allowed provided it has been discussed prior to the meeting and agreement reached to ensure that it will not disrupt proceedings.

The Chair of the meeting may terminate or suspend filming, photography, recording and use of social media if any of these activities, in their opinion, are disrupting proceedings at the meeting.

Thurrock Council Wi-Fi

Wi-Fi is available throughout the Civic Offices. You can access Wi-Fi on your device by simply turning on the Wi-Fi on your laptop, smartphone or tablet.

- You should connect to TBC-GUEST
- Enter the password **Thurrock** to connect to/join the Wi-Fi network.
- A Terms & Conditions page should appear and you have to accept these before you can begin using Wi-Fi. Some devices require you to access your browser to bring up the Terms & Conditions page, which you must accept.

The ICT department can offer support for council owned devices only.

Evacuation Procedures

In the case of an emergency, you should evacuate the building using the nearest available exit and congregate at the assembly point at Kings Walk.

How to view this agenda on a tablet device



You can view the agenda on your <u>iPad</u> or <u>Android Device</u> with the free modern.gov app.

Members of the Council should ensure that their device is sufficiently charged, although a limited number of charging points will be available in Members Services.

To view any "exempt" information that may be included on the agenda for this meeting, Councillors should:

- Access the modern.gov app
- Enter your username and password

DECLARING INTERESTS FLOWCHART – QUESTIONS TO ASK YOURSELF

Breaching those parts identified as a pecuniary interest is potentially a criminal offence

Helpful Reminders for Members

- Is your register of interests up to date?
- In particular have you declared to the Monitoring Officer all disclosable pecuniary interests?
- Have you checked the register to ensure that they have been recorded correctly?

When should you declare an interest at a meeting?

- What matters are being discussed at the meeting? (including Council, Cabinet, Committees, Subs, Joint Committees and Joint Subs); or
- If you are a Cabinet Member making decisions other than in Cabinet what matter is before you for single member decision?



Does the business to be transacted at the meeting

- relate to; or
- · likely to affect

any of your registered interests and in particular any of your Disclosable Pecuniary Interests?

Disclosable Pecuniary Interests shall include your interests or those of:

- your spouse or civil partner's
- a person you are living with as husband/ wife
- a person you are living with as if you were civil partners

where you are aware that this other person has the interest.

A detailed description of a disclosable pecuniary interest is included in the Members Code of Conduct at Chapter 7 of the Constitution. Please seek advice from the Monitoring Officer about disclosable pecuniary interests.

What is a Non-Pecuniary interest? – this is an interest which is not pecuniary (as defined) but is nonetheless so significant that a member of the public with knowledge of the relevant facts, would reasonably regard to be so significant that it would materially impact upon your judgement of the public interest.

Pecuniary

If the interest is not already in the register you must (unless the interest has been agreed by the Monitoring Officer to be sensitive) disclose the existence and nature of the interest to the meeting

If the Interest is not entered in the register and is not the subject of a pending notification you must within 28 days notify the Monitoring Officer of the interest for inclusion in the register

Unless you have received dispensation upon previous application from the Monitoring Officer, you must:

- Not participate or participate further in any discussion of the matter at a meeting;
- Not participate in any vote or further vote taken at the meeting; and
- leave the room while the item is being considered/voted upon

If you are a Cabinet Member you may make arrangements for the matter to be dealt with by a third person but take no further steps

Non- pecuniary

Declare the nature and extent of your interest including enough detail to allow a member of the public to understand its nature

You may participate and vote in the usual way but you should seek advice on Predetermination and Bias from the Monitoring Officer.

Our Vision and Priorities for Thurrock

An ambitious and collaborative community which is proud of its heritage and excited by its diverse opportunities and future.

- 1. **People** a borough where people of all ages are proud to work and play, live and stay
 - High quality, consistent and accessible public services which are right first time
 - Build on our partnerships with statutory, community, voluntary and faith groups to work together to improve health and wellbeing
 - Communities are empowered to make choices and be safer and stronger together
- 2. **Place** a heritage-rich borough which is ambitious for its future
 - Roads, houses and public spaces that connect people and places
 - Clean environments that everyone has reason to take pride in
 - Fewer public buildings with better services
- 3. **Prosperity** a borough which enables everyone to achieve their aspirations
 - Attractive opportunities for businesses and investors to enhance the local economy
 - Vocational and academic education, skills and job opportunities for all
 - Commercial, entrepreneurial and connected public services

Minutes of the Meeting of the Health and Wellbeing Overview and Scrutiny Committee held on 1 September 2022 at 7.00 pm

Present: Councillors Shane Ralph (Chair), Terry Piccolo (Vice-Chair),

Tony Fish, Georgette Polley, Jane Pothecary and Graham Snell

(Substitute) (substitute for Sue Sammons)

Apologies: Councillors Deborah Huelin and Sue Sammons

In attendance:

Georgina Bonsu, Thurrock Lifestyle Solutions

Lee Henley, Strategic Lead, Information Management

lan Kennard, Highways England

Dave Marshall, NHS Arden and Greater East Midlands

Commissioning Support Unit

Steve Porter, Interim Director, Thurrock Alliance

Tina Starling, Interim Executive Director Oversight, Assurance and Delivery, Mid and South Essex Integrated Care Board Ian Wake, Corporate Director of Adults, Housing and Health

Catherine Wilson, Strategic Lead Commissioning and

Procurement

Rhiannon Whiteley, Senior Democratic Services Officer

Before the start of the Meeting, all present were advised that the meeting may be filmed and was being recorded, with the audio recording to be made available on the Council's website.

10. Minutes

Minutes of the Health and Wellbeing Overview and Scrutiny Committee held on the 7 June 2022 were approved as a correct record.

11. Urgent Items

No urgent items were received.

12. Declarations of Interests

There were no declarations of interest.

13. HealthWatch

Due to the presenter being unable to attend the meeting, the Chair moved on to the next item.

14. Grays Integrated Medical and Wellbeing Centre (IMWC) Engagement Update - (PowerPoint)

Tina Starling provided members with a Power Point presentation. This PowerPoint presentation can be found on the following link:

(Public Pack)IMWC Engagement Update Presentation Agenda Supplement for Health and Wellbeing Overview and Scrutiny Committee, 01/09/2022 19:00 (thurrock.gov.uk)

The Chair expressed concern about the level of primary care going into the IMWC's and commented that this seemed to differ from what they had been told previously.

Stephen Porter responded that following the pattern the Council set out in Partnership with other organisations of looking at a range of services and integrated hubs of social care, health and other professionals, third sector, voluntary and community, the very baseline would be to have a GP presence there. He further explained it will ultimately depend on which model is chosen. If they go with option 3 everyone wont be on the same site. He clarified that this in itself wont bring in new GP's but there is another programme that is going to bring in 12 new GP's into the area. He confirmed that they also have plans to change how GP's work as primary care networks in a more collaborative way, there are services such as local area coordination and social prescribing to take pressure off GP's. It has been proven elsewhere that co-location is really effective in terms of networking so people don't have to tell their story several times over and to get a more joined up response rather than having to go through 15 different doors they go through just one. Residents will have at least what they have now in terms of primary care but third sector voluntary professionals as well.

The Chair asked the Corporate Director of Adults, Housing and Health for his view. The Corporate Director of Adults, Housing and Health confirmed that they need to be careful about the numbers as it does not appear to be a representative sample and it would be dangerous to conclude a preferred option by counting the numbers. He clarified that the original model was primary care as part of an IMC and that moved to a primary care network where a lot more services will be provided to residents in the network. The Corporate Director of Adults, Housing and Health confirmed that he would prefer to have primary care on site.

Councillor Pothecary queried if option 4 is realistic in terms of fitting in all of the services that have been promised will be transferred from Orsett to Lodge Lane along with building a new GP site as well. Councillor Pothecary also commented that it is very clear from the consultation that what people care about is capacity and she questioned what is being done about that.

Stephen Porter responded that with regard to Orsett they needed to improve access to all its services as it is an old building that needs refurbishing and it

is not fit for purpose in terms of modern expectations of services in the NHS. The services that come out of there need to go somewhere else and to an accessible place. Based on further discussions as part of the scoring process and when they develop the business case, they will be looking at what meets the needs of the community best but they will also need to factor in other considerations such as transport and the Council's clean air policy and accessibility for disabled residents. Stephen Porter acknowledged the concerns about capacity and people being able to get appointments and confirmed this will be fully scoped out and addressed as part of the wider plan.

Councillor Pothecary questioned if they do go with option 4, would there be capacity at Stifford Clays to attract more GP's.

Stephen Porter replied that he could do a whole presentation on this issue alone and that the number of GP's is a challenge nationally. He confirmed that more people have been seen this year than last year and they are also trying to take the pressure off GP's through social prescribing. They are working with colleagues at the Council and they have 13 actions to transform how primary care works in Thurrock. Stephen Porter stated that they acknowledge the problem and are trying to address it.

Councillor Fish stated that he attended one of the engagement sessions at Community House in Seabrooke Rise and as noted in the presentation the turnout was disappointing. Councillor Fish stated that it was clear to him that option 4 should be the preferred option because of the advantages of colocation so it is a surprise that so many people were in favour of option 3 and therefore he queried if this is because there was a lot more replies when they visited the Stifford Clays surgery. If there had been more people at the engagement process in Seabrooke Rise and as these residents don't know the Stifford Clay's surgery, there may have been more replies favouring option 4

Tina Starling responded that when she visited other surgeries a lot of residents still went for the Stifford Clays option due to the traffic issues in Long Lane. Stifford Clays is a massive building and if they go with option 4 that site will be sold.

The Chair sought confirmation that there is going to be GP's at the Corringham IMC as previously stated.

Stephen Porter confirmed he was unable to answer this as he was not responsible for that area. The Chair requested a response to this question by email after the meeting.

Councillor Polley clarified that on page 6 of the agenda which covers the minutes of the previous meeting on 7 June 2022, Tiffany Hemming stated that from Sept 2022 12 newly qualified GP's will be based out of the Corringham IMC.

The Chair asked the Corporate Director for Adults, Housing and Health for an update on the Tilbury IMC. The Corporate Director for Adults, Housing and Health confirmed that the OBC (Outline Business Case) has been submitted but with the caveat that it needs formal approval.

Tina Starling and Stephen Porter left the meeting at 19.48

15. Community In-Patient Beds

This item has been postponed to the next meeting on 3 November 2022 as the presenters did not attend the meeting.

16. 2021/22 Annual Complaints and Representations Report - Adult Social Care

The Strategic Lead for Information Management presented the report.

The Chair commented that he was surprised following Covid that there hasn't been more complaints.

Councillor Fish queried that some of the learning seemed more like an outcome than learning and perhaps should be labelled as such.

The Strategic Lead for Information Management responded that it was a valid point and this could be adjusted going forward.

Councillor Polley queried how external providers complaint systems worked and if they used the same audit system as the Council.

The Strategic Lead for Information Management clarified that each quarter members of his team contact every provider and they capture the complaints data for this report provided to the Committee. Feedback is then provided to the contracts and commissioning team who check that learning from complaints is embedded as part of their compliance visits.

Councillor Polley noted that a complaint about missed medication had been put under the category 'quality of care' she queried whether it would be more appropriate for this to be put in the category 'potential safety issue'. Councillor Polley acknowledged the type of medication isn't confirmed in the report and therefore there isn't enough information to determine the seriousness of the missed medication.

The Strategic Lead for Information Management confirmed his view was that this complaint could be placed in either of these categories.

Councillor Polley also noted the majority of complaints are from relatives rather than the actual service users.

Councillor Pothecary queried the complaints that had gone to the Local Government Ombudsman. She asked for confirmation of what the complaints process is.

The Strategic Lead for Information Management confirmed that for adults there is just a stage 1 complaints process internally and then complaints go on to the Ombudsman. One of the two complaints that went to the Local Government Ombudsman however went straight to the Ombudsman and it is at the discretion of the Ombudsman to take the complaint on straight away but 99% of the time the Ombudsman will ask if the complaint has gone through Thurrock's own complaint process first.

Councillor Pothecary queried the complaint about the Safeguarding referral not been completed and asked at what point was this remedied.

The Strategic Lead for Information Management clarified that safeguarding concerns are looked at outside of the complaints process and an internal investigation followed to look into this.

Councillor Snell highlighted that nobody had mentioned the compliments. Councillor Snell stated that the complaints do not appear to be systemic but more about individuals making mistakes and it would be helpful to know how many interactions have taken place during this period to provide a better idea of the numbers as they seem very low.

The Corporate Director for Adults, Housing and Health clarified that they care for more than 10,000 individuals who have 2 or 3 interventions a day so it could be as many as 10 million interactions. He commented that humans make mistakes and they need to know about them to learn from them. He stressed to the committee that if they are aware residents are unhappy that they do want to know about it.

The Strategic Lead for Information Management stated that they are constantly going out to raise awareness of how to complain. Posters have been put up in every care home.

Neil Woodbridge (Thurrock Lifestyle Solutions) confirmed that they sit on the Safeguarding Adults boards and coming up is an annual event where the members of the board go out in a particular week period to look at every single provider in Thurrock. The providers are not told the specific night they will visit. They are also concerned about the number of complaints and suggested that they could do a local campaign called, 'do you know how to complain?'. Neil Woodbridge also raised whether there could be a breakdown of the protected characteristics of those who are complaining, he raised concerns that those that have enduring dementia or learning disabilities may be less likely to complain and that they may need to look at the process being made even more easily accessible.

RESOLVED:

That the Health and Wellbeing Overview and Scrutiny Committee consider and note the report.

17. Contract for Occupational Therapy and Independent Mobility Assessment Service

The Commissioning Manager for Adults, Housing and Health presented the report.

Councillor Pothecary asked if they have looked properly at an in-house option. She also commented that they should be talking to the people who use these services and organisations who work with people who use these services. She highlighted that she was struggling to support the recommendation at this time in the absence of this information.

The Commissioning Manager for Adults, Housing and Health responded that outsourcing the assessment process has saved money for the Local Authority.

The Corporate Director for Adults, Housing and Health stated that if money was no object, he would have the service in-house as they would have maximum control but they only have the budget that they have.

Councillor Fish agreed with Councillor Pothecary that he cannot agree the recommendation unless there is more feedback on an in-house option.

Councillor Polley commented that the thought of delaying this report and resident's assessments would give her more concern and she therefore supported the recommendation.

Following the vote 4 members voted in favour and 2 members voted against the recommendation.

RESOLVED:

That Health and Wellbeing Overview and Scrutiny Committee supports the recommendation to go to market to reprocure the contract to provide an Occupational Therapy and Independent Mobility Assessments service.

18. Contract to Supply, Install, Maintain & Repair Telecare Equipment

The Commissioning Manager for Adults, Housing and Health presented the report.

The Commissioning Manager for Adults, Housing and Health clarified that they don't go to manufacturers directly but to an intermediary who scans the

market for them and this intermediary also then has the technological skills to install and train.

Councillor Pothecary queried with the longer contract whether there will be a break clause in place and whether there will be a user panel.

The Commissioning Manager for Adults, Housing and Health confirmed there will be a break clause and it is their intention to bring service users on board and to put them in front of bidders to ask them questions directly as they find this usually helps to find out the bidder who has the most knowledge.

Councillor Pothecary thanked the Commissioning Manager for Adults, Housing and Health for the report.

RESOLVED:

That Health and Wellbeing Overview and Scrutiny Committee supports the recommendation to go to market to reprocure the contract to supply, install, maintain and repair telecare equipment

19. Work Programme

Item 7 regarding Community in-patient beds will be added to the next meeting on 3 November 2022.

The meeting finished at 8.30 pm

Approved as a true and correct record

CHAIR

DATE

Any queries regarding these Minutes, please contact Democratic Services at Direct.Democracy@thurrock.gov.uk



3 November 2022		ITEM: 6	
Health and Wellbeing Overview and Scrutiny Committee			
Community Inpatient Beds in Mid and South Essex			
Wards and communities affected:	Key Decision:		
All	N/A		
Report of: James Wilson, James Wilson, Transformation Director Mid and South Essex Community Collaborative			
Accountable Assistant Director: N/A			
Accountable Director: N/A			
This report is: Public			

Executive Summary

The purpose of this report is to update the Committee on work that is ongoing across Mid and South Essex (MSE) Integrated Care System (ICS) on the potential future configuration and focus of community inpatient beds.

This is the latest in a series of updates to the Committee

1. Recommendation(s)

The Health and Wellbeing Overview and Scrutiny Committee is asked to:

- Note this update.
- Agree to receive detailed proposals on any potential public consultation at a future meeting.

2. Introduction and Background

At the Committee's meeting on 04 November 2021, a detailed paper was presented which set out the plans of Mid and South Essex ICS to mobilise a significant programme to review the location, configuration and focus of NHS provided community in-patient beds. The Committee has been provided with periodic updates on progress since this point, most recently in September 2022.

Community hospital inpatient beds provide short-term rehabilitation services to care for people who are either too unwell to stay at home or, more often, who are being discharged from hospital but require additional support. In

general, these are frail older members of the community who have been admitted to one of our main acute hospitals or are people who have suffered a stroke and who, following a short stay in a main acute hospital, require specialist bed-based rehabilitation.

Previous papers have outlined the current and pre-COVID-19 configuration of community in-patient beds across MSE, together with the case for change.

Key factors driving the case for change include the need to:

- implement a more consistent model for intermediate care beds that is better aligned with wider community-based health and care services and the wider out of hospital system, including the recent development and expansion of virtual wards
- address significant shortages in the way bed-based community stroke rehabilitation is provided
- decide whether urgent, temporary changes made in 2020 to support the response to COVID-19 should be made permanent or whether a different configuration is now more appropriate

3. Progress to date

In recent months, considerable progress has been made, including the development of a range of configuration options, based on making best use of the existing community estate.

Specifically, the programme has now completed:

- detailed bed modelling, to determine the likely future number of intermediate care and stroke rehabilitation beds required across MSE
- an initial analysis of travel times, considering both private and public transport journeys
- an assessment of the condition of the existing estate and potential work required
- an detailed external clinical review of the emerging model for intermediate care and stroke, conducted by the East of England Clinical Senate
- initial pre-consultation engagement with patients, the public, staff and other stakeholders, the results of which were shared with the committee at its meeting on 01 September 2022

4. Current position

Since the programme mobilised in late 2021, there has been a general exacerbation in the pressure faced by hospitals, with capacity regularly becoming stretched. This has been a common pattern across most parts of England, including MSE.

One consequence of this pressure has been an increased focus on maximising the total number of beds available across the whole system to care for patients – acute and community. Recent guidance issued by NHS England (https://www.england.nhs.uk/publication/going-further-on-our-winter-resilience-plans/) emphasised the importance of maximising bed capacity, including the delivery of additional beds where previously 'moth-balled' beds or wards are available.

As a result of the above, consideration is now being given to the feasibility of bringing forward the re-opening of the intermediate care beds at Halstead Hospital and Mountnessing Court (Billericay), both of which have been closed since 2020.

If this first step is feasible and implemented, then this would broadly reflect the pre-2020 position for intermediate care, with beds provided at:

- Mayfield (Thurrock)
- Brentwood
- Halstead
- Cumberlege (Rochford)

It is important to note that, although the beds at Mayfield have remained open throughout this period (and there are no proposals to significantly change this service) the programme is liaising closely with Council Officers to ensure that future provision is aligned with the development of Integrated Medical and Wellbeing Centres.

If the beds at Mountnessing Court and Halstead are reopened, further consideration would then be given to the possible future location of stroke rehabilitation beds.

The Committee will recall that at present, there are no dedicated, ringfenced community stroke rehabilitation units in MSE. As a result, services locally do not fully comply with national standards or best practice. Addressing this, therefore, is a priority for the programme, and proposals are being developed for where such ringfenced capacity might best be provided from. Determining a final configuration will likely require public consultation, as it may constitute a significant service change.

5. Consultation (including Overview and Scrutiny, if applicable)

As outlined above, the key element of the Community Inpatient Beds programme that may require public consultation is stroke rehabilitation, as it is likely that proposals to established dedicated facilities would require some redesignation of bed capacity.

6. Impact on corporate policies, priorities, performance and community impact

All information regarding Community Equality Impact Assessments can be found here: https://intranet.thurrock.gov.uk/services/diversity-and-equality/ceia/

Report Author:

Andy Vowles
Cambridge Health Consulting

3 November 2022		ITEM: 10
Health and Wellbeing Overview and Scrutiny Committee		
Request to Consult for the Charging of Assistive Technology Monitoring Service		
Wards and communities affected:	Key Decision:	
All	Key	
Report of: Ian Kennard, Commissioning Manager, Adults Housing and Health		
Accountable Assistant Director: Les Billingham, Assistant Director, Adult Social Care and Community Development		
Accountable Director: Ian Wake, Corporate Director Adults Housing and Health		
This report is Public		

Executive Summary

It is a statutory requirement under the Care Act (2014) for the Authority to provide Assistive Technology (AT) free of charge to eligible individuals if the item is under £1k. These devices are, at present, monitored 24 hours a day 7 days a week by an Alarm Receiving Centre (ARC) that is based in Harty Close in Grays. The purpose of this monitoring service is to support individuals living at home for longer my mitigating risks such as falling, wandering etc.

There are 2197¹ individuals accessing this monitoring service at present that are eligible for support via Adult Social Care via a variety of devices and pay nothing to access this. Adult Social Care would like to consult with individuals accessing this service around potentially charging for this so we can offset some of the financial pressures the Authority faces.

- 1. Recommendation(s)
- 1.1 That Health and Wellbeing Overview and Scrutiny Committee comments on and supports the recommendation to consult with individuals using AT on potentially charging a fixed fee for accessing the monitoring service subject to a means test.

¹ Data supplied by ARC on May 12 2022

2. Introduction and Background

- 2.1 At present all AT is supplied via a contract held by Red Alert that costs Adult Social Care £107k per annum to fulfil its statutory requirements under the Care Act (2014) and has been in place since 2018.
- 2.2 Historically the Authority has charge £1.00 per week for Lifeline alarms that accessed the monitoring service, however this was repealed by Cabinet several years ago. No other monitoring service charges have been levied by Adult Social Care.
- 2.3 If the Authority were minded to charge for the monitoring service via a non-residential means test (as used for such things a homecare services), up to £200k could be generated in income for a flat fee of £5 per week, though this would fluctuate based on the individuals ability to pay. The current non-residential means test takes into consideration a person's ability to pay and additional expenses they may have in relation to their health and wellbeing, thus preventing putting people into poverty.
- 2.4 Other Authorities do charge for this service with Leeds declaring charges between £3.30 to £15.35 and Brighton & Hove between £20.30 to £26.30 per month² subject to a means test. This is not a universally charged service as some Authorities do not charge, others provide equipment source from Providers who then bill and other charge without a means test.
- 3. Issues, Options and Analysis of Options
- 3.1 Undertake consultation with a view to bring the result to cabinet for a future decision on charging (recommended).
- 3.1.1 The consultation would enable the Authority to seek individual opinions on their thoughts on paying for access to this service. This would provide an indication of those who would be likely, if charged, that would withdraw from service to better understand of the viability and suitability of applying charges to this monitoring service.
- 3.2 Do not consult on charging options (not recommended).
- 3.2.1 This would limit the services ability to achieve its savings targets closing an avenue that could generate up to £200k per annum and push the emphasis from charging to service cuts or provider negotiations.
- 3.2.2 At present the Authority is in the lowest quintile of spend on services nationally. Therefore, pressures around National Living Wage, inflation and National Insurance uplifts should be driving prices upward. This means negotiations with Providers will have limited impact thus placing more emphasis on charges and cost recovery in order to balance the bottom line.

² Information provided from Authorities via question issued to National Association of Financial Assessment Officers (NAFAO) May 26th 2022.

4. Reasons for Recommendation

4.1 The consultation would enable a frank discourse between residents and the Authority around the funding of the services, potential risks individuals may face and further explore income generation potential.

5. Consultation (including Overview and Scrutiny, if applicable)

5.1 Initial engagement has taken place with Assistive Technology Leads in Thurrock. Their view is that a small charge for services would be appropriate and would not negatively impact the effectiveness of the service offer. Though they feel it would be appropriate to explore the potential impacts further with individuals directly via a consultation exercise.

6. Impact on corporate policies priorities, performance and community impact

6.1 The consultation around charging of Assistive Technology monitoring service will impact on:

People – a borough where people of all ages are proud to work and play, live and stay.

7. Implications

7.1 Financial

Implications verified by: Mike Jones

Strategic Lead Finance Corporate Finance

The direct financial implications are contained within the body of the report. Savings linked to the proposals have been factored into the Councils Medium Term Financial Strategy, and will be considered as part of the 2023/24 base budget

7.2 Legal

Implications verified by: Kevin Molloy

Senior Contracts Lawyer Legal Services

Section 14 of the Care Act 2014 gives local authorities the power to charge for services, and any future decision to charge for the services referred to above will need to adhere to the requirements laid out in this legislation.

7.3 **Diversity and Equality**

Implications verified by: Roxanne Scanlon

Community Engagement and Project

Monitoring Officer

The proposed consultation is in line with regulations set out in the Care Act (2014) when considering charging for services. Additionally, consultation with the individuals that could be impacted by instituting charges for monitoring services will enable our democratically elected members to better weight up the potential impact and feeling towards potential charges. A Community Equality Impact Assessment will be completed following consultation to identify any negative impacts and inform any processes to mitigate these impacts as best as possible.

7.4 **Other** implications (where significant) – i.e. Staff, Health Inequalities, Sustainability, Crime and Disorder or Impact on Looked After Children

N/A

8. Background papers used in preparing this report (include their location and identify whether any are exempt or protected by copyright):

N/A

9. Appendices to the report

N/A

Report Author:

lan Kennard
Commissioning Manager
Adults Housing and Health

3 November 2022		ITEM: 11
Health and Wellbeing Overview and Scrutiny Committee		
Annual Public Health Report 2022		
Wards and communities affected:	Key Decision:	
All	None	
Report of: Jo Broadbent, Director of Public Health		
Accountable Director: Jo Broadbent, Director of Public Health		
This report is Public		

Executive Summary

This paper presents the following report: Reducing the Impact of Cardiovascular Disease in Thurrock, Annual Report of the Director of Public Health, 2022.

- 1. Recommendation(s)
- 1.1 That Members note the contents of the Annual Public Health Report 2022 and approve its publication.
- 2. Introduction and Background
- 2.1 Directors of Public Health in England have a statutory duty to write an Annual Public Health Report (APHR) to demonstrate the state of health within their communities. The Association of Directors of Public Health describes the core purpose of the Director of Public Health as independent advocate for the health of the population and system leadership for its improvement and protection. The DPH Annual Report is an important vehicle for providing advocacy and recommendations on population health to both professionals and public.
- 2.2 The APHR can focus on any topic of key relevance to improving the public's health, and in recent years, topics of focus have included Youth Violence & Vulnerability and Improving Older People's Health Through Housing. Previous reports can be found here https://www.thurrock.gov.uk/public-health/other-public-health-reports.

3. Overview

3.1 The attached APHR 2022 is a follow-up to the APHR 2016, which explored the sustainability of health and social care systems in Thurrock, with particular reference to Long Term Conditions (LTCs) amongst adult residents. The

2022 report demonstrates the progress that has been made in terms of LTC care as a result of the recommendations in that report. It also makes recommendations to the wider Thurrock health and care system to further improve LTC outcomes, looking through the lens of improving outcomes for cardiovascular disease (CVD).

- 3.2 The recommendations will be taken forward through the Better Care Together Thurrock (BCTT) working group on Population Health and Inequalities, chaired by the DPH. Actions will include:
 - Continued quality improvement in primary care services for CVD
 - Embedding a more holistic, co-produced approach to long term conditions care
 - A focus on reducing inequalities in CVD outcomes, particularly for people from a minority ethnic background, people with serious mental illness and people with learning disabilities.

4. Reasons for Recommendation

- 4.1 Directors of Public Health in England have a statutory duty to write an Annual Public Health Report to report on the state of health within their communities.
- 5. Consultation (including Overview and Scrutiny, if applicable)
- 5.1 This report is being presented to Health Overview & Scrutiny, the Health & Wellbeing Board and the Cabinet. It has also been shared for comment with Thurrock Integrated Care Alliance (TICA).
- 6. Impact on corporate policies, priorities, performance and community impact
- 6.1 This report adds further detail and granularity to the aims of the Health & Wellbeing Strategy to Level the Playing Field and reduce inequalities in Thurrock, specifically the aims of Domain 1 Staying Healthier for Longer. This includes a specific Goal to Continue to enhance identification and management of Long Term Conditions (LTCs) to improve physical and mental health
- 6.2 The report also sets out some specific actions to support the Better Care Together Thurrock adult health and care strategy, in particular Chapter 6 Improved Health & Wellbeing through Population Health Management. This sets specific Goals as follows –

The Public Health Team will co-design with PCN, NELFT and EPUT clinical leaders, a more detailed case-finding strategy setting out revised protocols for hypertension, AF and depression, targets, training requirements and required resources

We will embed lifestyle modification services, social prescribing and ASC support within the multi-morbidity care models, ensuring that they are holistic, can respond to the individual context of residents including addressing wider

determinants of health, self-care and in-depth motivational interviewing, creating a new blended coach role

7. Implications

7.1 Financial

Implications verified by: Mike Jones

Strategic Lead – Corporate Finance

Expenditure relating to the provision of public health services is contained within the ring-fence of the public health grant.

The report will influence transformation of NHS and public health services and will be used as part of the basis for the allocation of the funding and will be contained within the overall allocation. This will be addressed as part of the medium term financially planning for the public health service.

7.2 Legal

Implications verified by: Gina Clarke

Corporate Governance Lawyer & Deputy Monitoring Officer

This report fulfils the statutory obligation of the Director of Public Health to produce an Annual Public Health Report on the health of the population in the Council's area. The content and the structure of the report is a matter to be determined locally. However, the Council has a statutory duty to publish the Annual Public Health Report.

7.3 **Diversity and Equality**

Implications verified by: Roxanne Scanlon

Community Engagement and Project Monitoring Officer

The report makes a number of recommendations aimed at reducing health inequalities from LTCs, including inequalities in service access, condition diagnosis and quality of care, all of which contribute to inequalities in outcomes. Community groups identified as experiencing such inequalities include minority ethnic groups, people living in deprived areas, people living with serious mental illness or learning disability.

7.4 **Other implications** (where significant) – i.e. Staff, Health Inequalities, Sustainability, Crime and Disorder, or Impact on Looked After Children

This report aims to influence activity in the local NHS, particularly primary care and will be used to support TICA in NHS service quality improvement.

8. Appendices

Appendix 1 - Executive Summary

Appendix 2 - Reducing the Impact of Cardiovascular Disease in Thurrock, Annual Report of the Director of Public Health, 2022; Full Report

Report Author:

Dr Jo Broadbent

Director of Public Health

Annual Report of the Director of Public Health, 2022



Annual Report of the Director of Public Health, 2022

AUTHORS:

Dr Jo Broadbent, Director of Public Health

Emma Bishton, Independent Public Health Specialist

Emma Sanford, Strategic Lead Healthcare Public Health and Health Intelligence

Kelly Clarke, Public Health Support Officer

With grateful thanks for additional input from -

Dr Sara Godward, Assistant Director and Consultant in Public Health

Helen Forster, Strategic Lead Health Improvement

Jo Ferry, Strategic Lead Place, Environment & Communities Public Health

Sareena Gill, Senior Public Health Programme Manager

Monica Scrobotovici, Senior Population Health Management Programme Manager

Maria Payne, Strategic Lead Public Mental Health & Vulnerable Groups

Rita Thakaria, Partnership Director, Adults Health and Social Care

To read this document in other formats please contact PublicHealth@Thurrock.gov.uk

To read the full report and for references, please visit https://www.thurrock.gov.uk/public-health/other-public-health-reports

Annual Report of the Director of Public Health, 2022

Foreword



In my first Annual Public Health Report for Thurrock, I have chosen to look back at the impact of the report from 2016, with a view to identifying further improvements in care for long term health conditions, looking through the lens of improving outcomes for cardiovascular disease (CVD).

The COVID-19 pandemic has highlighted the impact of profound and enduring inequalities in health across the country and CVD remains the clinical condition that contributes most to inequalities in premature mortality across the community. A relentless focus on improving quality of care for and reducing inequalities in CVD should not just improve CVD outcomes but also identify broader improvements in health and care services.

Much CVD care happens in General Practice, and many recommendations from 2016 were directed at this element of care. Despite the disruptive impact of the COVID-19 pandemic on General Practice, measurable improvements in quality of care for CVD since 2016 can be identified in Thurrock. However, we have also identified inequalities in CVD outcomes that can and must be addressed, including for people from a minority ethnic background, people living with serious mental illness and people with learning disability.

Thurrock Public Health Team will continue its close partnership working with local GPs to build on the gains made since 2016 and close the inequality gaps we have identified.

Dr Jo Broadbent

Director of Public Health

Annual Report of the Director of Public Health, 2022

Executive Summary

The 2016 Annual Public Health Report for Thurrock[1] explored the sustainability of health and social care systems in Thurrock, with particular reference to Long Term Conditions (LTCs) amongst adult residents. A number of issues were highlighted, including variable access to primary care, differences in the quality of care between practices, and associated impacts on patients and consequent hospital admissions. The report made a series of recommendations to increase the effectiveness and cost-effectiveness of care in Thurrock across a range of health conditions. Much has changed since 2016, both proactively in terms of national health policy and local health systems, and reactively as a consequence of the Covid-19 pandemic. This report reviews progress since then for one of the LTC clusters outlined in the 2016 report: Cardiovascular Disease (CVD).

Why focus on Cardiovascular Disease?

Of all the disease groups, CVD causes the highest levels of premature mortality: 1 in 4 premature deaths (before age 75) in the UK are due to CVD and it is the leading contributor to health inequalities[2]. Analysis of local data shows that for mortality attributable to socio-economic inequality, CVD is also the greatest contributor in Thurrock, accounting for 35% of excess deaths[3]. Yet if risks are detected and managed in line with NICE guidance, focusing on CVD provides the greatest potential to reduce health inequalities and reduce premature mortality. As outlined by the World Health Organisation (WHO), the key behavioural risk factors for CVD are smoking, unhealthy diet/obesity, lack of physical activity, and harmful use of alcohol[4], all risks which can be ameliorated with support and appropriate policies.

What has changed since 2016?

Both national and local drivers of CVD care have developed since 2016. The NHS Long Term Plan, published in 2019, set out a range of goals for reducing the number of strokes and heart attacks and reducing the inequalities associated with CVD by 2029, with a particular focus on high blood pressure (hypertension).

Improvements in clinical pathways for CVD in Thurrock have been seen since 2016[2]. However, part-suspension of QOF during the pandemic has made it difficult to make direct comparisons with the findings of the 2016 report. (Moreover, exact comparison with the 2016 report is not appropriate due to nationally driven organisational change in primary care with the establishment of Primary Care Networks). Measurable quality improvements do include:

• Whilst it is not possible to attribute success to individual initiatives, overall analysis does show that numbers of diagnoses for hypertension across Thurrock have increased from 1,321 in 2016/17 to 2,567 in 2021/22. There is still a gap between current register numbers for cases of hypertension and the national target that 80% of expected cases be detected by 2029, but the gap is smaller in Thurrock than in other areas of MSE. When it comes to treatment of patients on the hypertension register, all four Thurrock PCNs are working beyond the national target for those aged over 80, and close to target for those below 80, and again are achieving higher rates of treatment to target than neighbours in MSE.

Annual Report of the Director of Public Health, 2022

- There have also been improvements locally in the treatment of patients with atrial fibrillation, where Thurrock is already exceeding the national target, though when it comes to detection there is still a gap (of around 260 cases) between the current recorded prevalence and national target.
- There is still a significant gap between expected and diagnosed prevalence of high cholesterol, with fewer than one third of the expected numbers having a formal diagnosis but the quality of care for those on Coronary Heart Disease (CHD) registers is high.

Key Findings and Recommendations

More detail on each of the findings, references and recommendations can be found in the full report.

	Key Findings	Recommendations
1	Most of Mid and South Essex is in the quartile in England with the most patients per GP, and the situation is worst in Thurrock, with 2,296 patients per GP (increased from 2,110 per GP in 2016), which is the third highest list size per GP in England.	Thurrock Integrated Care Alliance (TICA) should work with Mid and South Essex ICS to prioritise support for new models of working and additional workforce capacity to practices within Thurrock PCNs, to avoid increasing health inequalities associated with access and quality in primary care.
2	The COVID-19 pandemic has exposed and worsened health inequalities. It has had adverse effects on people's physical and mental health, and on demand and access to health and care services, including prevention and management of CVD.	Refresh the focus on primary prevention of CVD post-COVID-19, including: Tobacco control Reducing obesity Focusing on healthy behaviours in early years
3	 The development of Integrated Medical and Wellbeing Centres (IMWCs) is an opportunity to deliver: More personalised, proactive care, with a more collaborative and flexible approach An integrated service bringing together health, wellbeing and social care services in multidisciplinary LTCs teams. 	Promote personalised, collaborative and holistic care planning, for example the House of Care using an evidence-based model, alongside instigating long term condition specialists and multi-disciplinary working within the IMWCs. New models of working should include maximising potential for risk behaviour services to target support to patients, including those at higher risk of CVD, through joint working within the new IMWC model.
4	The evidence base shows that:Focusing on the processes and tools of transformation is not sufficient	In designing new holistic care models, TICA should specifically consider:

Annual Report of the Director of Public Health, 2022

	when seeking a shift to co-	That transformation programmes need to be
	 Goals linked to the patient's starting point will be more successful The Patient Activation Measure (PAM) can assist in segmenting and prioritising patients with multimorbidities and/or complex needs for care-coordination and support Health Coaching can support outcome improvement through motivational techniques and focusing on the individual's starting point 	 built around how to achieve cultural shifts in practice The benefits of health goals being contextualised within the patient's life and personal priorities Adopting the Patient Activation Measure (PAM) Training a range of staff in primary care, integrated teams in Health Coaching, prioritising patients identified through PAMs at the lowest levels of engagement
5	Whilst it is not possible to attribute success to individual initiatives, joint working between public health and primary care, such as Stretch QOF, have produced measurable improvements in quality of care for hypertension, CHD and atrial fibrillation since 2016.	Continue to strengthen the links between public health and primary care, using data to inform improvements. Use Stretch-QOF and other approaches to promote case-finding and a strengths-based approach to improving outcomes, taking into account multi-morbidities, to promote holistic management of LTCs.
6.1	Case studies of best practice consistently demonstrate the potential for the wider community health and care workforce to contribute to CVD prevention and diagnosis.	In seeking further improvements in care for specific CVD conditions (and other LTCs), services should consider developing Community and Allied Health Professional roles (e.g. Podiatrists, Physiotherapists, Community Social Care roles) and considering how broader roles might enhance LTC services for patients.
6.2	Given the high quality of primary care for those on CVD registers in Thurrock, the greatest improvements in population health through improving CVD outcomes are likely to be gained by a focus on reducing gaps in diagnosis.	Implement systematic and targeted case finding for atrial fibrillation, CHD and hypertension, including targeting over 65s, those who are housebound, those with higher BMIs.
6.3	Evidence suggests that the NHS Health Checks programme needs to be more targeted in order to increase uptake in those with most to benefit – which includes people living in more deprived areas and/or those from BME groups at the younger age limit.	Target NHS Health Checks for people at the younger age limit in groups known to be at higher and earlier CVD risk. This includes those in certain minority ethnic groups, smokers and people on obesity registers, as well as residents in areas of higher deprivation.

Annual Report of the Director of Public Health, 2022

6.4 Thurrock has the second highest premature mortality rate in England due to CVD in people living with SMI in 2018-20. Heart disease is the second highest cause of death amongst people with a learning disability.

Despite, this follow-up of risks identified during physical health checks is low – for example, fewer than 1/3 of those with SMI having high cholesterol were followed up in primary care in 2021/22.

Maximise uptake and associated follow-up of physical health checks for people living with SMI and who have a learning disability.

Conclusions

Assessing the impact of initiatives put in place since 2016 to improve CVD outcomes is hampered by the impact of the COVID-19 pandemic on implementation, changes in access to primary care, the primary care workforce and data-capture, but there is evidence of measurable improvement in the quality of care for CVD in Thurrock since 2016. Given the impact of the pandemic, however, on widening inequalities, the case for improved identification and management of CVD is even more pressing.

The most recent Marmot review[3] stresses the need to re-focus on prevention in order to reduce the inequalities exacerbated by COVID-19. Given the high rates of smoking and obesity in Thurrock, increased identification and improved management of cardiovascular conditions will not alone address the inequalities currently associated with CVD in the borough; prioritising wider action to increase access to healthy foods, provide support for individuals to manage their weight, increase physical activity and reduce smoking is required. In addition, opportunities to identify those at increased risk of CVD, through NHS Health Checks and other case finding programmes, need to be targeted in areas of higher deprivation and for population groups with most to gain.

There have been some positive changes in primary care staffing since the 2016 report, but these are set against local and national concerns about ongoing workforce pressures, and Thurrock remains significantly under-doctored. The first IMWC to open has been in Corringham, where innovative practice in obesity can already be found. However, in Thurrock there is greater need in Tilbury & Chadwell and in ASOP, both in terms of constraints on primary care capacity and greater levels of patient need. These areas should therefore be prioritised for additional workforce capacity and adoption of new models of care, in order to avoid widening health inequalities further.

Despite the challenges of workforce pressures and the pandemic, there have already been improvements through initiatives implemented and developed since the 2016 report, notably the use of public health data to support practices, Stretch-QOF, and generation of additional workforce capacity with new roles in primary care.

Annual Report of the Director of Public Health, 2022

Looking through the lens of CVD care, this report makes further recommendations on how holistic care activity could be directed to support different patient groups. The literature on changing models of care is clear that care for people with multiple needs requires to become more personalised, more coordinated and more collaborative if patients are to be engaged in optimising their health, and if both demand on the system and health inequalities are to be reduced. This means, for example, that Stretch QOF needs to be more holistic, focused on patient outcomes overall rather than individual disease targets. However, a shift towards more collaborative, coproduced care requires fundamental shifts in culture, investment in staff (for example training) as well as time to embed. Achieving this at the same time as seeking to reduce variation between and within PCNs and manage workforce constraints is a significant challenge. Time, training and opportunities for co-production and shared reflection on cultural change, in addition to continued collaboration between public health and primary care to understand the data driving and measuring this work, are needed to support this shift.

Long Term Conditions covered in this report

- Hypertension (High blood pressure)
- Atrial fibrillation (a heart rhythm problem, characterised by a rapid, irregular heartbeat)
- Raised cholesterol (Coronary Heart Disease; CHD)
- Familial hypercholesterolaemia
- People who have had a stroke or TIA (transient ischaemic attack, also known as a mini-stroke)
- Diabetes CVD related risk only (people with diabetes are at increased risk of CVD and a range of other complications)

Annual Report of the Director of Public Health, 2022



Annual Report of the Director of Public Health, 2022

AUTHORS:

Dr Jo Broadbent, Director of Public Health

Emma Bishton, Independent Public Health Specialist

Emma Sanford, Strategic Lead Healthcare Public Health and Health Intelligence

Kelly Clarke, Public Health Support Officer

With grateful thanks for additional input from -

Dr Sara Godward, Assistant Director and Consultant in Public Health

Helen Forster, Strategic Lead Health Improvement

Jo Ferry, Strategic Lead Place, Environment & Communities Public Health

Sareena Gill, Senior Public Health Programme Manager

Monica Scrobotovici, Senior Population Health Management Programme Manager

Maria Payne, Strategic Lead Public Mental Health & Vulnerable Groups

Rita Thakaria, Partnership Director, Adults Health and Social Care

To read this document in other formats please contact PublicHealth@Thurrock.gov.uk

Annual Report of the Director of Public Health, 2022

Foreword



In my first Annual Public Health Report for Thurrock, I have chosen to look back at the impact of the report from 2016, with a view to identifying further improvements in care for long term health conditions, looking through the lens of improving outcomes for cardiovascular disease (CVD).

The COVID-19 pandemic has highlighted the impact of profound and enduring inequalities in health across the country and CVD remains the clinical condition that contributes most to inequalities in premature mortality across the community. A relentless focus on improving quality of care for and reducing inequalities in CVD should not just improve CVD outcomes but also identify broader improvements in health and care services.

Much CVD care happens in General Practice, and many recommendations from 2016 were directed at this element of care. Despite the disruptive impact of the COVID-19 pandemic on General Practice, measurable improvements in quality of care for CVD since 2016 can be identified in Thurrock. However, we have also identified inequalities in CVD outcomes that can and must be addressed, including for people from a minority ethnic background, people living with serious mental illness and people with learning disability.

Thurrock Public Health Team will continue its close partnership working with local GPs to build on the gains made since 2016 and close the inequality gaps we have identified.

Dr Jo Broadbent

Director of Public Health

Annual Report of the Director of Public Health, 2022

1. Introduction	10
2. Why Focus on Cardiovascular Disease?	11
3. Context	14
3.1 National Policy Changes	14
3.2 Changes to Health & Care Services in Thurrock	16
3.3 The COVID-19 Pandemic	16
4. The 2016 Report – a summary of issues relating to CVD	18
4.1 Primary Care Workforce	18
4.2. Prevalence and Management of CVD in Thurrock in 2016	19
4.3 Recommendations of the 2016 Report Relating to CVD	19
5. Thurrock in 2022	20
5.1 Health Inequalities in Thurrock, 2022	20
5.2 Prevalence and Management of CVD Risks in Thurrock in 2022	21
5.3 Prevalence of CVD Conditions	22
5.4 Measures of quality in the diagnosis and treatment of CVD conditions	24
5.5 Inequalities and CVD	28
5.6 Health Behaviours and Health Inequalities	29
5.7 NHS Health Checks	30
5.8 Serious Mental Illness and Learning Disability Health Checks	31
5.9 Support with Healthy Behaviours	32
5.10 Primary Care Capacity	34
6. From 2016 to 2022: Progress against the recommendations in the 2016 report	38
6.1 Integrated Medical Centres	38
6.2 Initiatives for increasing detection and management implemented after the 2016 Repo	ort39
6.3 Summary of progress against 2016 Recommendations	41
7 Summary Literature Review	44
8. Conclusions	50
9. Recommendations	52
10. References	55
Appendix 1: Literature Review	58

Annual Report of the Director of Public Health, 2022

Executive Summary

The 2016 Annual Public Health Report for Thurrock[1] explored the sustainability of health and social care systems in Thurrock, with particular reference to Long Term Conditions (LTCs) amongst adult residents. A number of issues were highlighted, including variable access to primary care, differences in the quality of care between practices, and associated impacts on patients and consequent hospital admissions. The report made a series of recommendations to increase the effectiveness and cost-effectiveness of care in Thurrock across a range of health conditions. Much has changed since 2016, both proactively in terms of national health policy and local health systems, and reactively as a consequence of the Covid-19 pandemic. This report reviews progress since then for one of the LTC clusters outlined in the 2016 report: Cardiovascular Disease (CVD).

Why focus on Cardiovascular Disease?

Of all the disease groups, CVD causes the highest levels of premature mortality: 1 in 4 premature deaths (before age 75) in the UK are due to CVD and it is the leading contributor to health inequalities[2]. Analysis of local data shows that for mortality attributable to socio-economic inequality, CVD is also the greatest contributor in Thurrock, accounting for 35% of excess deaths[3]. Yet if risks are detected and managed in line with NICE guidance, focusing on CVD provides the greatest potential to reduce health inequalities and reduce premature mortality. As outlined by the World Health Organisation (WHO), the key behavioural risk factors for CVD are smoking, unhealthy diet/obesity, lack of physical activity, and harmful use of alcohol[4], all risks which can be ameliorated with support and appropriate policies.

What has changed since 2016?

Both national and local drivers of CVD care have developed since 2016. The NHS Long Term Plan, published in 2019, set out a range of goals for reducing the number of strokes and heart attacks and reducing the inequalities associated with CVD by 2029, with a particular focus on high blood pressure (hypertension).

Improvements in clinical pathways for CVD in Thurrock have been seen since 2016[2]. However, part-suspension of QOF during the pandemic has made it difficult to make direct comparisons with the findings of the 2016 report. (Moreover, exact comparison with the 2016 report is not appropriate due to nationally driven organisational change in primary care with the establishment of Primary Care Networks). Measurable quality improvements do include:

- Whilst it is not possible to attribute success to individual initiatives, overall analysis does show that numbers of diagnoses for hypertension across Thurrock have increased from 1,321 in 2016/17 to 2,567 in 2021/22. There is still a gap between current register numbers for cases of hypertension and the national target that 80% of expected cases be detected by 2029, but the gap is smaller in Thurrock than in other areas of MSE. When it comes to treatment of patients on the hypertension register, all four Thurrock PCNs are working beyond the national target for those aged over 80, and close to target for those below 80, and again are achieving higher rates of treatment to target than neighbours in MSE.
- There have also been improvements locally in the treatment of patients with atrial fibrillation, where Thurrock is already exceeding the national target, though when it comes to detection there is still a gap (of around 260 cases) between the current recorded prevalence and national target.
- There is still a significant gap between expected and diagnosed prevalence of high cholesterol, with fewer than one third of the expected numbers having a formal diagnosis but the quality of care for those on Coronary Heart Disease (CHD) registers is high.

Annual Report of the Director of Public Health, 2022

Key Findings and Recommendations

More detail on each of the findings, references and recommendations can be found in the full report.

	V Findings	December of detterns
4	Key Findings	Recommendations (Tipe)
1	Most of Mid and South Essex is in the quartile in England with the most patients per GP, and the situation is worst in Thurrock, with 2,296 patients per GP (increased from 2,110 per GP in 2016), which is the third highest list size per GP in England.	Thurrock Integrated Care Alliance (TICA) should work with Mid and South Essex ICS to prioritise support for new models of working and additional workforce capacity to practices within Thurrock PCNs, to avoid increasing health inequalities associated with access and quality in primary care.
2	The COVID-19 pandemic has exposed and worsened health inequalities. It has had adverse effects on people's physical and mental health, and on demand and access to health and care services, including prevention and management of CVD.	Refresh the whole-system focus on primary prevention of CVD post-COVID-19, including: Tobacco control Reducing obesity Focusing on healthy behaviours in early years
3	 The development of Integrated Medical and Wellbeing Centres (IMWCs) is an opportunity to deliver: More personalised, proactive care, with a more collaborative and flexible approach An integrated service bringing together health, wellbeing and social care services in multidisciplinary LTCs teams. 	Promote personalised, collaborative and holistic care planning, for example the House of Care using an evidence-based model, alongside instigating long term condition specialists and multi-disciplinary working within the IMWCs. New models of working should include maximising potential for risk behaviour services to target support to patients, including those at higher risk of CVD, through joint working within the new IMWC model.
4	 The evidence base shows that: Focusing on the processes and tools of transformation is not sufficient when seeking a shift to coproduction Goals linked to the patient's starting point will be more successful The Patient Activation Measure (PAM) can assist in segmenting and prioritising patients with multimorbidities and/or complex needs for care-coordination and support Health Coaching can support outcome improvement through 	 In designing new holistic care models, TICA should specifically consider: That transformation programmes need to be built around how to achieve cultural shifts in practice The benefits of health goals being contextualised within the patient's life and personal priorities Adopting the Patient Activation Measure (PAM) to determine patients' engagement in managing their conditions, in order to benefit both individual patients and health professionals supporting them

Annual Report of the Director of Public Health, 2022

	motivational techniques and focusing on the individual's starting point	 Training a range of staff in primary care, integrated teams and preventative services in Health Coaching, prioritising patients identified through PAMs at the lowest levels of engagement
5	Whilst it is not possible to attribute success to individual initiatives, joint working between public health and primary care, such as Stretch QOF, have produced measurable improvements in quality of care for hypertension, CHD and atrial fibrillation since 2016.	Continue to strengthen the links between public health and primary care, using data to inform improvements. Use Stretch-QOF and other approaches to promote case-finding and a strengths-based approach to improving outcomes, taking into account multi-morbidities, to promote holistic management of LTCs.
6.1	Case studies of best practice consistently demonstrate the potential for the wider community health and care workforce to contribute to CVD prevention and diagnosis.	In seeking further improvements in care for specific CVD conditions (and other LTCs), services should consider developing Community and Allied Health Professional roles (e.g. Podiatrists, Physiotherapists, Community Social Care roles) and considering how broader roles might enhance LTC services for patients.
6.2	Given the high quality of primary care for those on CVD registers in Thurrock, the greatest improvements in population health through improving CVD outcomes are likely to be gained by a focus on reducing gaps in diagnosis.	Implement systematic and targeted case finding for atrial fibrillation, CHD and hypertension, including targeting over 65s, those who are housebound, those with higher BMIs.
6.3	Evidence suggests that the NHS Health Checks programme needs to be more targeted in order to increase uptake in those with most to benefit – which includes people living in more deprived areas and/or those from BME groups at the younger age limit.	Target NHS Health Checks for people at the younger age limit in groups known to be at higher and earlier CVD risk. This includes those in certain minority ethnic groups, smokers and people on obesity registers, as well as residents in areas of higher deprivation.
6.4	Thurrock has the second highest premature mortality rate in England due to CVD in people living with SMI in 2018-20. Heart disease is the second highest cause of death amongst people with a learning disability.	Maximise uptake and associated follow-up of physical health checks for people living with SMI and who have a learning disability.
	Despite, this follow-up of risks identified during physical health checks is low – for example, fewer than 1/3 of those with SMI having high cholesterol were followed up in primary care in 2021/22.	

Annual Report of the Director of Public Health, 2022

Conclusions

Assessing the impact of initiatives put in place since 2016 to improve CVD outcomes is hampered by the impact of the COVID-19 pandemic on implementation, changes in access to primary care, the primary care workforce and data-capture, but there is evidence of measurable improvement in the quality of care for CVD in Thurrock since 2016. Given the impact of the pandemic, however, on widening inequalities, the case for improved identification and management of CVD is even more pressing.

The most recent Marmot review[3] stresses the need to re-focus on prevention in order to reduce the inequalities exacerbated by COVID-19. Given the high rates of smoking and obesity in Thurrock, increased identification and improved management of cardiovascular conditions will not alone address the inequalities currently associated with CVD in the borough; prioritising wider action to increase access to healthy foods, provide support for individuals to manage their weight, increase physical activity and reduce smoking is required. In addition, opportunities to identify those at increased risk of CVD, through NHS Health Checks and other case finding programmes, need to be targeted in areas of higher deprivation and for population groups with most to gain.

There have been some positive changes in primary care staffing since the 2016 report, but these are set against local and national concerns about ongoing workforce pressures, and Thurrock remains significantly under-doctored. The first IMWC to open has been in Corringham, where innovative practice in obesity can already be found. However, in Thurrock there is greater need in Tilbury & Chadwell and in ASOP, both in terms of constraints on primary care capacity and greater levels of patient need. These areas should therefore be prioritised for additional workforce capacity and adoption of new models of care, in order to avoid widening health inequalities further.

Despite the challenges of workforce pressures and the pandemic, there have already been improvements through initiatives implemented and developed since the 2016 report, notably the use of public health data to support practices, Stretch-QOF, and generation of additional workforce capacity with new roles in primary care.

Looking through the lens of CVD care, this report makes further recommendations on how holistic care activity could be directed to support different patient groups. The literature on changing models of care is clear that care for people with multiple needs requires to become more personalised, more coordinated and more collaborative if patients are to be engaged in optimising their health, and if both demand on the system and health inequalities are to be reduced. This means, for example, that Stretch QOF needs to be more holistic, focused on patient outcomes overall rather than individual disease targets. However, a shift towards more collaborative, co-produced care requires fundamental shifts in culture, investment in staff (for example training) as well as time to embed. Achieving this at the same time as seeking to reduce variation between and within PCNs and manage workforce constraints is a significant challenge. Time, training and opportunities for co-production and shared reflection on cultural change, in addition to continued collaboration between public health and primary care to understand the data driving and measuring this work, are needed to support this shift.

Annual Report of the Director of Public Health, 2022

Long Term Conditions covered in this report

- Hypertension (High blood pressure)
- Atrial fibrillation (a heart rhythm problem, characterised by a rapid, irregular heartbeat)
- Raised cholesterol (Coronary Heart Disease; CHD)
- Familial hypercholesterolaemia
- People who have had a stroke or TIA (transient ischaemic attack, also known as a mini-stroke)
- Diabetes CVD related risk only (people with diabetes are at increased risk of CVD and a range of other complications)

Annual Report of the Director of Public Health, 2022

1. Introduction

The 2016 Annual Public Health Report for Thurrock[1] explored the sustainability of health and social care systems in Thurrock, with particular reference to Long Term Conditions (LTCs) amongst adult residents. The report, which was extensive, highlighted a number of issues including variable access to primary care across the Borough, differences in the quality of care between practices (affecting both the detection and management of LTCs), and associated impacts on patients, their health status and consequent hospital admissions. The report made a series of recommendations to increase the effectiveness and cost-effectiveness of care in Thurrock. These included:

- A new model for Primary Care to address under-doctoring (lower than average ratio of GPs to residents), especially in the Tilbury and Chadwell area
- Mechanisms to case-find and diagnose patients
- Recommendations to reduce avoidable demand on secondary (hospital and community specialist) care
- Support to improve the management of LTCs in primary care

Much has changed since 2016, both proactively in terms of national policy and local health developments, and reactively as a consequence of the COVID-19 pandemic. The 2016 report examined the identification and management of a wide range of LTCs and disease groups. This report, the 2022 Annual Public Health Report for Thurrock, considers progress in improving LTC care through the recommendations of that report by reviewing one of the LTC clusters outlined in the 2016 report: Cardiovascular Diseases (CVD). Of all the disease groups, CVD causes the highest levels of premature mortality and health inequalities, and detecting and treating CVD, in accordance with NICE guidance, has the greatest potential to reduce health inequalities and reduce premature mortality.

One in four premature deaths (death before the age of 75) in the UK are due to cardiovascular disease, and it is the leading clinical contributor to health inequalities. However, if risks are correctly

What is Cardiovascular Disease?

Cardiovascular disease (CVD) is a set of conditions that affect the heart or blood vessels. They include, most commonly:

- Coronary heart disease
- Heart attack
- Heart failure
- Stroke

People with certain Long Term Conditions (LTCs), including atrial fibrillation, high blood pressure, and raised cholesterol, are at higher risk of ill-health or death from CVD, but this is reduced if these conditions are identified and treated. The risk of developing these conditions increases with age, for people with a family history of heart disease, people with Diabetes, and for people from south Asian, Black African or African Caribbean backgrounds. However, healthy behaviours and effective treatment reduce the risk of acquiring these long-term conditions.

Reducing health risk behaviours not smoking, maintaining a healthy weight and diet, being physically active, and moderate alcohol consumption – reduces the risk of developing these conditions in the first place.

identified and managed, CVD is also the most preventable cause of premature mortality. As set out by the World Health Organisation (WHO), the key behavioural risk factors for CVD are smoking, unhealthy

Annual Report of the Director of Public Health, 2022

diet/obesity, lack of physical activity, and harmful use of alcohol, all risks which can be ameliorated with support and appropriate policies. The 2017 Global Burden of Disease study[4] found that whilst there have been reductions in smoking rates over the last 30 years, England is in the worst performing group of the 22 countries studied for levels of physical activity, Body Mass Index (BMI – an indicator of healthy weight) and diet.

After outlining the population of interest, this report first provides an overview of national and local contextual changes since 2016: those originating from national policy, and those arising due to the pandemic. It then briefly outlines the findings of the 2016 report relating to primary care workforce, and to prevalence and admissions due to CVD. Next it considers the impact of the 2016 report through summarising current data on CVD along with data on health inequalities in Thurrock, and initiatives on CVD put in place after the 2016 report. A literature review (presented here in summary but full text available) then sets out additional areas for potential improvement in the detection and management of CVD LTCs. The report concludes with a range of recommendations for building on the 2016 report and further improving CVD prevention and management locally.

Why focus on CVD risks?

One in every 20 people with untreated high blood pressure will have a stroke in the next three years

One in every two people with untreated Atrial fibrillation will have a stroke in the next three years.

BUT

For every 1% increase in patients identified and registered as at risk, 65 strokes could be prevented over 3 years.

2. Why Focus on Cardiovascular Disease?

With a rate of 74.5 per 100,000 residents, Thurrock has a higher rate of premature (ie under age 75) mortality from cardiovascular diseases than the East of England (62.9/100,000) and England (70.4/100,000) (PHE, 2017-19 data). In 2020, CVD accounted for 18.5% of deaths in Thurrock in 2020 and 13.8% of deaths in those aged under 75. CVD is also the most significant contributor to mortality attributable to socio-economic inequality in Thurrock, accounting for 35% of excess deaths[5].

However, much CVD is preventable, and as outlined below there are significant opportunities to save lives, improve quality of life for patients, and reduce health inequalities associated with poor CVD outcomes. The national ambition, set out in the NHS Long Term Plan in 2019 and further detailed by Public Health England[6], is to prevent 150,000 CVD events (in England) over the 10 years to 2029, through increased detection of risk factors and a higher quality approach to the management of CVD conditions. Locally, if the health of adult Thurrock residents were typical of that in the national population, this would translate to preventing 370 CVD events by 2029 (equivalent to 1.1% of non-elective CVD admissions per year). However, as rates of mortality and morbidity in Thurrock from CVD are already higher than nationally, this should be very much a minimum target.

Addressing CVD requires a multi-layered approach that can be best conceptualised as a pyramid (see Figure 1). At the base are universal actions also termed 'primary prevention' (e.g. local and national policies such as easy access to affordable fruit and vegetables), then actions that promote and sustain healthy behaviours (such as support to stop smoking). Further up the pyramid is increased activity to identify risk factors and early diagnosis of CVD LTCs, some of which needs to be targeted to groups or areas where prevalence is

Annual Report of the Director of Public Health, 2022

higher than average, and finally the smallest number of people require effective clinical management of LTCs and secondary prevention to prevent adverse outcomes. When opportunities for primary prevention are maximised, fewer people need complex and costly clinical intervention, as shown in the 2022 report from the Thurrock Integrated Care Alliance: Better Care Together Thurrock: The Case for Further Change[7]. That strategy (BCTT Strategy) includes analysis of the extent of avoidable admissions and associated costs from increased CVD prevention, and sets out in more detail the plan to transform and integrate adult health, care and third sector services across the district. This APHR report complements that BCTT report by focusing on the actions taken since 2016 to reduce the burden associated with CVD in Thurrock and the changes in healthcare since then, and the potential for further action, with the aim of reducing the health inequalities associated with CVD in Thurrock.

Secondary
Prevention: Clinical
management of
diagnosed conditions

Secondary Prevention:
Support for health
behaviour change in people
with diagnosed LTCs

Primary Prevention: Initiatives

Programmes to detect people at risk of CVD & diagnose LTCs: e.g. NHS Health Checks, Community blood pressure checks

Primary Prevention: Interventions

Interventions to support healthy behaviours by individuals e.g. smoking cessation, weight management

Primary Prevention: Environment:

Policies and actions that affect everyone & support healthy behaviours (e.g. access to fresh & affordable food, reducing salt & sugar in prepared foods, enabling active travel through the built ienvironment)

Figure 1: Actions required to reduce the impact of cardiovascular disease

Healthy behaviours are key to both preventing and reducing the risk of cardiovascular conditions (primary prevention), and to limiting the impact of diagnosed CVD conditions (part of secondary prevention). Moreover, risk factors for CVD, and prevalence of CVD conditions, are higher amongst people living in the most deprived areas where residents have poorer access to health care — a situation known as the Inverse Care Law. The 2016 report found evidence of this in Thurrock, with fewer available healthcare appointments per head than in the least deprived parts of the district. However, since then the former Thurrock CCG (whose functions have since July 2022 been subsumed by the Mid & South Essex Integrated

Annual Report of the Director of Public Health, 2022

Care System: MSE ICS) has taken action to address this by increasing the number of clinicians available in primary care (See section 5.6 for further information).

Figure 2 provides a schematic overview of the categories of patients who may benefit from a more systematic approach to CVD identification management. Patients most at risk of poor health outcomes, but with most to gain, are those with undiagnosed conditions (shown in in red), and those whose conditions are not adequately managed (shown in orange). Our analysis of hospital data in the 2016 APHR – refreshed for this report, is that these patients experience avoidable hospital admissions, along with those patients in the buff circle, whose condition/s are recorded in primary care but whose condition/s are poorly controlled (for example whose blood pressure is not at or below the NICE-recommended minimum levels), and those in the amber circle whose conditions are not only poorly managed but not recorded in primary care records. This focus on improved detection and treatment of risk factors aligns with the goal in the NHS Long Term Plan to prevent 150,000 CVD events nationally by 2029[8].

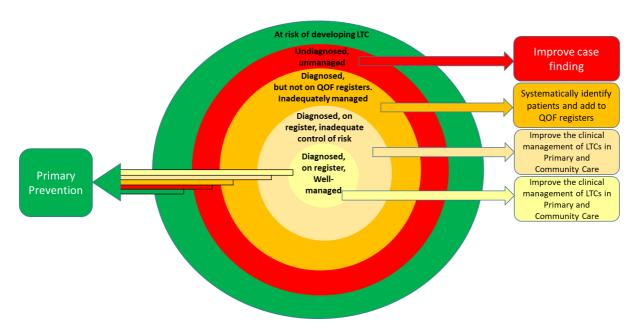


Figure 2: Segmentation of patient groups relating to CVD

Improving outcomes for patients with known or hitherto un-identified CVD risks not only benefits individuals, it also reduces pressures in both primary and secondary care. The majority of adults in Thurrock, as elsewhere, make very limited use of health services.

Analysis for the BCTT[7] has identified that in Thurrock, greater use of health care is associated with age and increased morbidities. In Thurrock, just 1% of the population, typically aged over 65 and with high levels of frailty and/or LTCs, account for 8.8% of the spend on A&E attendances and 26% of the spend on hospital admissions. Moreover, circulatory diseases (including CVD and diabetes) account for the highest proportion of hospital costs compared with other types of disease such as cancers: £5.23M in 2019-20. (This situation is not unique to Thurrock: evidence on healthcare utilisation in England suggests more than a quarter of the population accounts for more than half of all primary and secondary healthcare use[9].) As the 2016 APHR

Annual Report of the Director of Public Health, 2022

outlined, many of these admissions could be avoided with better identification and management of cardiovascular conditions, as well as through increased identification of those at risk, benefitting both residents and the local health system.

3. Context

3.1 National Policy Changes

Since 2016 there have been significant developments in national healthcare policy, with the publication of the NHS Long Term Plan [2] in January 2019. This acknowledges the challenges facing the health care system in relation to access, the workforce, increasing demand, joined-up care, quality of care and health inequalities, and outlines how these challenges may be addressed locally and nationally. Organisationally it has led to the creation of Integrated Care Systems, which bring together not just healthcare organisations (including hospital Trusts) but Local Authorities and the Voluntary & Community sector at sub-regional level. A system priority for the NHS Long Term Plan is digital transformation, though it should be noted that the pandemic has led to rapid developments in this area, arguably faster than would perhaps have been achieved otherwise.

The NHS Long Term Plan focuses on a number of clinical priorities, two of which are Cardiovascular Disease and Stroke, with the overall goal of preventing 150,000 strokes, heart attacks and dementia cases and reducing the inequalities associated with CVD by 2029. To achieve this, national objectives include:

Cardiovascular Plan

- 1. Improving the effectiveness of approaches such as the NHS Health Check
- 2. Supporting people with heart failure and heart valve disease to access increased testing including in primary care
- 3. Working with partner organisations to increase the number of people who know their AF, high blood pressure and high cholesterol (ABC) status
- 4. Increasing access to cardiac rehabilitation
- 5. Improving community first response and defibrillator access
- 6. Expanding access to testing for familial hypercholesterolaemia to increase identification from 7% to 25%

Stroke Plan

 Prevention through increased identification and support for ABC Increased access and quality of rehabilitation services (including working with partners such as the Stroke Association)

Building on these objectives, the National CVD Prevention System Leadership Forum[6] has determined a set of specific ambitions to reach the NHS LTP goal:

• Detection of atrial fibrillation to increase from 79% to 85% of those expected to have the condition; Management (those at high risk of stroke to be anticoagulated) to rise from 84% to 90%.

Annual Report of the Director of Public Health, 2022

Does this report align with other strategies and plans for Thurrock?

Thurrock's Health & Wellbeing Strategy (2022-26) has recently been refreshed. With the vision "Levelling the Playing Field" it endorses a whole systems approach for addressing intergenerational health inequalities and variation in service access and outcomes. A statutory document (which must therefore be taken into account by Mid & South Essex ICS when planning health services locally), it covers 6 domains encompassing health outcomes and wider determinants of health. Priorities include creating the four Integrated Medical Centres (priority 3B), improvements in the identification and holistic management of LTCs (priority 1C) and primary prevention of chronic diseases through reducing smoking, obesity, lack of physical activity and substance misuse (priority 1A).

The Better Care Together Thurrock: Case for Further Change strategy sets out in more detail the plan to transform and integrate adult health, care and third sector services across the district. This strategy endorses the Human Learning Systems (HLS) approach, which recognises the dynamic nature of complex systems like healthcare. It describes how HLS principles, which include co-design and co-production, continuous learning and refinement, supported by quantitative and qualitative data, will be adopted and used to ensure that care is built around outcomes for individuals, not inputs.

Thurrock's Brighter Futures Strategy concerns the wellbeing of children & young people in the district.

- Detection of hypertension cases to increase from 57% to 80% of those expected to have the condition; management (treated to target as per NICE) from 56% to 80%.
 - Detection of raised cholesterol to increase from 49% to 75% of those expected to have the

management of high cholesterol from 35% to 45% (focused first on increasing initiation of statins to people with a ≥20% risk of developing CVD within 10 years).

condition;

What is your ABC?

Knowing three things:

- If you have atrial fibrillation
- Your Blood pressure
- Your Cholesterol level

The local implications of these targets are explored in section 5.4 below.

In order to meet its stated aims, the NHS Long-Term Plan signalled further development and diversity in the primary care workforce, with an expansion of roles in primary care. These include Paramedics, Pharmacists (of particular relevance to people with LTCs to support adherence to medication) and Physician Associates (who provide diagnostics under the supervision of a GP, with the aim of freeing up clinical capacity and reducing GP workload). Other roles are more holistic, such as Social Prescribers, and aim to address specific wellbeing and social needs which impact health. Alongside these workforce developments, the Primary Care section of the NHS LTP aims to bring together mental and physical health, focusing on 'person' and 'place', with outpatient clinics brought to the community, and more community teams providing support in the home. This is to be achieved in part through the creation of Primary Care Networks (PCNs). These are informal organisations (i.e. not legal entities) that encourage collaboration between GP Practices, Dentists, Pharmacists and other healthcare providers including mental health.

Annual Report of the Director of Public Health, 2022

3.2 Changes to Health & Care Services in Thurrock

Organisationally, Thurrock CCG is now one of four Alliances within Mid & South Essex Integrated Care System (formerly Mid & South Essex HCP), which, alongside Thurrock Health & Wellbeing Board and Thurrock Integrated Care Partnership, make strategic decisions about funding and commissioning of healthcare services.

Locally, GP practices have grouped into four PCNs:

- ASOP: 6 practices with c. 40,000 patients from Aveley, South Ockendon & Purfleet)
- Stanford-le-Hope & Corringham (SLH): 6 practices with c. 33,000 patients
- Tilbury and Chadwell: 5 practices with c.37,000 patients
- Grays: 10 practices with c.73,000 patients

Practices within PCNs are expected to collaborate to make best use of staffing and practice across the PCN and to work together to share good practice and address quality concerns. In 2021, Mid & South Essex HCP published a new Primary Care Strategy which commits to supporting both the leadership and management within PCNs and the increased collaboration and integration between community services and primary care that the locality focus brought by the introduction of PCNs in the NHS Long Term Plan makes possible. An example is the Integrated Mental Health Team set up in ASOP in 2020, in which mental health specialist staff (employed by EPUT) work alongside primary care staff. This team provides support to people who need more specialist care than can be provided in primary care, but who do not meet the threshold for secondary care services; the team also supports people with severe mental illness to manage their physical health.

Even before the national and MSE strategies were introduced, Thurrock had already made progress in some of these areas. As outlined in chapter 2 of Thurrock CCG's Adult Place Based Strategy[10], Physician Associates and Paramedics were recruited in 2017 to address pressures and quality concerns in Tilbury & Chadwell PCN, and Thurrock CCG took responsibility for primary care planning locally. Thurrock Council had already brought in Local Area Coordinators, providing social support to individuals and communities – for example helping with entitlement to benefits, dealing with debt and money problems, and connecting people to volunteering schemes. The next steps are to build on this progress across all four PCNs locally.

3.3 The COVID-19 Pandemic

This report is concerned with CVD specifically, rather than the impact of the pandemic on the health of Thurrock residents overall. However, it is clear that some common general themes arising from the pandemic will have further exacerbated the gap between health demand and supply, including for the prevention and management of CVD, as follows:

• There have been changes to the way healthcare is provided, and to how patients access support, with growth in 'virtual' appointments; difficulties or perceived difficulties accessing healthcare during lockdowns; and increased waiting lists for secondary care which may in turn impact on

Annual Report of the Director of Public Health, 2022

demand for primary care. As an example, May 2020 saw the lowest number of primary care appointments provided (53,242) and within this, the lowest proportion of face-to-face appointments (52.5%) and home visits (< 10). It is important to note that whilst the increase in virtual appointments may be positive for many patients, many others are digitally excluded, which risks exacerbating health inequalities associated with age and deprivation. As of autumn 2021, 100% of Thurrock practices responding to the Practice Access Survey were open core hours. However only 42% were providing same day appointments face-to-face against a target of 100%. A fifth of clinicians were still working from home, limiting the availability of face-to-face appointments.

- There have been adverse effects on people's physical and mental health. These include worsening of health due to reduced (or perceived reductions in) access to health care, fear of contracting COVID-19 reducing help-seeking, capacity constraints leading to longer waits for treatment and elective surgery, and Long COVID¹. The pandemic is also likely to have had an adverse impact on the number of people with long term conditions managed to clinical targets, further widening the health inequalities associated with CVD. Children are also affected, with NCMP data showing increased rates of obesity amongst children in reception class and year 6.
- In order to ensure that the COVID-19 vaccination programme could be rolled out as fast as possible, Government released General Practice from many of the requirements associated with QOF (primary care Quality Outcomes Framework²), firstly to manage capacity during the first part of the pandemic, then to release capacity for the COVID-19 vaccination programme. In practice, this has meant delays to the usual schedule of reviews for people with CVD conditions on the QOF disease registers. In addition, practices were twice directed to suspend locally commissioned services not related to COVID-19, affecting delivery of services such as NHS Health Checks.
- Finally, but significantly, the pressure of meeting the increased demand for healthcare at the same time as having to adapt practice or service delivery on an ongoing basis, has had an impact on the health and wellbeing of healthcare staff.

Most importantly, COVID-19 has exposed and worsened health inequalities. People living in more deprived areas, people with learning disabilities (LD) and people from Black, Asian and other minority ethnic groups have experienced higher mortality from COVID-19. This is related to a variety of factors such as housing conditions, but also in part to the severity and mortality of COVID-19 being increased amongst individuals

² QOF (Quality Outcomes Framework) is a primary care incentive scheme set up in the mid 2000s to improve the quality of care. QOF targets focus attention on detection of patients with particular risks (e.g. smoking) and improved management of a wide range of long term conditions including those covered in this report.

¹ Long COVID is described by the NHS as experiencing symptoms 12 or longer after having COVID-19. See https://www.nhs.uk/conditions/coronavirus-covid-19/long-term-effects-of-coronavirus-long-covid/

Annual Report of the Director of Public Health, 2022

with diagnosed CVD or risk factors. Research[11] has identified, for example, that amongst people admitted with COVID-19 before November 2020, hypertension was associated with 2.6x higher risk of severe COVID-19 and 2.5x higher odds of mortality, odds were highest for people with coronary heart disease (CHD; 3.6x higher mortality). Severe COVID-19 was associated with smoking and mortality with obesity (odds 1.8x higher and 2.2x higher respectively). (The research also identifies the incidence of acute cardiovascular events and cardiac complications that follow admission with COVID-19.)

The pandemic has also worsened and exposed structural inequalities associated with low income, insecure or low-paid employment, with associated increases in food and fuel poverty. Other factors which contribute to health inequity have also worsened including increased caring responsibilities and domestic abuse[12]. Some COVID-19 impacts are already evident – such as the increase in complexity of illness for patients who did not, or could not, access health care during lockdowns. Other impacts may be yet to emerge, particularly those relating to changing health behaviours, changed economic or family circumstances, and to Long COVID.

RECOMMENDATION: Refresh the focus on primary prevention of CVD post-COVID-19

4. The 2016 Report – a summary of issues relating to CVD

In the 2016 Annual Public Health Report for Thurrock, the authors set out a vision and plans for a sustainable adult and social care system in the Borough. The report outlined a number of challenges within health and care system, considering staffing issues, financial pressures on secondary care, increases in demand for emergency care and the impact of all these on the health of Thurrock residents with long term conditions (including but not restricted to CVD). The report presented a number of ways in which health and care could be improved for Thurrock residents whilst making financial efficiencies. These included a specific focus on the detection and management of long-term conditions including CVD.

4.1 Primary Care Workforce

One of the areas explored in the 2016 report was access to appointments in primary care. In common with many parts of the country, Thurrock experiences 'under-doctoring'- a lower ratio of clinicians to residents than average. Across Thurrock and the UK as a whole, there are variations in the ratio of patients to clinicians, a situation which is often exacerbated in the most deprived areas (an example of the inverse care law in action)[13]. It is important to note that this is not a reflection on individual practices, but a result of the way in which primary care has traditionally been funded, as well as a consequence of staffing pressures resulting from the age profile of GPs and Thurrock's proximity to London. In 2016, Thurrock was the 4th most 'under-doctored' CCG in England, with 2110 patients to every full-time equivalent GP compared with the England average (mean) of 1321, with the practice under most pressure having a ratio over five times that of England. In addition, all but five Thurrock practices in 2016 had a lower ratio of nurses than the England average. As the 2016 report makes clear, the ratio of doctors to patients is not the only factor affecting the availability of appointments. Nonetheless, as the 2016 Thurrock report outlines, difficulty accessing appointments in primary care is associated with increased hospital admission for CHD and Heart Failure, and under-capacity in primary care has impacts not just on patient care but also increases otherwise avoidable

Annual Report of the Director of Public Health, 2022

clinical exacerbations resulting in pressure elsewhere in the health system. As an example, it was estimated in the 2016 report that every 1% increase in availability of GP appointments would lead to a reduction of 109 emergency admissions for heart failure.

4.2. Prevalence and Management of CVD in Thurrock in 2016

Public Health England (PHE) used a range of data to predict the prevalence rates of long-term conditions at General Practice, and now PCN, level. These could then be compared with the diagnosed rates reported through the QOF framework.

Analysis of QOF data in 2016 (comparing individual practice data from 2014-15 with 2016 PHE estimates) found significant gaps between the reported numbers of patients on disease registers for hypertension, stroke/TIA and CHD and the numbers that would be expected using PHE prevalence estimates (these take into account demographical variations between practices and PCNs). For example, in 2016 hypertension registers were on average 68% complete versus expected prevalence, with significant variation between practices. Table 1, from the 2016 Report[14], shows the recorded and expected prevalence for certain conditions (the original table included COPD), and the estimated number of patients yet to be diagnosed.

Long Term Condition	Recorded Prevalence (i.e. people already diagnosed)	Estimated Prevalence	Additional Number of Undiagnosed Patients based on the estimated prevalence
Stroke (2016)	1.51%	3.70%	3,540
Hypertension (2016)	14.08%	20.95%	10,983
CHD (2016)	2.78%	7.58%	7,521
Diabetes (2016)	6.3% (17+)	7.9% (16+)	2,109

Table 1: Estimated gap between expected and recorded prevalence of CVD conditions (adapted from the 2016 APHR)

Analysis of QOF data for the 2016 report also suggested concerns around the management and quality of care for many patients diagnosed with CVD conditions. There were significant gaps recorded for the number of patients treated to NICE-recommended clinical thresholds. For example, the number of patients diagnosed with atrial fibrillation with a CHA2DS2-VASc score >1 but not prescribed (or exception-reported) an anti-coagulant was 247. This is significant because 50% of these patients were estimated to be at risk of having a stroke within 3 years.

4.3 Recommendations of the 2016 Report Relating to CVD

The 2016 APHR calculated the number of hospital admissions and A&E attendances that might be avoidable, if Thurrock patients were diagnosed and treated to target, and the potential cost-savings associated with the reduction in admissions, leading to the following recommendations:

- Further investigation of the GP practices with the highest rates of admission for 'ambulatory care sensitive' conditions (angina, congestive heart failure and diabetes), with the implementation of a practice scorecard and facilitating the sharing of best practice.
- Redesign and procurement of a healthy lifestyle service with a focus on those patients with LTCs
- Support for a whole system approach to reduce obesity prevalence

Annual Report of the Director of Public Health, 2022

- Implementation of a hypertension case-finding and Clinical Management Improvement Programme
- Treat more heart failure patients with effective medication, with support from the Public Health team via further analyses and the creation of bespoke SystmOne reports.
- Support more patients with effective blood pressure control (e.g. as above)
- Significantly increase primary/community care capacity in Thurrock including better skills mix of staff with GP surgeries
- Expediate building the four Integrated Healthy Living Centres (now Integrated Medical & Wellbeing Centres) in Purfleet, Tilbury & Chadwell, Grays and SLH

5. Thurrock in 2022

5.1 Health Inequalities in Thurrock, 2022

There is variation in health outcomes across Thurrock and between Thurrock and neighbouring areas, driven by broad and complex factors. Health inequalities between populations manifest as differences in life expectancy. In 2020, life expectancy was significantly lower in Thurrock than average across England for both men (78.3 years vs 79.4 years) and women (82.6 years vs 83.1 years), and the lowest in MSE ICS (see Figure 3)

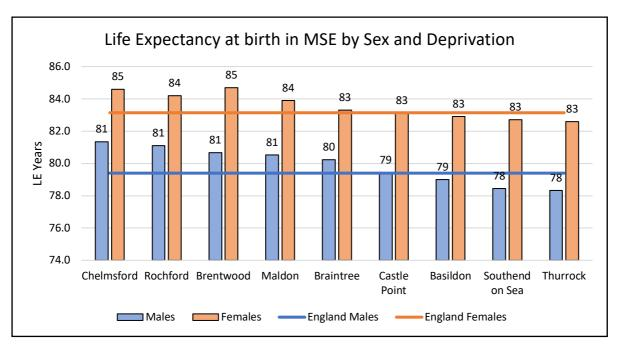


Figure 3 – Life expectancy at birth in MSE ICS at district level (ONS, 2020; Fingertips)

Healthy Life Expectancy (HLE) is how long an individual can expect to live in good health. Variation in HLE is a measure of the health inequity that exists within and between populations. HLE in Thurrock is 63 years for males and 61 years for females, but this hides considerable variation within the local community. Individuals in the least deprived parts of Thurrock can expect to live between 6.4 to 8.7 years longer than those in the most deprived areas. In terms of HLE, people in the most affluent areas of Thurrock experience 8 years more

Annual Report of the Director of Public Health, 2022

healthy life than those in the most deprived, with women in the most deprived areas experiencing 22 years in poor health.

In terms of socio-economic inequality, Thurrock has a larger proportion of its population clustered around the England average deprivation level than is typical for the country as a whole: around 11% of the Thurrock population live in the 20% least deprived areas nationally, and around 11% live in the 20% most deprived[15]. Overall, local data show that the local authority district of Thurrock has the 3rd worst mortality rate attributable to socioeconomic inequality in Mid & South Essex, with circulatory conditions being the greatest clinical driver[15]. Detailed information about the impact of socio-economic inequality on health in Thurrock can be found in the Thurrock Health & Wellbeing Strategy 2022-26[16].

Figure 4 shows the populations covered by the four PCNs in Thurrock, and their relative deprivation, clearly showing the difference in area-level deprivation for Tilbury & Chadwell and ASOP patients, and those in SLH and Grays.

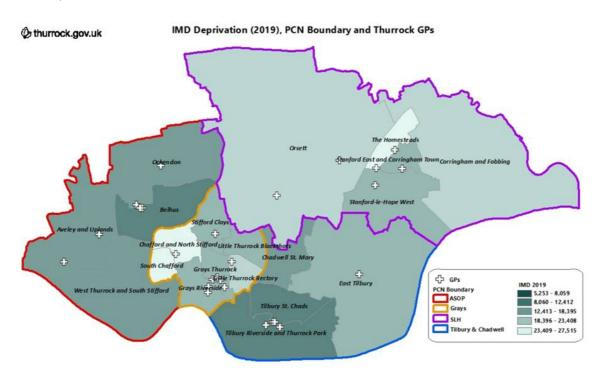


Figure 4: Map of Thurrock District, showing PCN boundaries and IMD 2019 scores. A higher IMD score indicates a higher level of deprivation.

5.2 Prevalence and Management of CVD Risks in Thurrock in 2022

As noted above, QOF reporting found under-diagnosis of CVD and variation in care quality across Thurrock practices in 2016; addressing this variation in quality between practices was a key reason for implementing the initiatives outlined above. The key question, therefore, is what difference this focus and activity has made to the detection and management of CVD conditions in Thurrock. For methodological reasons (including the fact that the earlier report analysed data by practice, but data are now presented by PCN, and

Annual Report of the Director of Public Health, 2022

the impact of COVID-19 on QOF data collection) direct comparisons are not made with the data in the 2016 report. Available data are used to assess trends, and to explore the situation now for three key areas of focus in the national CVD plan: hypertension, atrial fibrillation and familial hypercholesteremia.

5.3 Prevalence of CVD Conditions

Figure 5 below shows recorded prevalence of diagnosed CVD conditions across the four PCNs for the last period with full QOF data (2019/20 as reporting was paused for some indicators during the COVID-19 pandemic). Given the higher levels of socio-economic deprivation in the areas covered by the ASOP practices compared to Grays or SLH, true prevalence of CVD LTCs would be expected to be higher. As the comparison in Table 2 shows, the gap between estimated and recorded cases is highest in ASOP, representing a higher proportion of residents undiagnosed and untreated.

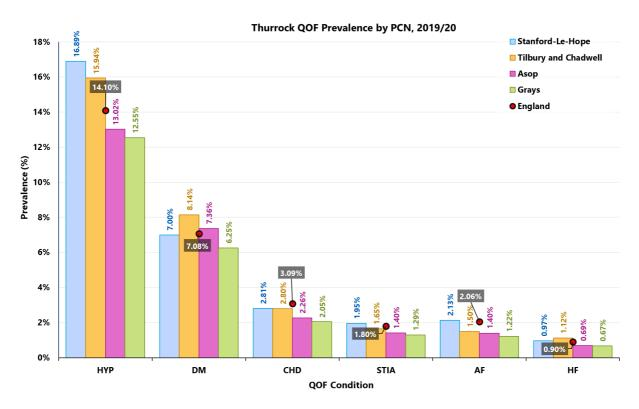


Figure 5: Prevalence of CVD long term conditions by PCN (2019/20 data, the latest available)

PCN	PHE Estimated Prevalence	Recorded PCN Prevalence 19/20
ASOP	20.20%	13.02%

Annual Report of the Director of Public Health, 2022

Grays	18.95%	12.55%
SLH	22.32%	16.89%
Tilbury and Chadwell	21.80%	15.95%

Table 2: Estimated Hypertension prevalence by Thurrock PCN (Source PHE)

In all four PCNs, hypertension is the CVD condition with highest recorded prevalence locally. It is also the most common risk condition for CVD mortality and morbidity in England, the most common morbidity across all LTCs amongst patients on primary care disease registers[9], and significantly associated with health inequalities. However, many residents have more than one CVD condition (with or without other LTCs). Figure 6 provides an illustration of the overlap between CVD conditions.

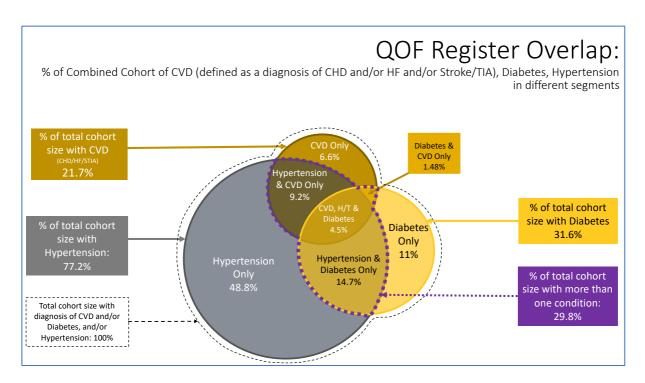


Figure 6: Overlap of recorded CVD conditions for patients on primary care registers

The more conditions a person lives with, the more frequent appointments and interactions they have with health professionals. However, initiatives implemented to improve prevention and management of CVD can lead to improvements for other disease groups (and especially for individuals with multiple LTCs) and inform actions to be taken across health and wellbeing services. In Thurrock, the highest rate of multi-morbidities is found in Tilbury & Chadwell PCN, consistent with higher socio-economic deprivation levels, with 45% of

Annual Report of the Director of Public Health, 2022

patients on a register having more than one LTC. Using the number of LTCs to signify complexity of health care need, table 3 shows the relative complexity of need in each PCN.

PCN	% of LTC individuals with more than 1	% of LTC individuals with more than 2
Grays PCN	40%	14%
Tilbury and Chadwell PCN	45%	17%
ASOP PCN	39%	14%
Stanford-Le-Hope PCN	42%	15%
Total	41%	15%

Table 3: Patients with multiple Long Term Conditions in Thurrock PCNs

5.4 Measures of quality in the diagnosis and treatment of CVD conditions

PHE calculations show that the expected number of patients on primary care registers by April 2020 increased due to the increase in population. As in 2016, there are gaps between reported and expected prevalence for CVD conditions, as shown in Figure 7.

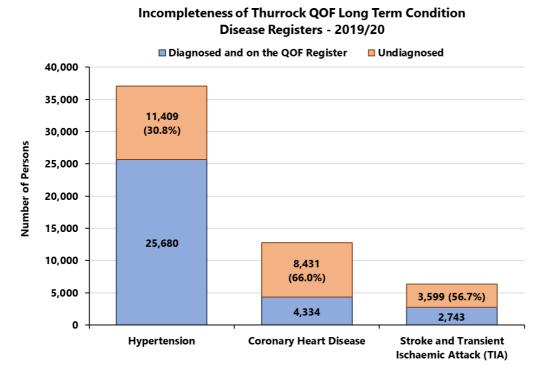


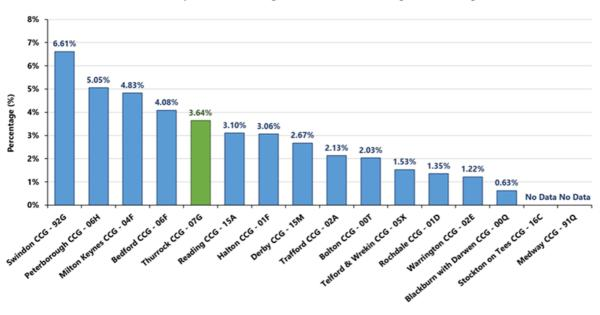
Figure 7: Difference between actual and expected numbers of patients recorded on primary care CVD registers

Further analysis, using 2019/20 data on hospital admissions data and QOF registers has suggested that some patients admitted to hospital due to a LTC or with stroke/TIA were not subsequently added to the relevant register in their practice. This is important because the purpose of primary care registers is to ensure

Annual Report of the Director of Public Health, 2022

patients with known CVD risks receive the correct treatment, and the analysis suggests an opportunity to improve clinical management for these patients.

Once patients are listed on QOF registers, practices are required each year to treat a set percentage of them to NICE-identified clinical treatment targets in order to attract payment. As with case-finding, there are gaps between the number of people recorded on QOF registers, and the number or percentage of those who are treated to target. Comparison with Thurrock's CIPFA neighbours (areas with similar demographics to Thurrock) does suggest that there are individual indicators where all the CIPFA neighbours struggle to reach target, for example two concerning blood pressure measurement (HYP007 and STIA010), others where most (including Thurrock) succeed, and a limited number where there may be some potential to close the treat to target gap, as for instance with the atrial fibrillation target shown in Figure 8.



AF006 - Thurrock compared to CIPFA Neighbours, Patients on the Register, Not being Treated, 2019/20

Figure 8: Comparison of Thurrock with similar authorities for the percentage of patients with atrial fibrillation not assessed using the CHA_2DS_2 -VASc score

In general, quality of care for those on CVD primary care registers, as measured by QOF, is high and compares favourably to England averages and CIPFA neighbours (see below). This suggests that further improvements in population health are likely to be gained by a focus on reducing the gaps in diagnosis in particular.

Hypertension

Since 2016/17, diagnosis of hypertension has (with the exception of 2020/21, which was likely affected by COVID-19 restrictions) increased annually from 1,321 in 2016/17 to 2,567 in 2021/22. Attribution to individual elements of interventions to increase hypertension case-finding is unclear, but the combined result of measures implemented overall are positive. This is, however, balanced by individuals who leave the register, due either to the higher rates of CVD mortality in Thurrock or to resident mobility out of the area. Adjusting for population increase, this has resulted in a relatively constant estimated register completeness

Annual Report of the Director of Public Health, 2022

of between 67.6% and 70.0% in the period 2016/17 to 2020/21. Within Thurrock there is some variation present, with the highest underdiagnosis rate in ASOP, and the lowest in SLH.

Without these initiatives, it is likely that the percentage register completeness would have fallen. Population Health Management data shows that in 2019/20, the estimated completeness of hypertension registers was higher in Thurrock than in the other areas of MSE[15], suggesting that Stretch QOF and detection efforts applied in Thurrock have had an impact on clinical practice, despite the constraints of the pandemic.

There is a national target to reduce the current gap to 20% by 2029. This would require a further increase in case finding of around 650 individuals per year (over and above the 2,567 currently identified annually).

Data from 2020/21 reveals inequalities in blood pressure testing in primary care by age in particular (younger age bands being much less likely to be checked), with some inequality also persisting by sex and ethnicity, but not by deprivation [12]. Analyses also show an inequality in under-diagnosing in certain ethnic groups.

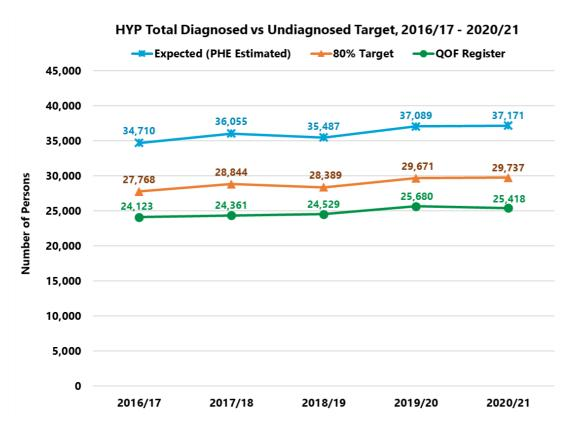


Figure 9: Increases in diagnosed cases of Hypertension between 2016-17 and 2021-2022

For treatment to hypertension targets (a measure of quality of clinical care), all four Thurrock PCNs are working beyond the national target for those aged over 80 (HYP007), and close to target for those under 80 (HYP003), as shown in Figure 10 below[2]. All PCNs are performing better on treatment to target than average for England for both age groups. Similarly, QOF treatment to target indicators were also higher in

Annual Report of the Director of Public Health, 2022

2020/21 in Thurrock than other areas of MSE, again suggesting that the combined initiatives in Thurrock have had a positive impact on clinical care.

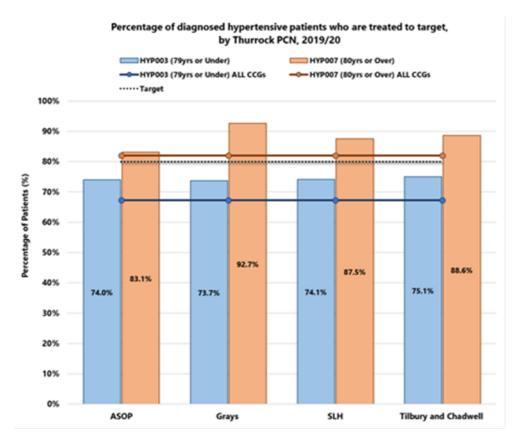


Figure 10 Thurrock patients on the hypertension register being treated to target

Coronary Heart Disease and Hypercholesterolaemia

Total blood cholesterol is an important predictor of CVD events, particularly coronary heart disease. QOF registers for CHD include patients prescribed statins for atherosclerosis, and the national ambition is that 45% of adults aged 40-74 identified as having a significant risk of CHD are treated with statins. In Thurrock in 2016, 36.7% of the estimated prevalence of CHD was diagnosed. Unlike for hypertension, data from 2021/22 suggests that diagnosed prevalence has decreased to 30.7% with an estimated 9,615 residents having undiagnosed CHD. Whilst some of this decrease in detection rate is associated with increase in population, it is likely that factors related to COVID-19 (including access to primary care and the suspension of some QOF measures) will have had an adverse effect in this area.

For those who are on the CHD register, measures of therapeutic treatment and blood pressure management (QOF CHD005, 008, 009; 2019/20) show that Thurrock performs better than average for England and compares favourably to CIPFA neighbours, being the best performer in the group for blood pressure management in CHD[2].

Around 100 more Thurrock patients with familial hypercholesterolaemia have been identified since the 2016 report. The national target (25% of predicted prevalence range to be detected by 2024), applied to Thurrock is for 225 patients (at the upper end of the predicted range) with the condition to be identified. This target

Annual Report of the Director of Public Health, 2022

has already been exceeded. It is important to note that around 50% of men and 30% women with this condition will develop heart disease before the age of 55 so early detection through NHS Health Checks and practice screening could have significant impact on both morbidity and premature mortality.

Atrial fibrillation

One of the concerns in the 2016 report regarding the detection and treatment of atrial fibrillation was the number of patients known assessed as at risk (using CHA2DS2-VASc) but not being treated with anti-coagulants (AF006). The number in 2016 was 247 patients, assessment using 2019/20 data finds that this has reduced, with 182 patients yet to be treated [2](out of 2,230, allowing for the number locally exempted due to personalised care adjustments). Thurrock is thus already exceeding the national target of 90% in this area and has made improvements in treatment since the 2016 report.

The other national plan target relating to atrial fibrillation is detecting 85% of predicted prevalence. Analysis of local data from 2019-20 suggests that 77% have been identified (are recorded on registers) so far, and around 260 cases are yet to be detected to reach the 85% target.

5.5 Inequalities and CVD

Nationally, premature mortality for all causes (deaths under 75 years) correlates with increasing deprivation, a pattern also found in premature mortality from CVD specifically. CVD is also one of the 5 key clinical pathways in the NHS Core20Plus5 approach to health inequalities³. Analysis of local data shows that Thurrock has the highest level of premature mortality in MSE ICS, with CVD being the largest underlying clinical cause. For mortality attributable to socio-economic inequality, CVD is the greatest contributor in Thurrock, accounting for 35% of excess deaths [12].

Whilst this report primarily concerns CVD, it is important to note the high health inequalities and lower life expectancy due to CVD associated with serious mental illness (SMI) such as schizophrenia or bipolar disorder, and the often complex interactions for those with multiple physical and mental morbidities[9]. For people with SMI, increased prevalence of smoking, diabetes and obesity contribute to increased risk of CVD and a three-fold excess death rate from CVD in those aged under 75 compared with the general population[17]. In Thurrock, this appears to be particularly acute, with the borough having the second highest premature mortality rate in England due to CVD in people living with SMI in 2018-20[18].

In addition, whilst rates of smoking and drinking are lower for people with learning disabilities than for the general population, other risks – notably poor diet, high rates of obesity, and low levels of physical activity – are higher [19] and heart disease is the second highest cause of death amongst people with a learning disability.

³See https://www.england.nhs.uk/about/equality/equality-hub/national-healthcare-inequalities-improvement-programme/core20plus5/

Annual Report of the Director of Public Health, 2022

Inequalities exist not just in CVD rates and outcomes between different community groups, but also in CVD diagnosis and quality of care. Primary care data extracted by the Public Health team in 2022 shows that for all CVD conditions, the diagnosis rate in Thurrock for all non-White ethnic groups is lower than for White groups, despite the higher prevalence of CVD among certain minority ethnic groups, particularly South Asian and Black Caribbean communities, compared to the general population[20].

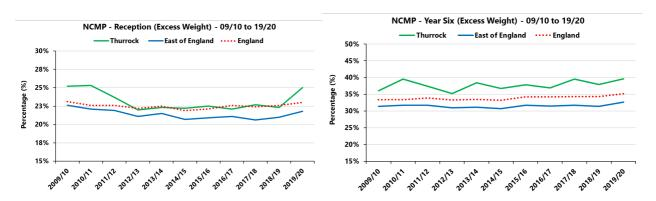
5.6 Health Behaviours and Health Inequalities

The behavioural risk factors for CVD are more prevalent in areas of higher deprivation and amongst certain population groups. People living in the most deprived areas of England are known to be 30% more likely to have high blood pressure, and four times more likely to die prematurely from CVD than those in the least deprived areas (pre-COVID).[6] The Global Burden of Disease study identifies that in 2019, tobacco use, high blood pressure and a variety of dietary risks are the greatest cross cutting health risk factors in Thurrock[21]. These are the factors that will have the greatest impact on population health and health inequalities as well as health and social care demand in future. Smoking and obesity are key modifiable risk factors for CVD that are strongly correlated with deprivation. This is borne out locally; estimates from PHE suggest smoking rates are highest in Tilbury & Chadwell PCN (22.0%) and lowest in Grays (16.6%), and at 17.5%, overall smoking prevalence in Thurrock in 2020 is significantly higher than both the England (13.7%) and Essex (13.2%)



averages. In 2022, primary care records indicated that 18.2% of adults in Thurrock were smokers. Rates of adult obesity are also higher, at 69.4% for Thurrock compared with 62.3% for the East of England. QOF data show variations between PCNs for obesity; again this shows the rate as lowest in Grays (9.5%). The highest rate is reported in SLH (11.8%), though this may be an anomaly due to higher quality of QOF reporting; rates in Tilbury & Chadwell and ASOP are both over 10%.

Rates of childhood obesity have also increased. The National Childhood Measurement Programme (NCMP) measures children's weight in reception and year 6. Due to the pandemic, data for 2020-21 is not yet available, but as shown in figure 11, rates of childhood obesity in Thurrock have been consistently higher for Year 6 children than either national or East of England for several years and show a sharp increase for reception children.



Annual Report of the Director of Public Health, 2022

Figure 11: Childhood Obesity in Thurrock (NCMP data)

5.7 NHS Health Checks

Local Authorities are required to commission or provide NHS Health Checks as part of the national programme, which is the only mandated population-level provision for primary prevention, promotion of healthy behaviours, and identification of CVD risks. In Thurrock, NHS Health Checks are provided partly in general practice and partly by the Thurrock Healthy Lifestyles Service (THLS). (Checks are offered every five years to people aged between 40-74 who are not already on CVD registers but may have other LTCs such as asthma). Where CVD risk is found to be high, residents are given lifestyle advice, and referred to their GP for follow-up and clinical management as required (for example prescribing for hypertension or high cholesterol, or referral to the NHS pre-diabetes programme).

Local data, see figure 12 below, shows that of 22,132 health check invites sent in the five years 2016/17-2020/21, 14,016 health checks were conducted (based on 2022 GP registers).

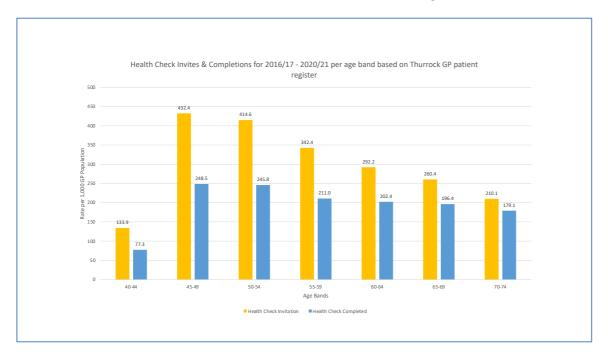


Figure 12 Invitations and Uptake of NHS Health Checks by eligible age band, Thurrock 2016-2021 $\,$

Completed checks are higher amongst the older age groups, suggesting higher levels of engagement amongst older eligible residents. However, increasing engagement with younger age groups would enable more people to be supported to make changes at an earlier age, with potentially more impact on CVD in the long term.

Nationally, evidence (see summary literature review in section 9 below) suggests that the NHS Health Checks programme needs to be more targeted in order to increase uptake in those with most to benefit – which includes people living in more deprived areas and/or those from BME groups at the younger age limit – in order to contribute to a reduction in health inequalities. Currently, follow-up for those people identified as

Annual Report of the Director of Public Health, 2022

having higher CVD risk (for example requiring statins or blood pressure management) is dependent on individuals making contact themselves with their GP practice – a potential barrier.

RECOMMENDATION: Target NHS Health Checks for people at the younger age limit, in groups known to be at higher and earlier CVD risk. This includes those in certain minority ethnic groups, smokers and people on obesity registers, as well as residents in areas of higher deprivation.

5.8 Serious Mental Illness and Learning Disability Health Checks

Patients with a diagnosis of SMI or who have an LD should receive an annual health check covering various aspects of their physical health. Both of these checks differ to the NHS Health Check in that they are completed by different professionals (the PCN Mental Health Practitioners complete the SMI Health Checks and the LD nurses complete the LD Health Checks), and performance/uptake statistics are reported separately. Improving outcomes for people with SMI and LD is a shared responsibility; the checks are commissioned to ensure that the specific needs of these patient groups are identified and can be followed up in primary care and by other appropriate services.

In the case of the SMI Health Checks, there are a number of mandatory components (six), which must all be completed within the 12 month period in order to count as a complete check; along with a number of other components that, whilst they are not mandatory, they are recommended. Performance for the SMI Health Checks has traditionally been viewed as successful in that overall uptake of the check has increased, now 56%, close to the national target of 60% uptake; but less focus has been given to the follow up elements – i.e. the onward referrals/care that is given when a need is identified. This is particularly important for SMI patients, who already suffer from poorer cardiovascular health and subsequently have high rates of premature mortality due to cardiovascular health problems. Analysis of local data from 2021/22 has indicated that, for example, whilst the majority of SMI patients had their BMI recorded and a discussion logged about their weight, a low proportion of them had a record of onward support or advice (only 345/787 or 44% in 2018-20), and this is corroborated by low numbers of referrals received by weight management services following on from these checks. Similarly, out of 1,242 SMI patients eligible for blood lipid (cholesterol) interventions, only 383 had a follow up offer recorded (31%). This therefore could mean that preventative opportunities for early intervention are being missed in this higher risk group. Even within the SMI cohort, there are certain groups who are even less likely to have had the full checks completed, nor the onward interventions undertaken. The MSE ICS Population Health Management (PHM) team identified these to be younger adults (30-39 year olds), and those with an ethnicity record of Asian, Mixed or Unknown.

LD Health Checks also cover a number of questions about cardiovascular health, but the follow up activities/interventions are not routinely reported in the same way. So although it is reported that Thurrock performs well with LD Health Checks compared to other areas, it is unknown how successful they are in prevention of onset of further cardiovascular complications. A pan-Essex thematic review was undertaken of the LD deaths in 2021-22, and there were a number of recommendations posed relating to changing

Annual Report of the Director of Public Health, 2022

processes, improving partnership working, staff training and data validation, all of which should contribute towards improved physical health outcomes in the future. In particular the recommendations include:

- Annual Health Checks should be face to face and should cover all items specified so as to be a
 comprehensive check of physical and mental health, (not just height, weight and blood pressure)
 including a medication review and a review of any known conditions.
- Annual Health Checks must result in a Health Action Plan which is shared with the adult and anyone supporting them.

A Southend, Essex and Thurrock (SET)-wide LD forum, comprising of representatives from Local Authorities, NHS commissioners, providers and clinicians, is developing a programme of work aligned to delivering on these recommendations. Close working between this SET-level forum and Thurrock colleagues should ensure that prevention initiatives are prioritised and that there is no duplication. The forum colleagues have recently reviewed the paperwork around the LD Health Check for example to ensure the same easy read information is given out to all patients.

RECOMMENDATION: Maximise uptake and associated follow-up of physical health checks for people living with SMI and people who have a learning disability. A targeted approach to SMI physical health checks across younger age groups and lower uptake ethnic groups should be a priority.

5.9 Support with Healthy Behaviours

Many residents, both those known to have CVD conditions and therefore requiring support with secondary prevention, or those at greater CVD risk due to lifestyle factors (primary prevention), could benefit from support to manage healthy behaviours. Locally, THLS provides access to Weight Management programmes and support to stop smoking for residents of Thurrock. The 2016 APHR report included a recommendation that the service (at that point known as Vitality) be redesigned and procured with greater focus on lifestyle support for those with established LTCs. Changes were made to service management during 2017-18, including establishing a single point of access, but delivery remains largely as before. Redesign is still required in order to increase focus on delivery to those experiencing the greatest health inequalities - whether related to areas of deprivation or protected characteristics such as people with severe mental illness. Work is however underway to engage and train a wider group of staff such as social prescribers in delivering brief advice to support smoking cessation, but there could be opportunities to target and expand the provision of advice to people with LTCs through providing training to the new primary care roles within the four PCNs. Currently, services are as follows:

 The Stop Smoking service provides access to CBT with and without Nicotine Replacement Therapy or Vaping; it continues to operate as a telephone-based service since the pandemic in response to client demand. Clients can self-refer or be referred by a member of the primary care team including Social Prescribers, Local Area Coordinators and other Council Officers. Thurrock Public Health Team

Annual Report of the Director of Public Health, 2022

completed a Whole System Tobacco Control JSNA in 2021[22]. This recommended enhanced targeting of smoking cessation support to address inequalities. To address this during 2022-23 one practitioner is providing smoking cessation training and support to staff in GP practices in the 8 most deprived wards (funded through funds provided to help authorities manage and reduce the impact of COVID). MSE ICS Health Inequalities funding will also enable a further practitioner to offer support via employers, targeting those in routine and manual occupations, who have higher rates of smoking nationally.

- Limited support to lose weight for people above certain BMI thresholds is available, on referral from primary care, either via Slimming World or the Exercise on Referral programme with local leisure providers Impulse Leisure. The NHS in south Essex has also commissioned tier 3 obesity services. The review of the Whole System Obesity programme gives an opportunity to enhance alignment along the obesity pathway. Support for families with overweight and obese children continues to be offered in 2022/23 through BeeZee Bodies.
- There is some access to support through the Exercise on Referral programme with Impulse Leisure for residents with diagnosed LTCs needing targeted support to increase their level of physical activity, although this is only available in part of the district and on referral from a clinician. Capacity for enhanced access to free physical activity classes was expanded and diversified (for example including Zumba and Bootcamp) during 2021-22 using central government funding, however this funding stream has not been extended.
- There are a range of community and grass-roots physical activity offers and schemes in Thurrock, funded through a variety of routes. Active Thurrock ⁴ is a community activity network with representatives from Active Essex, Thurrock Council and local organisations within the statutory, voluntary and private sectors. Its recent *Find Your Active* campaign has provided universal encouragement and information about physical activity as we emerge from the COVID-19 pandemic.
- A number of pilots are underway to address obesity locally. These include the Corringham IMWC obesity pilot to deliver a holistic and personalised response to residents at high risk of obesity (see box below) and Active Minds, a pilot between Active Essex and Thurrock & Brentwood MIND to provide service users with free exercise opportunities to increase their confidence and better their physical and mental health. These pilots will be critically evaluated to determine the appropriateness and feasibility of future expansion.
- An integrated drug and alcohol misuse treatment service for adults is provided by Inclusion Visions
 Thurrock (IVT), an NHS service which is part of the Midlands Partnership NHS Foundation Trust. The
 service provides a single point of contact and a range of interventions focussed on the recovery of
 adults from illicit and other harmful drug and alcohol misuse for residents registered with a Thurrock

_

⁴ https://www.activeesseximpact.org/thurrock

Annual Report of the Director of Public Health, 2022

GP. Access to the service is via referral, self-referral and engagement with outreach initiatives undertaken by IVT. A young person's substance misuse treatment service is provided by Change Grow Live (CGL) Wize up.

Thurrock Public Health Team are leading on refreshing local health risk behaviour support programmes in order to reach their full potential to improve local health outcomes. This will include:

- Public Health will provide strong strategic leadership to engage with stakeholders across the system
 to reinvigorate the Making Every Contact Count (MECC) programme, incorporating a number of
 healthy behaviours, including smoking, alcohol, healthy weight and physical activity.
- The forthcoming Whole System Tobacco Control Strategy, based on the Tobacco Control JSNA, will consider both whole population and targeted approaches to reduce inequalities to meet the national smoking rate ambition of 5% by 2030. We already know that minority ethnic communities have been under-represented in the Stop Smoking service over the last 5 years, with 'White British' residents representing 85-92% of service users despite representing 80.9% of the Thurrock population. Targeted groups will include routine and manual workers, people living with mental health problems, and people from minority ethnic groups under-represented in the current service profile.
- Public Health are currently undertaking a refresh of the Thurrock Whole Systems Obesity Strategy,
 as the previous one is now out of date. The new strategy will have a key focus on reducing obesity
 related health inequalities, for example through expanding the Healthy Start scheme. Targeted
 consultation will be undertaken with groups at highest risk to ensure future delivery meets their
 needs. A review of the commissioning of local weight management and physical activity services will
 also be undertaken.
- Alongside the commissioning of weight management services, we will implement a 'Health in All Policies' approach to ensure that Whole Systems Obesity is everybody's business. There are also plans to implement a Thurrock pilot similar to the London Superzones programme. We will do this through the Planning for Healthier Places JSNA that is currently in development, which will form a key part of evidence for the Local Plan and influence relevant planning, development, and regeneration decisions.

5.10 Primary Care Capacity

5.10.1 Appointment Availability

Ease of access to primary care is key to patient engagement and thus to effective management of LTCs. The pandemic led to rapid changes in access to, and availability of primary care. Overall, although there has been an increase in primary care capacity since the 2016 report, there are still significant concerns about the number of GPs in Thurrock- for example, the recent engagement exercise on Thurrock's Health and Wellbeing Strategy 2022-26 identified concerns about access to primary care as a key theme from the engagement[23]. This was also a recurring theme in recent conversations recorded by Thurrock CVS'

Annual Report of the Director of Public Health, 2022

Community Builders and aligns with national analysis which shows increasing workforce pressures for GPs, especially in areas of deprivation, with 1.4 fewer GPs per 10,000 patients in the most deprived areas than in the least deprived areas and associated risk of widening health inequalities[24]. Whilst the total number of appointments available in Thurrock has increased, with the number of appointments provided April-November 2021 exceeding that in the equivalent period in 2019-20 (pre-pandemic) by 6,791 (1.1%), this is a lower increase than for the other CCGs in Mid & South Essex (source: NHS Digital). Basildon & Brentwood CCG, by comparison, has seen an increase in appointments of 10.5% over the same periods.

Over the last two years there have been changes in the type of appointments offered and the staff providing them. A continued legacy of the pandemic is an ongoing lower proportion of face-to-face and home visits than pre-pandemic, with the proportion of face-to-face appointments provided in Thurrock between April-November 2021 being 26.3% lower than for the same period in 2019. As changes in staff roles and workforce constraints have coincided over the pandemic any perceived impact from changes in appointment type should be viewed with caution. It is known that the change in appointment types has, for instance, led to frustrations for patients having to access general practice via old telephone systems. However it is important to note that for some patients, increased flexibility in appointment types may be positive, enabling people to attend a telephone appointment during the working day; research from The Health Foundation in 2018[25] found that 30% of people with four or more LTCs (out of a list of 36 conditions) were of working age. Shifts in the type of staff providing primary care appointments in Thurrock appear to reflect the expansion of roles within the PCNs. Figure 13 provides an illustration, showing an increase in the number and proportion of appointments offered by nursing and 'other' staff compared with GPs.

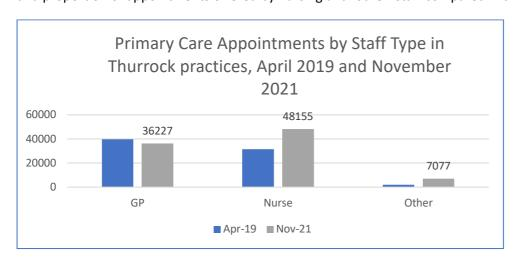


Figure 13: Change in primary care appointments by staff type

Data on types of appointment and type of professionals involved is not available at PCN level, but additional CCG provision in Tilbury & Chadwell since 2016 has improved capacity in that PCN. It is important to note that despite the improvements in Tilbury & Chadwell and the expected increase in additional roles due to the NHS LTP, Thurrock remains significantly 'under-doctored'. Analysis by the Nuffield Trust in April 2022[26] shows that most of Mid and South Essex is in the worst quartile for the number of patients per GP, but that the situation is worst in Thurrock, with 2296 patients per GP (increased from 2110 per GP in 2016), which is the third highest list size per GP in England.

Annual Report of the Director of Public Health, 2022

Early analyses by the PHM team suggest that primary care resources are not currently distributed equitably in relation to need, across Thurrock and beyond. Work is being undertaken to look at the impacts of this inequity and to estimate how we would "close the gap" to bring all areas in line with SLH – the PCN which currently has the most generous provision compared to population characteristics.

5.10.2 Skill mix in primary care

The Kings Fund, in their report on Innovative Models of General Practice[27] (which preceded the publication of the NHS Long Term Plan), stress that new roles in primary care should *supplement*, not *substitute*, traditional clinical roles. The 2016 APHR highlighted particular pressures in primary care in the practices that now form Tilbury & Chadwell PCN, which led to additional capacity being commissioned by the CCG. Analysis of the primary care workforce in Thurrock in November 2021 suggests a modest expansion in the number of full-time-equivalent pharmacists employed across the four PCNs (from 4.9 FTE in 2016 to 6.8 in November 2021), but a very limited increase in Allied Health Professionals or paramedics (0.5 and 1.0 respectively across all four PCNs). The largest increase in staffing since 2016 has been in the new role of Physician Associate, the largest number of whom work within Grays PCN. Overall, as shown in Figure 14 below, despite an increase in GPs and substantial reduction in locum doctors, the number of GPs across the four PCNs is lower (by 3.3 FTE) than in 2016.

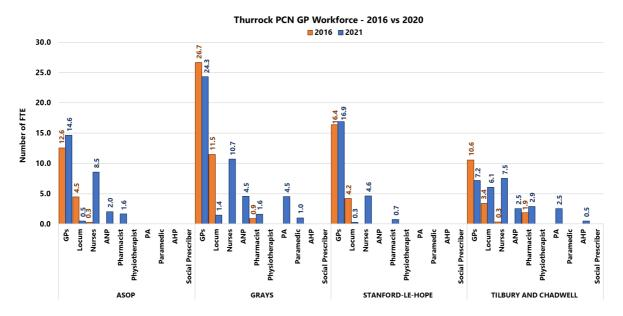


Figure 14: Primary Care workforce in Thurrock by PCN, 2016 to 2021

The published literature (see section 8 below) suggests opportunities for a broader health and care workforce in providing more personalised care in order to address both outcomes and health inequalities associated with CVD. This suggests there is still significant opportunity to increase staffing in the roles

RECOMMENDATION: Thurrock Integrated Care Alliance (TICA) should work with Mid & South Essex ICS to prioritise support for new models of working and additional workforce capacity to practices within Thurrock to avoid increasing health inequalities associated with access and quality in primary care.

Annual Report of the Director of Public Health, 2022

outlined in the NHS LTP, in particular Allied Health Professions (AHPs) and Social Prescribers, within all four PCNs, providing that recruitment challenges for AHPs (an outer-London effect) can be overcome. However, whilst the new roles funded through the NHS Long Term Plan provide permanent additional appointment capacity, they are funded on a population basis, not taking account of issues of equity of access or health inequalities, and thus risk perpetuating the inverse care law in Thurrock.

5.10.3 Patient views on primary care in Thurrock

The GP Patient Survey provides an annual snapshot of patients' experiences relating to access and quality of GP care. The 2021 survey was sent out in July to 6% of the practice population in Thurrock. Return rates varied across the 27 practices in Thurrock, from 21% to 48% (the national average being 35%). Whilst responses are higher than in the two previous years, it is important to note that the results are based on responses from only 2% of the total GP registered population in Thurrock. Respondents with a positive or negative bias may be more likely to respond, as may higher users of primary care services. However, the results serve as a snapshot on patient access and highlight issues of concern as well as areas of good practice.

In 2020, the first year of the pandemic, with associated changes to access and delivery of primary care, the survey showed lower satisfaction rates than in 2019 both nationally and in Thurrock. By 2021, patients appear to report improved ease of access, most notably in satisfaction with the type of appointment offered (75% locally and 82% nationally). Ease of access via phone in Thurrock remained much lower than the national average at 55% compared with 68%, but there are plans in the 2022 BCTT strategy for upgrading GP telephony and online systems[28].

The 2021 survey shows that Thurrock patients continue to score their experience of primary care below the national average, with 72% for 'overall experience' compared to 83% nationally (though the lower average score for Thurrock reflects a wide range of individual practice ratings, which range from 27% to 96%). At PCN level, SLH attracts the highest ranking and Tilbury & Chadwell the lowest. Analysis suggests that when a practice performs well or poorly in one area of the survey, this is likely to be indicative of performance (on the survey) overall. That said, whilst ease of use of online services shows a slight downturn both locally and nationally, Tilbury and Chadwell PCN shows as an exception, achieving the highest increase (11% improvement on 2020) across the four PCNs for this item. This is relevant because if the ambitions in the NHS Long Term Plan for reduction in cardiovascular disease and associated reductions in health inequalities are to be realised, additional staff, increased accessibility for patients, and changes in ways of working are essential.

Annual Report of the Director of Public Health, 2022

6. From 2016 to 2022: Progress against the recommendations in the 2016 report

6.1 Integrated Medical Centres

One of the recommendations of the 2016 APHR report was to expediate development of the Integrated Medical & Wellbeing Centres (IMWCs). Four are planned for Thurrock, in Corringham, Grays, Tilbury & Chadwell and Purfleet⁵ by 2025. The geographical reach of these centres aligns with those of Thurrock's four PCNs, with some practices relocating into the new IMWCs. The four IMWCs are at different stages of development, with that in Corringham having opened during summer 2022. The timeline and site for Grays IMWC is yet to be determined. Outline business cases are being produced for Purfleet and Tilbury & Chadwell, with the latter expected to be a new build in Civic Square as part of wider regeneration in the town, and with funds confirmed (subject to commercial arrangements) by Thurrock Borough Council. Purfleet IMWC will also be a new build as part of regeneration of the area into a riverside destination by Purfleet Centre Regeneration Limited, for which outline planning consent has been given.

Creation of these IMWCs will be fundamental to the success of the BCTT plans for more integrated care, and aligns with both Mid & South Essex and Thurrock strategic plans. Once developed, these hubs will contribute substantially to effective management of LTCs as each will provide not just a core offer bringing together health, wellbeing and social care services in multi-disciplinary LTCs teams, but also have a specific focus on a particular set of conditions and diseases. Two IMWCs will focus on diabetes and on CVD, with access to co-located diagnostics and cardiology clinics. The expectation is that delivery of health, social and wellbeing services in a person-centred way within IMWCs will improve both efficiency and effectiveness of care for both individuals (for example reducing the need to attend additional hospital appointments) and the health system. The BCTT strategy envisages that THLS services will be aligned within the IMWC clinical model.

The multi-disciplinary LTC teams are expected to provide co-ordinated care for patients with one or more LTCs, led by the most appropriate clinician for the person (this could for example be a pharmacist, nurse or GPs). Teams will include specialist support for patients with more complex needs (e.g. housebound), mental health support (through IAPT or through NELFT for those with more complex needs), social prescribing/local care coordinators and healthy lifestyle practitioners able to provide health coaching.

Corringham Integrated Medical & Wellbeing Centre Obesity Pilot

This project aims to recognise obesity as a LTC to be addressed through a holistic way of working to address the relapsing nature of this condition that existing time limited models are unable to resolve. The project will use proactive case finding and personalised care planning to focus on clinical factors beyond BMI, plus impact of social and wider determinants of health.

⁵ For further details see Thurrock Integrated Medical Centres Model of Care, Version 6.0 December 2021

Annual Report of the Director of Public Health, 2022

When considering the care that will be provided from IMWCs, it is important to note that evidence on new models of care, such as the Primary Care Home (set out by the Kings Fund[27]) and the House of Care explored in the literature review below, and the Human Learning Systems approach as outlined in the BCTT[29], clearly suggest that more personalised, proactive care requires a shift in mindset as much as it does the implementation of new processes and systems. To be effective, personalised care requires a more collaborative and flexible approach that is community-focused, with patients and clinicians sharing decision-making, aided by continuity of care, coordinated care and associated information flows. This takes time, support and often training to adopt.

RECOMMENDATION: Promote personalised, collaborative and holistic care planning, using an evidence-based model, alongside long term condition specialists and multi-disciplinary working within the IMWCs. Maximise potential for risk behaviour services to target support to patients, including those at higher risk of CVD, through joint working within the new Integrated Medical Centre model.

6.2 Initiatives for increasing detection and management implemented after the 2016 Report

Estimates of identified versus anticipated prevalence could be taken as suggesting that *all* anticipated cases can be detected, diagnosed, and treated. This is unlikely to be the case, for a variety of reasons including onset of other disease and patient choice when it comes to population level screening. However, what is clear is that, although the modelled prevalence is only a guide, identification and management of CVD and health behaviours influencing CVD outcomes can be improved, and that improvements not only benefit patients but introduce efficiencies into the healthcare system, as set out in the 2016 report. As a result of the 2016 report, a number of initiatives were put in place, funded by the Public Health Grant (to Local Authorities) and Better Care Fund (funded by Local Authorities and NHS). However, further work is needed to ensure that the aims of the Better Care Fund align with the priorities set out in the BCTT strategy.

6.2.1 Stretch QOF

Payments through the national QOF scheme are capped (with the cap on what each practice can earn from each indicator varying across indicators), and practices generally achieve the level required to reach maximum payment. In Thurrock, 'Stretch-QOF' was implemented in 2017-18 and applied to a sub-set of individual indicators to support detection and referral for support managing behavioural risk factors (such as smoking) and higher quality management (to established clinical thresholds) for conditions including hypertension, atrial fibrillation, CHD, stroke and diabetes. Stretch QOF in Thurrock uses some of the existing QOF indicators and provides support and equipment, extending the threshold for payment to 100% of those eligible in order to promote and sustain practice beyond the national standard and thereby address inequity

Annual Report of the Director of Public Health, 2022

experienced by those not commonly included in activity to meet QOF payments. The scheme has been renewed annually since to reflect priorities and needs of the area.

6.2.2 Long Term Condition Practice Profile Cards

In order to ensure that improvements in primary care are informed by, and reflected in, practice data, from 2017 public health staff devised Practice Profile cards (updated annually) to support quality improvement visits to practices. The profile cards bring together detailed information on a range of health data for each practice including QOF performance, attendances at A&E, and patient experience. Each practice was offered an annual visit; although practices were prioritised for visits according to health needs, these were scheduled according to practice availability and ability to engage in the process. Practice quality visits were disrupted by the pandemic, but the profile cards have been updated and are in the process of being shared. In 2021 additional "deep dive" analyses such as for AF as shown in Figure 15 were also shared. These deep dives will resume shortly. The first one is suggested to be around stroke prevention.

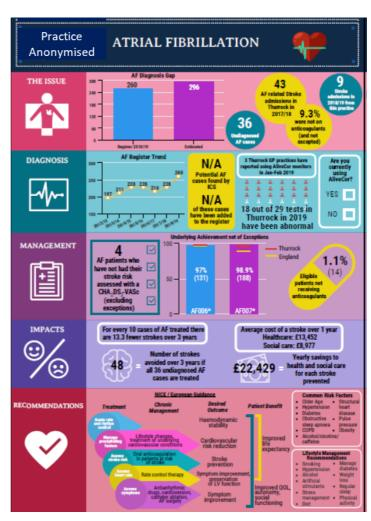


Fig. 15: A sample 'Deep Dive' practice profile card, showing the information typically shared with practices in Thurrock

RECOMMENDATION: Continue to strengthen the links between public health and primary care, using data to inform improvements. Use Stretch-QOF and other approaches to promote case-finding and a strengths-based approach to improving outcomes, taking into account multi-morbidities, to promote holistic management of LTCs.

Given the high quality of primary care for those on CVD registers in Thurrock, the greatest improvements in population health are likely to be gained by a focus on reducing gaps in diagnosis.

Annual Report of the Director of Public Health, 2022

6.2.3 Diabetes in dentistry evaluation

Although not a cardiovascular disease in itself, diabetes is a risk factor for CVD. This pilot project is included here as an example of innovative work undertaken in the borough since the 2016 report to improve case-finding that appears replicable if time and resource constraints in dental practices (since amplified by changes due to the pandemic) can be addressed.

There is a known relationship between the prevalence and severity of periodontal (gum) disease and diabetes (and between treatment of periodontal disease and improvements in glycaemic control in diabetes). This suggests an opportunity for screening people attending dental appointments who may be at high risk of having undiagnosed diabetes. To test this, a pilot took place in 2017 with three dental practices in Thurrock- two for 12 months, one for 1 month. Adult patients attending appointments were first offered a diabetes risk survey then risk assessed as part of their dental appointment for periodontal disease. Those with BPE scores (measuring periodontal disease) over 3 were offered a HbA1c test (used for diabetes screening) and referred on to the National Diabetes Prevention Programme (NDPP) if the result was in the pre-diabetic range, or to their GP if in the diabetic range.

Overall, 262 people took part in the pilot, of whom HbA1c results suggested 26 were pre-diabetic and 5 diabetic, with onward referral to NDPP or GP for further investigation as indicated. Surveys of practice staff found that, whilst enthusiastic about the project, time constraints in dental services limited potential to implement it. Analysis suggests that screening is generally cost-effective especially when dental practices target only those patients likely to be at higher risk.

6.2.4 Self-testing of Blood Pressure in GP surgeries and community hubs.

Blood pressure monitors were put into waiting areas in GP surgeries in 2018 and patients encouraged to test themselves and report the result to reception in order to improve case-finding. Despite fewer patients accessing surgeries in person during the pandemic, patients (including those already on hypertension registers) appear to have made use of the testing facility in Tilbury & Chadwell and Grays PCNs, during 2021 in particular. It would be interesting to explore reasons why patients in the other two PCNs have made less use of self-testing, or been less aware of the machines.

This project is distinct from the Blood Pressure at Home project managed by the ICS, which is a national pilot where initially patients meeting certain conditions were given a blood pressure monitor to monitor and better control their blood pressure at home. (Evidence suggests that people who are enabled to check their own blood pressure are also more likely to manage it well.) The criteria have since been relaxed and now anyone for whom their GP feels that this would benefit them can now receive a free blood pressure machine. The total number of Thurrock patients who have been given a device for home testing between March 2021-May 2022 to date is 8817. The expectation is that regular blood pressure readings will be provided to the surgery either through an app or by phoning the practice.

6.3 Summary of progress against 2016 Recommendations

Annual Report of the Director of Public Health, 2022

2016 Recommendation	Status in 2021	Comment
implementation of a practice scorecard and facilitating the sharing of best practice.	Practice profiles (scorecards) and linked quality visits established, though limited for past two years by pandemic pressures on both Public Health and Primary Care. Profiles have been updated in late 2021 to include deep dive on AF.	Practice profiles support delivery of Stretch QOF, which for 2022-23 has been redesigned to focus on a more personalised holistic approach (focusing on achieving collective not single indicators for each individual). Elements of national QOF were suspended twice during the pandemic, interrupting delivery on SQOF over the past two years.
Redesign and procurement of a healthy lifestyle service with a focus on those patients with LTCs	Service now provided in-house (known as Thurrock Healthy Lifestyles Service) with some improvements regarding access, but not redesigned	When capacity allows, the Public Health team are planning an options appraisal for sustainable future delivery of the health improvement services delivered by THLS.
Support for a whole system approach to reduce obesity prevalence	JSNA in 2018 led to a 3-year Whole Systems Obesity strategy including a goal to improve the identification and management of obesity (of particular interest for CVD). Analysis of any impact of 2018 targets and goals is currently underway. Refreshed WSO strategy to be approved during 2022, with a renewed focus on targeting inequalities.	Obesity is associated with poor COVID outcomes. Action plans in the strategy being reviewed and refreshed following COVID-19 pandemic. Lack of face-to-face primary care appointments is likely to have reduced opportunities to record BMI in primary care (and thus to offer brief advice and onward referral).
	Combating Obesity project providing personalised care now underway in Corringham PCN, supported by the MSE ICS Population Health Management team.	Children and family interventions on obesity reduction are being linked to Family Hub development in Thurrock.

Annual Report of the Director of Public Health, 2022

Implementation of a	Hypertension case-finding	Changes in access to surgeries due to
hypertension case-finding and	implemented and additional	the pandemic will have impacted
Clinical Management	patients identified between	results since 2019-20.
Improvement Programme	2017-18 and 2019-20.	
		The BCTT strategy includes plans to
		develop a Case Finding Strategy
		building on gains since 2016.
Treat more heart failure	Stretch QOF implemented in	Stretch QOF for 2022-23 has been
patients with effective	2018, with practices paid for	redesigned to focus on a more
medication, with support from	activity above QOF thresholds	personalised holistic approach
the Public Health team via	up to 100% of target, and	(focusing on achieving collective, not
further analyses and the	reviewed annually since	single indicators for each individual).
creation of bespoke SystmOne	Teviewed aimidally since	single indicators for each individually.
reports.		
reports.		
Company many maticular with	Acabaya	As above
Support more patients with	As above	AS above
effective blood pressure		
control (e.g. as above)		
Significantly increase	Limited progress, but	Implementation of wider skill mix as set
Primary/Community care	enhanced capacity in place in	out in NHS LTP should add further
capacity in Thurrock including	the PCN with most need	capacity
better skills mix of staff with	(Tilbury & Chadwell)	
GP surgeries		
Expediate building the four	Corringham IMWC	NELFT lead
Integrated Healthy Living	g.i.a.ii	
Centres in Purfleet, Tilbury &	Building completed during	
Chadwell, Grays and SLH	2022.	
	Tilbury IMWC	Thurrock Council lead
	-	
	Outline Business Case under	
	review by NHS. Aim is to have	
	this IMWC completed by 2025.	
	Purfleet on Thames IMWC	Being developed by Purfleet Centre
	Completion is expected by	Regeneration Ltd
	2024.	
	2027.	
	Grays IMWC	MSEFT lead

Annual Report of the Director of Public Health, 2022

The aim is to have Grays IMWC	Timeframe is dependent on the extent
completed by 2025.	to which the existing buildings on the
	Thurrock Community Hospital site can
	be repurposed.

In summary, a combination of local developments in the last 5 years have sought to improve case-finding and management of CVD in Thurrock. There has been more success to date in some domains than others. Data from 2019/20 in the key areas provide a benchmark, but the part-suspension of QOF over the last two years has made it difficult to quantify the impact of the pandemic on the management of CVD in primary care, or to make adequate comparisons with the findings of the 2016 report. However, it is known that the pandemic has led to reduced opportunities for primary prevention, reduced access to primary care and a widening of systemic inequalities that may influence health behaviours and health service access, so the targets for detection and management of key CVD conditions remain highly relevant, and progress in these areas is essential if health inequalities are not to be widened further.

Thurrock continues to be under-doctored overall, as reflected in patients' experience of primary care in the borough. Although capacity constraints have eased in Tilbury & Chadwell PCN as a consequence of additional roles being commissioned, the higher levels of complexity in that population still leave a healthcare deficit. It is likely that in the other PCN areas there is still an equity deficit. Further analysis needs to be done to understand this and identify solutions. The additional roles proposed by the NHS LTP and MSE Primary Care strategy could go some way to addressing the ongoing workforce constraints in primary care if implemented in full and if time is given to building teams and organising care according to complexity of need not existing levels of engagement.

Viewed overall, there appears to be a gap between the system-level work underway on holistic approaches to obesity, smoking, development of community assets and integrated care (the IMWCs), and the focus on individual indicators through Stretch QOF. The proposed multi-disciplinary teams within the IMWCs bring opportunities to start closing that gap for people with CVD or at risk of CVD, particularly in ASOP, but only if care is personalised, holistic, coordinated and segmented to provide the most support to those with the highest needs. Practice quality visits and Time to Learn practice shut-down sessions could be used to identify best performance and promote peer to peer learning opportunities within and across PCNs.

7 Summary Literature Review

This literature review sought to identify evidence for improving both the detection or diagnosis of CVD LTCs, for improving the management and of these LTCs in primary care, and for primary and secondary prevention of CVD risk factors. The review is based largely on evidence identified by searches undertaken by NELFT

Annual Report of the Director of Public Health, 2022

library, with additional web searching and citation screening. The majority of studies reviewed for this report were UK studies of NHS provision.

The evidence used is a mix of policy documents, primary and secondary research, and case studies used to exemplify policy developments. The literature falls broadly into four subject areas:

- Models of care for primary care (with LTCs used as one of the drivers for change), typically policy papers or evaluations of NHS initiatives;
- Approaches to the management of LTCs: QOF and alternatives, often longitudinal cohort studies;
- Interventions for better management of LTCs and secondary prevention: principally ways of engaging patients in their care, drawn from a mix of research and case studies reported in policy papers; Primary Prevention and case-finding/detection: reviews of NHS Health Checks, reported case studies and research looking specifically at atrial fibrillation and hypertension.

Primary and secondary prevention, and management of conditions, is a wide-ranging area of enquiry in which definitions can vary or be loosely defined across studies (Health Coaching being an example). However, exploration of epistemological differences in models of care, behavioural or person-centred approaches to interventions are beyond the scope of this report. Measures of success also vary widely, from physiological outcomes, to health behaviours and health services use. Much of the evidence relating to primary and secondary prevention is observational case reports and/or relies on self-reports, which may not be generalisable. Very few qualitative studies were found for this report.

Management of long-term health conditions itself is a broad topic, covering a wide range of physical and mental health conditions. Much of the research focuses on LTCs generically, or on specific LTCs (notably diabetes, COPD and Mental Health). Arguably, this is as it should be, given the clearly acknowledged requirement in the literature that a shift is needed from managing individual conditions, as required by the QOF to a more holistic approach, as encapsulated in Thurrock's BCTT strategy. Aspirations are clearly expressed, both in terms of potential benefits to patients (improved health outcomes, improved agency leading to better engagement with treatment and adoption of health behaviours), and to health care systems (improved efficiency in primary care and less demand on the system). However, evidence of how long approaches or new systems should be trialled for, or of the practical and cultural factors associated with implementing new systems in primary care and how to address them, is lacking.

Policy papers from the Kings Fund [27], Nuffield Trust [30] and IPPR [31] present the theory for new models of care, clearly articulate the characteristics associated with good care, and provide examples of good practice. But whilst they identify some of the requirements for success (time to build relationships, training, and support in new ways of working – as opposed to new processes – increased skill-mix and so on), they lack detail on *how* to achieve cultural shifts in practice especially when change is to be implemented across an area rather than developed by individual practices which already have a strong drive for innovation. Roberts et al [32], in their report on a new cyclical approach to care and support planning for people with LTCs (the 'Year of Care' approach) which was first tested with patients with diabetes then extended to include people with CVD, articulate the steps in the care planning cycle and emphasise the co-produced nature of this approach. But they are clear that what is required is not new systems but a change in culture from the traditional medical model to a social model of care. The Thurrock BCTT strategy to transform adult

Annual Report of the Director of Public Health, 2022

health and social care draws heavily on the Human, Learning, Systems (HLS) approach to system transformation[33]. The HLS focus on cultural change and empowering the workforce to adopt a strengths-based approach, a learning culture and act as system stewards, offers opportunities to develop sustainable approaches to delivering holistic care.

Studies by Close et al [34] and Lugo-Palacios[35] et al explored the impact of an alternative, more holistic approach as an alternative to QOF in general practices in the south-west and north-west of England, but were unable to provide evidence of positive effect on health service use, clinical or patient outcomes. However, both were measuring success within a short timeframe, and one experienced difficulties in implementation. Close et al did however identify organisational changes in the participating surgeries that could be beneficial in the longer term, including time-savings and increased informal networks.

A common starting point for the literature on more personalised and holistic care planning for people with LTCs is the recognition that even those patients with multi-morbidities spend a very small proportion of their time with health professionals. Discussions about health goals therefore need to be contextualised within the patient's life, not just the time spent in the surgery.

Several of the studies in a Cochrane review from 2015[36], assessing the effect of personalised care planning, found that whilst results were mixed, factors increasing positive effects included more frequent contact and care from the patients' usual clinician. Several of the studies in that review used Patientreported Outcome Measures (PROMs). More recently, there has been a shift towards 'Patient Activation', where instead of being educated and informed by health professionals (the 'expert patient' model), the patient is collaborating with them to identify goals which are personally relevant, and strategies to meet those goals. This approach requires prior assessment of the patients' level of engagement in managing their health needs; as set out by the Health Foundation. (Deeny, et al., 2018). Crucially, they identified associations between level of activation and health service use: out of the 9,348 patients studied, the 13% scoring at the highest level of activation had 38% fewer admissions, 32% fewer A&E attendances, and 18% fewer appointments in primary care. There is potential for bias in the research towards engaged patients (PAMs were assessed by survey with the 9,348 patients studied representing a 25% response rate), but the results are promising. Interestingly, the results also challenge traditional expectations about the association between deprivation and patient engagement – only half of those scoring at the lowest level were from the most deprived areas. The researchers then identify strategies such as health coaching which can be used to assist patients to move to a higher level of activation. In summary, PAMs appear to offer promise both at an organisational level, for stratifying and prioritising those patients needing most assistance to manage their care, and at an individual level as understanding the patient's starting point informs the work between healthcare provider and patient.

Turning to clinical management of individual LTCs, a number of case studies showcasing innovative approaches to management or secondary prevention are cited by NICE and NHSE. These include incentivising blood pressure management by pharmacists [37], and a Quality Improvement support package for primary care nurses in Cheshire [38]. Most recently, the Academic Health Sciences Network has developed (in collaboration with partners) a set of free, digital Proactive Care Frameworks for stratifying and prioritising patients already on CVD registers in order to optimise management of those most at risk post

Annual Report of the Director of Public Health, 2022

COVID [39]. The resources include search tools for SystmOne and guidance on the allocation of related tasks within the primary care workforce.

Some good practice examples focus on the development of systems and guidelines within primary care, such as an audit to identify patients at risk of familial hypercholesterolaemia in Kent[40]. Others showcase opportunities for both primary and secondary prevention amongst Allied Health Professionals such as Podiatrists and Physiotherapists, as well as in pharmacies. For example, providing MECC training to AHPs in Newcastle to enable them have more effective conversations about health behaviours [41], and AF screening at community podiatry clinics [42]. What these examples typically demonstrate is the potential for the wider community health and care workforce to contribute to CVD prevention, providing that some additional resource – be that financial, training and/or short-term support – is available to support implementation.

For individual patients, CVD conditions can be managed once diagnosed, but there appear to be gaps when it comes to strategies and programmes aiming to target and identify those at greatest risk of having these conditions. Research and reports of projects for detecting atrial fibrillation and hypertension in particular do suggest opportunities for rolling out programmes in a range of community settings from fire services to community nursing teams visiting housebound patients, but issues of generalisability and transferability will apply so local evaluation would be needed. Higher quality evidence for population screening appears limited and mostly confined to AF (screening being considered cost-effective for those over 65, see for instance Welton et al [43] and Lowres et al [44]). Katsoulis et al [45] and lyen et al [46] used primary care records in longitudinal cohort studies to explore long-term outcomes for patients on obesity registers. Iyen et al found a small but stable increase in BMI over all groups (mean age 49.5, mean BMI 33.8 kg/m²) with those in the highest categories of obesity having the highest risk for CVD, heart failure and mortality. Katsoulis et al examined a wider age range and found that younger patients identified as overweight or obese were at significantly higher risk of moving to a higher BMI than older patients, moreover that age was a more important predictor of obesity than ethnicity or deprivation.

More generally, national policy and NICE guidance continues to promote the NHS Health Check for assessing CVD risk in people aged 40-74 and identifying people at greater risk of CVD, but evidence on uptake and impact is at best mixed. Recent systematic reviews of the NHS Health Checks programme present equivocal findings, especially in relation to Health inequalities, but do propose a more targeted approach in delivery going forward.

Adopting healthy behaviours is key to both prevention and management of cardiovascular risks, but many studies suggest mixed or limited effects in initiatives designed to support behaviour change. For those without currently identified CVD risk, the NHS Health Checks programme seeks to promote positive health behaviours and to refer individuals to local support and lifestyle services in order to reduce risks associated with obesity, smoking and low physical activity. However, the success of the programme at engaging those with most to gain and prompting health behaviour change appears limited. That said, there is much variation in the content and delivery of the NHS Health Checks programme across the country, so the generalisability of outcomes from NHS Health Check research needs to be assessed at a local level if targeted approaches are in place.

Annual Report of the Director of Public Health, 2022

Once individuals have been identified as at risk, however, some studies have investigated the effect of Health Coaching as an alternative to traditional patient information and education. Although different definitions are in use, the common elements are that coaching applies motivational techniques and is more focused on the patient's starting point – linking therefore to patient activation. (For exploration of the term Health Coaching see NHSE/I technical guidance [47]) Studies of health behaviour change rely typically on self-reporting and are therefore often considered subject to bias, with associated concerns over quality; moreover they are not usually specific to patients with CVD risk. A recent systematic Korean review [48] sought to address these methodological concerns, and pooled results from 15 RCTs of health coaching on health behaviours for adults with established cardiovascular risks, measured using a range of tools specific to each domain (Physical activity, Dietary behaviours, Health responsibility, Stress management and Smoking). Health coaching was provided by a range of staff within and outside healthcare (e.g. dieticians, fitness professionals), all of whom had received training. They identified small but significant effects for health coaching in all areas except smoking (which had the fewest studies). They found that coaching was easily implemented (much of the coaching in the included studies was delivered by telephone), with an 'optimal dose' of 30 or more sessions over a period of 6-12 months.

Annual Report of the Director of Public Health, 2022

Conclusions

Whilst acknowledging the early gains in quality of care associated with QOF, the literature over the last five years clearly identifies the limitations of QOF from both a primary care and a patient perspective, turning instead to more holistic models and approaches for managing LTCs and prompting positive health behaviours. However, these are not always clearly defined, or evaluated over the long term; moreover, there is a lack of detail on implementation and addressing problems which could be aided by more qualitative research, particularly when change is required to address quality concerns, rather than generated by motivated innovators.

There are positive initiatives for detection and screening of atrial fibrillation and hypertension, though these may be dependent on resources being available to support implementation. NHS Health Checks may need to be targeted quite specifically in order to increase detection of those at risk and support behaviour change. Studies of patient activation levels and support to increase activation through interventions such as Health Coaching suggest promise for both individuals, primary care providers and health system use overall; however, the literature is also clear that these depend on a cultural shift towards co-production and a more social model of health care.

RECOMMENDATIONS: In designing new holistic care models, Thurrock Integrated Care Alliance should consider learning from the evidence base, and specifically consider:

- That transformation programmes need to be built around how to achieve cultural shifts in practice;
- The benefits of health goals being contextualised within the patient's life and personal priorities;
- Adopting the Patient Activation Measure (PAM) to assist in segmenting and prioritising patients with multi-morbidities and/or complex needs for care-coordination and support;

Training a range of staff in primary care, integrated teams and lifestyle services in Health Coaching. Rollout Health Coaching within multi-disciplinary teams, prioritising patients identified through PAMs at the lowest levels of engagement.

In seeking further improvements in care for specific CVD conditions, services should consider:

- Further developing Community and Allied Health Professional roles (e.g. Podiatrists,
 Physiotherapists) and considering how broader roles might enhance LTC services for patients e.g.
 MECC, opportunistic atrial fibrillation and hypertension screening in community clinics
- Implementing systematic and targeted case finding for atrial fibrillation and hypertension, including targeting over 65s, those who are housebound, those with higher BMIs, and those living in more deprived circumstances
- Maximising uptake of NHS Health Checks, targeting higher risk groups such as those at lower ages in higher risk minority ethnic groups

Annual Report of the Director of Public Health, 2022

8. Conclusions

The 2016 APHR report highlighted concerns about workforce capacity in primary care, variations in the quality of care and the impact of poor identification and management of CVD and other long-term conditions. It quantified the potential benefits of action on these factors for the health system. Assessing the impact of initiatives put in place to address these concerns is difficult given the impact of the COVID-19 pandemic on implementation, changes in access to primary care, the primary care workforce and data-capture, but where impact is measurable, indicators show an improvement in quality of care for CVD in Thurrock since 2016. Given the impact of the pandemic, however, on widening inequalities, the case for improved identification and management of CVD is even more pressing.

The most recent Marmot review[3] stresses the need to re-focus on prevention in order to reduce the inequalities exacerbated by COVID-19. Given the high rates of smoking and obesity in Thurrock, increased identification and improved management of cardiovascular conditions will not alone address the inequalities currently associated with CVD in the borough; prioritising wider action to increase access to healthy foods, provide support for individuals to manage their weight, increase physical activity and reduce smoking is required. In addition, opportunities to identify those at increased risk of CVD, through NHS Health Checks and other case finding programmes, need to be targeted in areas of higher deprivation and for population groups with most to gain.

There have been some positive changes in primary care staffing since the 2016 report, but these are set against local and national concerns about ongoing workforce pressures, and Thurrock remains significantly under-doctored. The introduction of new roles such as Physician Associates and Social Prescribers is positive, and appears to have increased availability of appointments as well as providing more tailored support in areas such as mental healthcare. However, the funding that supports these roles is population based, not weighted to deprivation, so care should be taken to ensure that such innovations do not inadvertently widen health inequalities between higher performing practices with more capacity, and those facing greater challenge due to higher health needs and workforce pressures. Moreover, learning from these roles must be shared within and between PCNs.

Despite the challenges of workforce pressures and the pandemic, there have already been improvements through initiatives implemented and developed since the 2016 report, notably the use of public health data to support practices, Stretch-QOF, and generation of additional workforce capacity with new roles in primary care. Figure 16 shows how activity could now be directed to support different patient groups.

More generally, the literature on changing models of care and approaches to the management of LTCs is clear that care for people with multi-morbidities needs to become more personalised, more coordinated and more collaborative if patients are to be engaged in optimising their health, and if both demand on the system and health inequalities are to be reduced. This means, for example, that Stretch QOF needs to be more holistic, focused on patient outcomes overall rather than individual disease targets. However, a shift towards more collaborative, co-produced care requires fundamental shifts in culture, investment in staff (for example training) as well as time to embed – as has already been recognised in the BCTT strategy in regard to the adoption of a Human Learning Systems approach. Achieving this at the same time as seeking to reduce variation between and within PCNs and manage workforce constraints is a significant challenge.

Annual Report of the Director of Public Health, 2022

Review of the literature suggests that the principles underpinning the roles of long-term condition specialists in Thurrock needs to be articulated, understood and shared within and across the four PCNs if the ambitions for patient outcomes and health system savings are to be realised. Time, training and opportunities for coproduction and shared reflection on cultural change, in addition to continued collaboration between public health and primary care to understand the data driving and measuring this work (not least the segmentation of patient groups), are needed to support this shift.

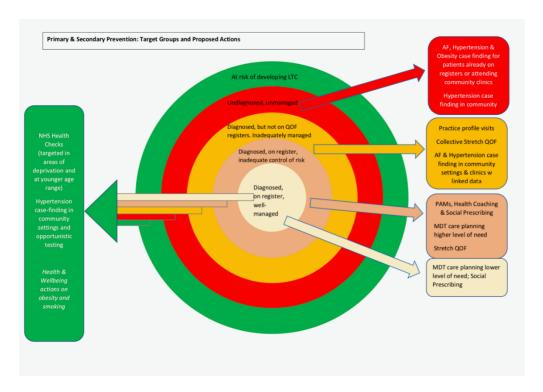


Figure 16: Proposed actions for patient groups to reduce impact of CVD

There is now a national drive for CVD prevention, particularly through improved identification and treatment of hypertension and atrial fibrillation, as part of the NHS Long Term Plan. Over the last 5 or so years, there has been a shift in evidence towards more collaborative and holistic models of care, and greater understanding of how to engage patients in managing their health and associated health behaviour changes (away from the expert patient and educational model) towards, for example, PAMS and Health Coaching, and an increase in innovative projects in the community for identifying those at risk of CVD. This knowledge, together with alignment with the national CVD plan, offer opportunities for both primary and secondary prevention in Thurrock, subject to robust evaluation. Much may rest on the development of the IMWCs for those patients with multi-morbidities and complex health and social care needs, especially those for whom the co-location of community services and mental health services with primary care may improve engagement. The first IMWC to open has been in Corringham, where innovative practice in obesity can already be found. However, in Thurrock there is greater need in Tilbury & Chadwell and in ASOP, both in terms of constraints on primary care capacity and greater levels of patient need. These areas should

Annual Report of the Director of Public Health, 2022

therefore be prioritised for additional workforce capacity and adoption of new models of care, in order to avoid widening health inequalities further.

9. Recommendations

- 1. Thurrock Integrated Care Alliance (TICA) should work with Mid and South Essex ICS to prioritise support for new models of working and additional workforce capacity to practices within Thurrock PCNs, to avoid increasing health inequalities associated with access and quality in primary care.
- Refresh the whole-system focus on primary prevention of CVD post-COVID-19. To reduce
 inequalities, particularly given the widening of inequalities due to COVID, more resource and effort
 should be directed to primary prevention as well as addressing wider issues such as debt and fuel
 poverty

Thurrock has significantly higher rates of smoking and obesity than average for England; and smoking is the largest single modifiable factor contributing to health inequalities and preventable deaths. Specifically, as set out in Goal 1A of the 2022-2026 Thurrock Health & Wellbeing Strategy:

- Develop a Whole System Tobacco Control Plan for Thurrock. Through this, reduce the
 proportion of people in Thurrock who smoke, and the variation between community groups
 focusing on residents in areas of higher deprivation and those with severe mental illness,
 with the aim of reducing smoking prevalence to 5% or less by 2030. Continue to train staff
 working with people in higher risk groups in smoking cessation.
- Implement the refreshed Thurrock Whole System Obesity Strategy (to be agreed 2022), again reducing both the proportion of people (children and adults) who are obese and with an increased focus on health disparities, both of place and protected characteristics, with an additional focus on obesity in pregnancy and early years. As part of this strategy, improve the food environment, leveraging positive community influences, to assist people in making healthy food choices and improve the physical environment to promote physical activity. The age profile of Thurrock is younger than the England average, and the risks associated with obesity increase with age. Ensure that the refresh of the Whole System Obesity Strategy identifies and promotes opportunities to identify and manage obesity and low levels of physical activity in younger adults, including during and after pregnancy before the risk of LTCs associated with obesity is exacerbated.
- Leverage opportunities within the new Family Hubs to implement activities promoting and supporting health behaviours in the early years, especially to reduce high levels of childhood obesity at age 5 and 11 in the district.
- 3. Promote personalised, collaborative and holistic care planning, for example the House of Care using an evidence-based model, alongside long term condition specialists and multi-disciplinary working within the IMWCs. New models of working should include maximising potential for risk behaviour services to target support to patients, including those at higher risk of CVD, through joint working within the new Integrated Medical Centre model.

Annual Report of the Director of Public Health, 2022

The integration of risk behaviour & wellbeing support services with the four IMWCs provides an opportunity to target NHS Health Checks to residents using social care and housing services, increasing uptake amongst groups who may not currently respond to invitation letters from GP practices.

Similarly, improved access to health risk behaviour support and coaching for residents attending mental health and community support services, as part of the long-term condition model of care, offers an opportunity to address some of the health inequalities associated with having learning disabilities or poor mental health. This will depend on effective collaboration between IAPT/NELFT, PCN Mental Health, THLS and the Voluntary and Community Sector to identify patients at highest risk. Designated Learning Disability support roles, that are able to support people at times of crisis, admission to hospital etc, could also help reduce avoidable health impacts for this cohort.

Transformation of care should centre around a change in culture from the traditional medical model to a social model of care. This should ideally be co-developed, for example using Human Learning Systems (as outlined in the Better Care Together Thurrock strategy). To support this and the following two recommendations, re-establish the Better Care Together LTC & Inequalities group to steer and support adoption of new ways of working to steer cultural change.

- 4. In designing new holistic care models, Thurrock Integrated Care Alliance should consider learning from the evidence base, and specifically consider:
 - That transformation programmes need to be built around how to achieve cultural shifts in practice;

Focusing on the processes and tools of transformation used by innovators is not sufficient when seeking a shift to co-production and towards a more social model of care across all partners in a system.

• The benefits of health goals being contextualised within the patient's life and personal priorities;

Evidence suggests that goals linked to the patient's starting point will be more successful.

Adopting the Patient Activation Measure (PAM) to assist in segmenting and prioritising
patients with multi-morbidities and/or complex needs for care-coordination and
support;

Evidence suggests that using the PAM to determine patients' engagement in managing their conditions can benefit both individual patients (by helping them identify goals which are personally relevant) and health professionals (by determining which patients have the most complex care-coordination needs and would benefit from interventions to help them manage their health condition). As a collaborative tool, PAM differs substantively from patient-reported outcome measures or patient education. Patient activation measures should not be limited to areas of higher health inequality only, as all levels of engagement are found across all socio-economic groups. Use of the PAM has also been recommended in the Mid & South Essex Self-Care JSNA (2021).

Annual Report of the Director of Public Health, 2022

Training a range of staff in primary care, integrated teams, prevention and risk
behaviour services in Health Coaching. Roll-out Health Coaching within multidisciplinary teams, prioritising patients identified through PAMs at the lowest levels of
engagement.

Health Coaching differs from traditional patient information and education as it is based on motivational interviewing approaches, and a collaborative process between patient and professional. Health Coaching can be offered in a range of settings, including by telephone. Evidence suggests Health Coaching can deliver positive changes in health behaviours, especially when targeted at patients identified as having low levels of activation.

Health Coaching and PAMs are new approaches built on a more collaborative, holistic approach to LTC management. Ensure opportunities to share learning between health coaches and other members of the primary care workforce, informally and at Time to Learn practice shut-downs.

Continue to strengthen the links between public health and primary care, using data to inform
improvements. Use Stretch-QOF and other approaches to promote case-finding and a strengthsbased approach to improving outcomes, taking into account multi-morbidities, to promote holistic
management of LTCs.

Given the high quality of primary care for those on CVD registers in Thurrock, the greatest improvements in population health are likely to be gained by a focus on reducing gaps in diagnosis.

A case finding strategy is, as recommended in the BCTT strategy, is warranted to further build on gains in CVD diagnosis and management since 2016. This should include processes to identify patients diagnosed but not on QOF registers. Holistic approaches should be considered to reduce the risks of siloed practice that could flow from addressing CVD prevention targets in the NHS LTP individually, including for example through implementation of PAMs.

Practice Profile cards and other data should be provided at practice level within PCNs, to assist PCNs in recognising and addressing variation in practice. These could include a focus on levels of reported Personal Care Adjustments (previously QOF exceptions) to ensure that these do not contribute to health inequalities. Refresh the plan for quality visits to practices in order to prioritise reduction of health inequalities.

Use practice quality visits and Time to Learn practice shut-down sessions to identify best performance and promote peer to peer learning opportunities within and across PCNs.

- 6. In seeking further improvements in care for specific CVD conditions, services should consider:
 - Developing Community and Allied Health Professional roles (e.g. Podiatrists, Physiotherapists, Community Social Care roles) and considering how broader roles might enhance LTC services for patients (eg MECC, opportunistic atrial fibrillation and hypertension screening in community clinics.

Annual Report of the Director of Public Health, 2022

As part of the IMWC clinical model, make more use of community roles including AHPs for atrial fibrillation and hypertension case finding in community clinics, as well as new roles in primary care such as Social Prescribers and ARRS roles. Ensure that AHPs, Pharmacists and new primary care roles have received training in MECC and are well informed about access to health coaching and lifestyle support services, and the relevance of these approaches for supporting their patients. The role of Community Pharmacies in CVD prevention warrants further consideration in Thurrock, with the potential contribution of pharmacists to primary and secondary prevention being reflected in future Pharmaceutical Needs Assessments.

- Implementing systematic and targeted case finding for atrial fibrillation and hypertension, including targeting over 65s, those who are housebound, those with higher BMIs
 Consider use of portable devices such as AliveCor by community teams, as set out in the Health & Wellbeing Strategy. Ensure that training and support is available to assist with implementation of screening / case finding and that data on patients identified as requiring further investigation can be shared directly with general practice.
- Targeting NHS Health Checks for people at the younger age limit, in groups known to be at higher and earlier CVD risk. This includes those in certain minority ethnic groups, smokers and people on obesity registers, as well as residents in areas of higher deprivation.
 Targeting NHS Health Checks as above should build on evidence of how best to engage those groups. Expanding delivery of health checks should include workplaces, collaboration with other community services (e.g. fire service) and a variety of venues and different days and times.

The principle of Universal Proportionalism which drives the NHS Health Checks programme provides authorities with the freedom to target invitations for checks at those at greater risk, whilst still enabling the general eligible population to access the health check on invitation. THLS should work with PCNs and individual practices, using software currently available to the team, to secure agreement to stratify and target health check invitations using primary care registers. In addition, consider with MSE partners how best to work within the constraints of the NHS Health Checks programme regarding the provision of checks for people working, but not resident in, Thurrock.

 Maximising uptake and associated follow-up of physical health checks for people living with SMI and who have a learning disability. A targeted approach to SMI physical health checks across younger age groups and lower uptake ethnic groups should be a priority.

10. References

- 1. Wake, I.S., E. Payne, M. Clarke, K., A sustainable Adult Health and Social Care Sytem for Thurrock: The Annual Report of the Director of Public Health. 2016, Thurrock Council.
- 2. Quality and Outcomes Framework: Official Statistics, N. Digital, Editor. 2019-20, NHS Digital.

Annual Report of the Director of Public Health, 2022

- 3. Marmot, M., et al., *Build Back Fairer: The COVID-19 Marmot Review. The Pandemic, Socioeconomic and Health Inequalities in England.* 2020, Institute of Health Equity: London.
- 4. Lancet Global Burden of Disease; Available from: https://www.thelancet.com/gbd.
- 5. Lewer, D., et al., *Premature mortality attributable to socioeconomic inequality in England between 2003 and 2018: an observational study,* in *Lancet Public Health.* 2020. p. 33-41.
- 6. Public Health England, *Preventing Cardiovascular Disease*. 2019.
- 7. Thurrock Integrated Care Alliance, Better Care Together Thurrock: The Case for Further Change, 2022-26: Chapter 6: Improved Health & Wellbeing through Population Health Management, From reactive to proactive care.
- 8. NHS England: *The NHS Long Term Plan*, 2019. Available at https://www.england.nhs.uk/long-term-plan/
- 9. Cassell, A.e.a., *The epidemiology of multimorbidity in primary care: a retrospective cohort study.* British Journal of General Practice, 2018. **68**(669).
- 10. Wake, I., *Transforming Primary Care in Thurrock*. 2022: Thurrock Council.
- 11. England, P.H., Summary: An Umbrella Review on Cardiovascular Risk Factors, Cardiovascular Disease and Covid-19. 2021, Public Health England/University of Liverpool.
- 12. Local Government Association, 2021. *Health Inequalities: Deprivation and Poverty and Covid-19*.
- 13. Fisher, R., 'Levelling up' general practice in England. 2021, The Health Foundation.
- 14. Wake, I., et al., The Annual Report of the Director of Public Health: A Sustainable Adult Health and Social Care System for Thurrock. 2016. Executive Summary
- 15. Mid & South Essex HCP, Population Healthcare Management Team, *Thurrock Health Inequalities Data Pack*. 2022.
- 16. Thurrock Health and Wellbeing Board, *Thurrock Health and Wellbeing Strategy: Levelling the Playing Field in Thurrock.* 2022-26.
- 17. Office for Health Improvement & Disparities: Fingertips Public Health Data. 2022.
- 18. Office for Health Improvement & Disparities: *Premature mortality in adults with severe mental illness*, 2022.
- 19. Public Health England, Fingertips: Health Inequalities: Cardiovascular Disease.
- 20. Raleigh, V. and J. Holmes, *The health of people from ethnic minority groups in England*. 2021, The Kings Fund.
- 21. Institute for Health Metrics and Evaluation, *GBD Compare/Viz Hub*. Global Burden of Disease Study 2019 [cited 2022; Available from: https://vizhub.healthdata.org/gbd-compare/.
- 22. Thurrock Council Public Health Team, Thurrock Whole System Tobacco Control JSNA. 2021.
- 23. Thurrock Council Public Health Team, *Thurrock Health and Wellbeing Strategy Refresh, Consultation Report*. 2022.
- 24. Nussbaum, C.F., J. Worsening GP shortages in disadvantaged areas likely to widen health inequalities. 2021; Available from: https://www.cam.ac.uk/research/news/worsening-gp-shortages-in-disadvantaged-areas-likely-to-widen-health-inequalities.
- 25. Stafford, M., et al., *Understanding the health care needs of people with multiple health conditions.* 2018, The Health Foundation.

Annual Report of the Director of Public Health, 2022

- 26. Trust, N. General practice: What are the trends in staff numbers working in general practice? NHS Staffing Tracker 2022 [cited 2022 July 2022]; Available from: https://www.nuffieldtrust.org.uk/nhs-staffing-tracker/general-practice#general-practice.
- 27. Baird, B., et al., *Innovative models of general practice*. 2018, The Kings Fund.
- 28. Thurrock Integrated Care Alliance, *Better Care Together Thurrock, 2022-26: The Case for Further Change: Chapter 5: Transforming Primary Care.*
- 29. Thurrock Integrated Care Alliance, 2022-26: Better Care Together Thurrock: The Case for Further Change, Chapter 2: Our Vision, Aim, Principles and Values.
- 30. Kumpunen, S., et al., *Primary Care Home: Evaluating a new model of primary care*. 2017, Nuffield Trust.
- 31. Thomas, C. and H. Quilter-Pinner, *Realising the neighbourhood NHS: A new deal for primary care in England*. 2020, Institute of Public Policy Research.
- 32. Roberts, S., et al., *The Year of Care approach: developing a model and delivery programme for care and support planning in long term conditions within general practice.* BMC Fam Pract, 2019. **20**(1): p. 153.
- 33. *Human Learning Systems*. 2020; Available from: https://www.humanlearning.systems/overview/.
- 34. Close, J., et al., Longitudinal evaluation of a countywide alternative to the Quality and Outcomes Framework in UK General Practice aimed at improving Person Centred Coordinated Care. BMJ Open, 2019. **9**(7): p. e029721.
- 35. Lugo-Palacios, D.G., Hammond, J., Allen, T. et al, *The Impact of a combinatorial digital and organisational intervention on the management of long-term conditions in UK primary care: a non-randomised evaluation.* BMC Health Service Research, 2019. **19**(159).
- 36. Coulter, A., et al., *Personalised care planning for adults with chronic or long-term health conditions.* Cochrane Database Syst Rev, 2015(3): p. CD010523.
- 37. Public Health England, *Case study: Virtual clinics to improve Blood Pressure in poorly controlled patients.* 2019, Lambeth CCG.
- 38. Public Health England, *High blood pressure quality improvement in Cheshire and Merseyside*. 2019, Wirral Council, British Heart Foundation, Sefton Clinical Commissioning Groups.
- 39. Kearney, M., The Blood Pressure Optimisation Programme: Doing things differently to prevent heart attacks and strokes at scale, in The AHSN Network. 2022.
- 40. Medway Clinical Commissioning Group, *Improved identification of familial hypercholesterolaemia (FH) in primary care*. 2015, NICE.
- 41. Newcastle Upon Tyne Hospitals NHS Foundation Trust: *Enabling Allied Health Professionals to have Healthy Conversations*. 2018, NICE, *Behaviour Change*.
- 42. Fisk, M., N. Tuck, and A. Lang. *Podiatrists do prevention: increasing detection of atrial fibrillation with mobile ECG devices in community podiatry. Opportunity for spread and adoption?* [cited 2022; Available from: https://aftoolkit.co.uk/af-detection-in-gstt-podiatry-paper-for-podiatry-now/.
- 43. Welton, N.J., et al., *Screening strategies for atrial fibrillation: a systematic review and cost-effectiveness analysis.* Health Technol Assess, 2017. **21**(29): p. 1-236.
- 44. Lowres, N., et al., *Screening to identify unknown atrial fibrillation. A systematic review.* Thromb Haemost, 2013. **110**(2): p. 213-22.

Annual Report of the Director of Public Health, 2022

- 45. Katsoulis, M., *Identifying adults at high-risk for change in weight and BMI in England: a longitudinal, large-scale, population-based cohort study using electronic health records.* The Lancet. Diabetes & Endocrinology, 2021. **9**(10): p. 681-694.
- 46. Iyen, B., et al., Long-term body mass index changes in overweight and obese adults and the risk of heart failure, cardiovascular disease and mortality: a cohort study of over 260,000 adults in the UK. BMC Public Health, 2021. **21**(1): p. 576.
- 47. NHS England, *Health coaching: Implementation and Quality Summary Guide: Technical Annexes*. 2020.
- 48. An, S. and R. Song, Effects of health coaching on behavioral modification among adults with cardiovascular risk factors: Systematic review and meta-analysis. Patient Educ Couns, 2020. **103**(10): p. 2029-2038.

Appendix 1: Literature Review

Identification and management of cardiovascular long-term conditions in primary care

Available from: https://www.thurrock.gov.uk/public-health/other-public-health-reports

3 November 2022	ITEM: 12										
Health and Wellbeing Overview and Scrutiny Committee											
Adults, Housing and Health - Fee Strategy 2023/24	s and Charge	es Pricing									
Wards and communities affected:	Key Decision:										
All	Key										
Accountable Assistant Directors: Les Billing Social Care and Community Development	nam – Assistant D	irector Adult									
Accountable Directors: Ian Wake - Corporate	Director Adults, F	lousing and Health									
This report is public											

Executive Summary

This report specifically sets out the fees and charges in relation to services within the remit of this Overview and Scrutiny Committee.

Charges will take effect from the 1st of April 2023, unless otherwise stated. In preparing the proposed fees and charges, Directorates have worked within the charging framework and commercial principles set out in Section Three of this report. We have also taken into account the effect that the increase in interest rates and the cost-of-living crisis has had on the Local Economy and our services and the continued implications from Covid-19.

Further Director delegated authority will be sought via Cabinet to allow Fees and Charges to be varied within financial year in response to changes in government legislation, all other changes in year will be brought back to Cabinet via the Service Director for transparency.

The full list of proposed charges is detailed in Appendix 1, and the proposed deletion of current fees and charges are detailed in Appendix 2 to this report.

1. Recommendation(s)

1.1 That Health and Wellbeing Overview and Scrutiny Committee note and agree that a consultation should be completed for the proposals to revise fees and charges for Adult Social Care and Libraries.

1.2 That Health and Wellbeing Overview and Scrutiny Committee note that Director delegated authority will be sought from Cabinet to allow Fees and Charges to be varied within a financial year in response to legal or regulatory requirements.

2. Background

- 2.1 The report describes the fees and charges approach for the services within the remit of Health and Wellbeing Overview and Scrutiny Committee for 2023/24 and will set a platform for certain pricing principles moving forward into future financial years.
- 2.2 This fees and charges paper provides narrative for:
 - Residential and nursing care
 - Day Care
 - Supported accommodation
 - Libraries

3. Thurrock Charging Policy

- 3.1 The strategic ambition for Thurrock is to adopt a policy on fees and charges that ensures that all discretionary services will fully cost recover wherever possible.
- 3.2 For future years, while reviewing charges, Services will also consider the level of demand for the service, the market dynamics and how the charging policy helps to meet other service objectives.
- 3.3 Rather than a blanket increase across all service lines, when considering the pricing for 2023/24 some key questions are considered.
 - Where a tiered/premium pricing structure can be applied
 - How sensitive are customers to price (are there areas where a price freeze is relevant)
 - Consideration with regards to Covid-19 and the impact on fees and charges locally and nationally
 - What new charges might we want to introduce.
 - How Thurrock charges compare with neighbouring boroughs
 - Can charges be set to recover full costs.
 - How sensitive is demand to price
 - Statutory services may have discretionary elements that we can influence
 - Do we take deposits, charge cancellation fees, and charge an admin fee for duplicate services (e.g. lost certificates)?
- 3.4 Due to the nature of the services and service users, there is very limited scope for the creation of tiered service charges, as these services are provided under our statutory duties and responsibilities. Further, each service users' needs, and financial situation is assessed on an individual case basis and most charges are means tested within Adult Social Care.

3.5 The process to ensure that charges are fair and equitable within Adult Social care is as follows. When an individual is assessed under the Care Act 2014 and as a result of that assessment Adult Social Care provides care, a financial assessment takes place carried out by one of our Finance Assessment Officers. The assessment is to ascertain if the person will be required to make a financial contribution to the cost of their care and at what level that contribution will be.

The financial assessment is usually undertaken through a visit to the person at home an assessment form is completed detailing the person's financial circumstances, level of income and savings together with any other assets. The Finance Assessment Officer will also detail any Disability Related Expenditure (DRE) this is anything that is required as a result of the person's condition or care needs that helps or supports them within their daily life. The DRE is deducted from outgoings before the calculation regarding any contribution is undertaken. All our Finance Assessment Officers have national benefit training once a year to ensure they are up to date with benefit changes.

- 3.6 The key following points should be noted for 2023/24 fees and charges:
 - Blue Badge Application Fee This is a national maximum fee detailed in the Blue Badge Guidance. It is a legal requirement to charge no more than £10 per badge.
 - The internal service charges will be included within the consultation where they are not set through national guidance or contractual obligation.
 - The fees and charges for Libraries have been robustly reviewed and either remain the same or have slight increases, these are shown at Appendix 1. The area that will generate additional income is the provision of stationery. Residents have requested, whilst using libraries, that stationery is available when needed. This addition is a direct response to that request and will support both the community and the Library Service.

Please note that charges for placements are included for completeness in relation to service activities, but do not form part of the fees and charges budgetary line income as they are client contributions.

4. Proposals and Issues

- 4.1 The fees and charges for each service area within Health and Wellbeing have been reviewed and the main considerations are set out below:
 - Statutory Duties under the Care Act (2014)
 - Department of Health and Social Care (DHSC) guidance for residential care fees
 - The need to ensure vulnerable adults access services in a timely manner

- The Adult Social Care market remains fragile after the COVID-19 Global Pandemic which has accentuated this fragility
- The 3-year gradual increase in Charging for Domiciliary Care has been agreed and is currently being implemented to bring us to full cost
- The increase in interest rates and the cost-of-living crisis has had an effect on our Local Economy and our services.
- 4.2 To allow the Council services to better respond to changes in the commercial environment for fees and charges, the Director of the Service Area jointly with the agreement of Cabinet may vary service charges within the financial year due to commercial considerations.
 - This will allow service areas providing services on a traded basis, to vary their fees and charges to reflect commercial and operational considerations that impact the cost recoverability calculations.
 - Any changes to Fees and Charges due to commercial considerations will require consultation with, and agreement of, the relevant Portfolio Holder.
- 4.3 It should be noted that Adult Social Care currently externalises about 80% of its business activities into the independent sector using private, community and voluntary organisations.
- 4.4 In all areas of activity, be it residential care, nursing care, domiciliary care or supported accommodation, there is national acknowledgment of the financial pressure within the market.
- 4.5 Fees and Charges are either set as declared rates within local frameworks, individually negotiated or directed nationally.
- 4.6 In some cases, national guidance directs the level of charges, and individual contributions are set depending upon prescribed financial assessments, therefore full cost recovery is not always possible.
- 4.7 80% of services are commissioned within a commercial framework outside of the council, however there are a small number of fees and charges for services provided internally.

5. Reasons for Recommendation

5.1 The setting of appropriate fees and charges will enable the Council to generate essential income for the funding of Council services. The approval of reviewed fees and charges will also ensure that the Council is competitive with other service providers and neighbouring councils. The ability to vary charges within financial year will enable services to more flexible adapt to changing economic conditions.

5.2 The granting of delegated authority will only apply to legal or regulatory changes. If there is a need to alter fees during the financial year to enable the Council to better respond to commercial challenges, additional reports may be brought to Cabinet for approval.

6. Consultation (including Overview and Scrutiny, if applicable)

6.1 Consultations will be progressed where there is specific need and the results of any consultation shared with HOSC and Cabinet. However, with regard all other items, the proposals in this report do not affect any specific parts of the borough. Fees and charges are known to customers before they make use of the services they are buying.

7. Impact on corporate policies, priorities, performance, and community impact

7.1 The changes in these fees and charges may impact the community; however, it must be taken into consideration that these price rises include inflation, and no profit will be made on the running of these discretionary services.

8. Implications

8.1 Financial

Implications verified by: Jo Freeman

Finance Manager

The effect of any changes to fees and charges on individual income targets will be determined as part of the 2023-24 budget setting process in which Corporate Finance and service areas will review anticipated level of demand, fee increases, previous performance and potential associated costs. Covid-19 has significantly impacted the Authority's ability to achieve current income targets, and this will be taken into consideration when setting future targets.

The Council wide draft budget report will include the 2023-24 income targets across all directorates.

8.2 Legal

Implications verified by: Sarah Dawkins

Barrister (Consultant) on behalf of the Assistant Director of Law and Governance & Monitoring Officer

I confirm on behalf of the ADLGMO that this paper and the appendix attached has been read in full.

Fees and charges generally fall into three categories – Statutory, Regulatory and Discretionary. Statutory charges are set in statue and cannot be altered by law since the charges have been determined by Central government and all authorities will be applying the same charge.

Regulatory charges relate to services where, if the Council provides the service, it is obliged to set a fee which the Council can determine itself in accordance with a regulatory framework. Charges must be reasonable and must be applied across the borough.

Discretionary charges relate to services which the Council can provide if they choose to do so. This is a local policy decision. The Local Government Act 2003 gives the Council power to charge for discretionary services, with some limited exceptions. This may include charges for new and innovative services utilising the Council's general power of competence under section 1 of the Localism Act 2011.

The income from charges, taking one financial year with another, must not exceed the cost of provision. A clear and justifiable framework of principles should be followed in terms of deciding when to charge and how much, and the process for reviewing charges.

A service may wish to consider whether they may utilise this power to provide a service that may benefit residents, businesses, and other service users, meet the Council priorities, and generate income.

Decisions on setting charges and fees are subject to the Council's decision-making structures. Most charging decisions are the responsibility of Cabinet, where there are key decisions. Some fees are set by full Council. Accordingly, I confirm that there appears to be no external adverse legal implications arising for the Council from the proposed recommendations set out under Part 1 of this report.

8.3 **Diversity and Equality**

Implications verified by: Roxanne Scanlon

Community Engagement & Project Monitoring Officer

The Council is responsible for promoting equality of opportunity in the provision of services and employment as set out in the Equality Act 2010 and Public Sector Equality Duty. Decisions on setting charges and fees are subject to Community Equality Impact Assessment process and the Council's wider decision-making structures to determine impact on protected groups and related concessions that may be available.

8.4 Other implications (where significant) – i.e., Staff, Health Inequalities, Sustainability, Crime and Disorder or Impact on Looked After Children

None applicable

9. Background papers used in preparing the report (including their location on the Council's website or identification whether any are exempt or protected by copyright)

None

10. Appendices to the report

Appendix 1 – Schedule of Proposed Fees and Charges for 2023/24 Appendix 2 – Removed fees and charges 2023/24

Report Author:

Kelly Mcmillan

Business Development Manager



Ref. Name of Fee or Charge		2022/23 -				_	3/24 - Charges		Changes							Detail	
AHH1-CW Blue Badges - Application Fee	O			f 10.00		f Net Charge		f 10.0	Net Change VAT Amoun	t To	otal (£)	Total (%) 0.00%	S/D S	Status U	Direct.	O&S HWB	Owner Catherine Wilson
			_			f 40.00					_	0.00%		_			
AHH2-CW Concierge Charge - Extra Care (sheltered accommodation)	0							£ 40.0		- L	-		D	U	АНН	HWB	Catherine Wilson
AHH6-CW Pendant Alarms - Private Housing Tennant (per week)		Free of Charge £		Free of Charge				Free of Charg		- £	-	0.00%	D	U	АНН	HWB	Catherine Wilson
AHH7-CW Respite Care for Adults with Disabilities - per session	О		-	£ 20.00	0	£ 20.00		£ 20.0		- £	-	0.00%	D	U	AHH	HWB	Catherine Wilson
AHH8-CW Support service for Elizabeth Gardens per household	0	£ 40.00 £	-	£ 40.00	0	£ 40.00	£ -	£ 40.0	0 f - f	- £	-	0.00%	D	U	AHH	HWB	Catherine Wilson
AHH9-CW Transport - per Journey (these charges are for Thurrock Residents)	0	£ 2.00 £	-	£ 2.00	0	£ 2.00	£ -	£ 2.0	0 f - f	- £	-	0.00%	D	U	AHH	HWB	Catherine Wilson
AHH10-CW Client Contributions	О	individual £	-	individual	0	individual	£ -	individual financial	f - f	- £	-	0.00%	D	U	АНН	HWB	Catherine Wilson
AHH11-CW Deferred Payments	0	f 144.00 f	-	£ 144.00	0	£ 144.00	£ -	£ 144.0	0 £ - £	- £	-	0.00%	D	U	АНН	HWB	Catherine Wilson
AHH12-CW Domiciliary Care (per hour)	Е	£ 15.50 £	-	£ 15.50	E	£ 17.92	£ -	£ 17.9	2 £ 2.42 £	- £	2.42	15.61%	D	I	АНН	HWB	Catherine Wilson
AHH13-CW Direct Payments – PA Rate	Е	f 13.00 f	-	£ 13.00	E	f 13.00	£ -	£ 13.0	0 f - f	- £	-	0.00%	D	U	АНН	HWB	Catherine Wilson
AHH207-CW Direct Payments – Agnency Rate	Е	£ 15.50 £	-	£ 15.50	E	£ 17.92	£ -	£ 17.9	2 £ 2.42 £	- £	2.42	15.61%	D	ı	АНН	HWB	Catherine Wilson
Residential Accommodation Charges - Internally Provided Residential Care - Homes for Older people per week	0	£ 600.00 £	-	£ 600.00	0	£ 600.00	£ -	£ 600.0	0 £ - £	- £	-	0.00%	D	U	АНН	HWB	Catherine Wilson
AHH15-CW External spot Commissioned Residential Placement – Standard Residential per week	О	f 465.42 f	-	£ 465.42	0	£ 572.23	£ -	£ 572.2	3 f 106.81 f	- £	106.81	22.95%	D	ı	АНН	HWB	Catherine Wilson
AHH16-CW External spot Commissioned Residential Placement – Higher Dependency per week	О	£ 496.07 £	-	£ 496.07	0	£ 609.91	£ -	£ 609.9	1 £ 113.84 £	- £	113.84	22.95%	D	ı	АНН	HWB	Catherine Wilson
AHH17-CW External spot Commissioned - Nursing per week	О	£ 534.75 £	-	£ 534.75	0	£ 633.73	£ -	£ 633.7	3 £ 98.98 £	- £	98.98	18.51%	D	ı	АНН	HWB	Catherine Wilson
AHH18-CW External spot Commissioned - Dementia Care per week	0	f 520.83 f	-	£ 520.83	0	f 617.24	£ -	£ 617.2	4 f 96.41 f	- £	96.41	18.51%	D	ı	АНН	HWB	Catherine Wilson
AHH209-CW External spot Commissioned - High Needs Dementia per week					0	f 646.63	£ -	£ 646.6	3 £ 646.63 £	- £	646.63	0.00%	D	N	АНН	HWB	Catherine Wilson
AHH19-CW Additional spot Commissioned Services - Full Cost Recovery	0	Full Cost £	-	Full Cost	0	Full Cost	f -	Full Cost	f - f	- f	-	0.00%	D	U	АНН	HWB	Catherine Wilson
AHH20-CW Interim bed - Collins House per week	0			f 465.42		f 572.23	- -	£ 572.2	3 £ 106.81 £	- f	106.81	22.95%	D	ı	АНН	HWB	Catherine Wilson
AHH21-CW Reablement bed per week	0	Exempt (up to		Exempt (up to		Exempt (up to		Exempt (up t			100.01	0.00%	D	U	AHH	HWB	Catherine Wilson
		6 weeks)	-	6 weeks)		6 weeks)		6 weeks)		- L	-						
AHH22-CW Charge for Attendance at Day Centres - per Session	0	£ 10.00 £	-	£ 10.00		£ 10.00		£ 10.0		- £	-	0.00%	D	U	АНН	HWB	Catherine Wilson
AHH198-NS Cultural Services - Lost membership card replacement - Adults					0	£ 2.50		£ 2.5		- £	2.50	0.00%	D	N	АНН	HWB	Natalie Smith
AHH208-NS Cultural Services - Lost membership card replacement - Children					0	£ 2.00	£ -	£ 2.0	0 £ 2.00 £	- £	2.00	0.00%	D	N	AHH	HWB	Natalie Smith
Cultural Services - Catalogue Requests - Requests from Library catalogue	0	Free of Charge £	-	Free of Charge	0	Free of Charge	£ -	Free of Charg	e f - f	- £	-	0.00%	D	U	АНН	HWB	Natalie Smith
Cultural Services - Catalogue Requests - Requests from Library catalogues outside the Library Consortium	0	f 7.65 f	-	£ 7.69	0	£ 8.00	£ -	£ 8.0	0 £ 0.35 £	- £	0.35	4.58%	D	ı	АНН	HWB	Natalie Smith
AHH96-NS Cultural Services - Catalogue Requests - Requests from the British Library	0	£ 24.25 £	-	£ 24.25	0	£ 24.25	£ -	£ 24.2	5 f - f	- £	-	0.00%	D	U	АНН	HWB	Natalie Smith
AHH97-NS Cultural Services - Catalogue Requests - British Library lending renewals	О	£ 5.30 £	-	£ 5.30	0	£ 5.30	£ -	£ 5.3	0 £ - £	- £	-	0.00%	D	U	АНН	HWB	Natalie Smith
New - Damaged and Lost items – Current value minus 10% reduction per year from date of purchase to a maximum of 50% of the value. Not applicable to Children's board books and picture books					0	Value minus 10% per year	£ -	Value minus 10% per year	+	- £	-	0.00%	D	N	АНН	HWB	Natalie Smith
AHH105-NS Cultural Services - DVD - Children's DVD Hire - Each item/ week	О	£ 1.00 £	-	£ 1.00	0	£ 1.00	£ -	£ 1.0	0 f - f	- £	-	0.00%	D	U	АНН	HWB	Natalie Smith
AHH106-NS Cultural Services - DVD - Children's DVD Hire - Maximum charge - 8 weeks	О	£ 8.00 £	-	£ 8.00	0	£ 8.00	£ -	£ 8.0	0 £ - £	- £	-	0.00%	D	U	АНН	HWB	Natalie Smith
AHH107-NS Cultural Services - DVD - Children's DVD Hire - Overdue: item/ week	О	f 1.00 f	-	£ 1.00	0	£ 1.00	£ -	£ 1.0	0 f - f	- £	-	0.00%	D	U	АНН	HWB	Natalie Smith
AHH108-NS Cultural Services - DVD - Non Fiction DVD Hire - Each item/ week	О	£ 1.00 £	-	£ 1.00	0	£ 1.00	£ -	£ 1.0	0 £ - £	- £	-	0.00%	D	U	АНН	HWB	Natalie Smith
AHH109-NS Cultural Services - DVD - Non Fiction DVD Hire - Maximum charge - 8 weeks	О	£ 8.00 £	-	£ 8.00	0	£ 8.00	£ -	£ 8.0	0 £ - £	- £	-	0.00%	D	U	АНН	HWB	Natalie Smith
AHH110-NS Cultural Services - DVD - Non Fiction DVD Hire - Overdue: item/ week	0	f 1.00 f	-	£ 1.00	0	£ 1.00	£ -	£ 1.0	0 f - f	- £	-	0.00%	D	U	АНН	HWB	Natalie Smith
AHH111-NS Cultural Services - DVD - TV and Feature Films Hire - Each item/ week	0		_		0 0				0 £ - £	- f	_	0.00%	D	U		HWB	Natalie Smith
Carcarar Corvices DVD TV and reactive rimis rine Lacif Reiny week		1.00	_	1.00		1.00		_ 1.0		_		0.0070			7 (1111	11440	. vacane simen

AHH112-NS Cultural Services - DVD - TV and Feature Films Hire - Maximum charge - 8 weeks																				
Caltarar Services DVD IV and reature rillis rille - Waxiinuin Charge - o weeks	0	£ 8.00	£	- £	8.00	0	£ 8.00	£ -	£	8.00	f - f	-	£	-	0.00%	D	U	АНН	HWB	Natalie Smith
Cultural Services - DVD - TV and Feature Films Hire - Overdue: item/ week	O :	£ 1.00	£	- £	1.00	0	£ 1.00	£ -	£	1.00	£ - £	-	£	-	0.00%	D	U	АНН	HWB	Natalie Smith
AHH114-NS Cultural Services - Libraries - Fines - Books - Day 1	0	£ 0.20	£	- £	0.20	0	£ 0.25	£ -	£	0.25	£ 0.05 £	-	£	0.05	25.00%	D	ı	АНН	HWB	Natalie Smith
Cultural Services - Libraries - Fines - Books - Day 2	O 1	£ 0.40	£	- £	0.40	0	£ 0.50	£ -	£	0.50	£ 0.10 £	-	£	0.10	25.00%	D	I	АНН	HWB	Natalie Smith
AHH116-NS Cultural Services - Libraries - Fines - Books - Day 3	O 1	£ 0.60	£	- £	0.60	0	£ 0.75	£ -	£	0.75	£ 0.15 £	-	£	0.15	25.00%	D	I	АНН	HWB	Natalie Smith
AHH117-NS Cultural Services - Libraries - Fines - Books - Day 4	O 1	£ 0.80	£	- £	0.80	0	£ 1.00	£ -	£	1.00	£ 0.20 £	-	£	0.20	25.00%	D	I	АНН	HWB	Natalie Smith
Cultural Services - Libraries - Fines - Books - Day 5	0	£ 1.00	£	- £	1.00	0	£ 1.25	£ -	£	1.25	£ 0.25 £	-	£	0.25	25.00%	D	I	АНН	HWB	Natalie Smith
Cultural Services - Libraries - Fines - Books - Day 6	O :	f 1.20	£	- £	1.20	0	£ 1.50	£ -	£	1.50	f 0.30 f	-	£	0.30	25.00%	D	ı	АНН	HWB	Natalie Smith
Cultural Services - Libraries - Fines - Books - Day 7	O :	£ 1.40	£	- £	1.40	0	£ 1.75	£ -	£	1.75	£ 0.35 £	-	£	0.35	25.00%	D	I	АНН	HWB	Natalie Smith
Cultural Services - Libraries - Fines - per week after the first week	0	£ 1.40	£	- £	1.40	0	£ 1.75	£ -	£	1.75	£ 0.35 £	-	£	0.35	25.00%	D	I	АНН	HWB	Natalie Smith
Cultural Services - Libraries - Fines - Books - Maximum Charge (8 weeks)	0	£ 11.20	£	- £	11.20	0	£ 14.00	£ -	£	14.00	£ 2.80 £	-	£	2.80	25.00%	D	I	АНН	HWB	Natalie Smith
Cultural Services - Libraries - Language Courses - Multiple sets for 12 weeks	0	£ 3.60	£	- £	3.60	0	£ 3.60	£ -	£	3.60	£ - £	-	£	-	0.00%	D	U	АНН	HWB	Natalie Smith
Cultural Services - Libraries - Language Courses - Single item for 3 weeks	0	£ 1.50	£	- £	1.50	0	£ 1.50	£ -	£	1.50	f - f	_	£	-	0.00%	D	U	АНН	HWB	Natalie Smith
Cultural Services - Libraries - Recorded Sound - All spoken word for children (CD)	0	Free of Charge	£	- Fi	ree of Charge	0	Free of Charge	£ -	Free o	of Charge	£ - £	-	£	-	0.00%	D	U	АНН	HWB	Natalie Smith
Cultural Services - Libraries - Recorded Sound - Compact Disc Hire - 1 week loan	0	£ 1.15	£	- £	1.15	0	£ 1.15	£ -	£	1.15	£ - £	-	£	-	0.00%	D	U	АНН	HWB	Natalie Smith
Cultural Services - Libraries - Recorded Sound - Spoken Word on CD - 3 week loan - 1 to 3 discs	0	£ 3.05	£	- £	3.05	0	£ 3.05	£ -	£	3.05	£ - £	-	£	-	0.00%	D	U	АНН	HWB	Natalie Smith
Cultural Services - Libraries - Recorded Sound - Spoken Word on CD - 3 week loan - 4 or more discs	0	£ 3.05	£	- £	3.05	0	£ 3.05	£ -	£	3.05	£ - £	-	£	-	0.00%	D	U	АНН	HWB	Natalie Smith
H129-NS Cultural Services - Computer Printouts - B&W (per page/ side)	S	£ 0.25	£	0.05 £	0.30	S	£ 0.25	£ 0.05	£	0.30	£ - £	-	£	-	0.00%	D	U	АНН	HWB	Natalie Smith
Cultural Services - Computer Printouts - Colour (per page/ side)						S	£ 0.42	£ 0.08	£	0.50	£ 0.42 £	0.08	£	0.50	0.00%	D	N	АНН	HWB	Natalie Smith
Cultural Services - Computer Printouts - Printing from the microfilm reader - B&W																				
						S	£ 0.25	£ 0.05	£	0.30	f 0.25 f	0.05	£	0.30	0.00%	D	N	AHH	HWB	Natalie Smith
Cultural Services - Computer Printouts - Wifi access free of charge - Printing prices apply						S	£ 0.25 Standard Printing Fees	£ 0.05	Sta	0.30 andard ing Fees	f 0.25 f f - f	0.05		0.30	0.00%	D D	N N	АНН	HWB	Natalie Smith Natalie Smith
Cultural Services - Music sets and Play sets - Music set hire (Obtained through Essex CC) - Chamber music	0	Essex CC	£	-	Essex CC	s s o	Standard	£ 0.05 £ -	Sta Print	andard	f 0.25 f f - f f - f	-				D D D	N N U			
Cultural Services - Music sets and Play sets - Music set hire (Obtained through Essex CC) - Chamber music (3 or more parts)	0	Essex CC Essex CC	£	-	Essex CC	s s o	Standard Printing Fees	£ 0.05 £ - £ -	Sta Print Ess	andard ing Fees	£ 0.25 £ £ £ - £ £ £ - £	-	£	0.30 - - -	0.00%	D D D	N N U	АНН	HWB	Natalie Smith
Cultural Services - Music sets and Play sets - Music set hire (Obtained through Essex CC) - Chamber music (3 or more parts) Cultural Services - Music sets and Play sets - Music set hire (Obtained through Essex CC) - Orchestral set Cultural Services - Music sets and Play sets - Music set hire (Obtained through Essex CC) - Play sets hire	0 0		£ £	-		S S O O O	Standard Printing Fees Essex CC	£ 0.05 £ - £ - £ -	Sta Print Ess Ess	andard ing Fees sex CC	£ 0.25 £ £ £ - £ £ £ - £ £ £ - £	-	£		0.00%	D D D D		АНН	HWB	Natalie Smith Natalie Smith
(3 or more parts) HH131-NS Cultural Services - Music sets and Play sets - Music set hire (Obtained through Essex CC) - Orchestral set Cultural Services - Music sets and Play sets - Music set hire (Obtained through Essex CC) - Play sets hire	0 0	Essex CC	£ £ £	- - -	Essex CC	S 0 0	Standard Printing Fees Essex CC Essex CC	£ 0.05 £ - £ - £ -	Sta Printi Ess Ess	andard ing Fees sex CC sex CC	f - f f - f	-	£		0.00% 0.00% 0.00%	D D D D D		АНН АНН АНН	HWB HWB	Natalie Smith Natalie Smith Natalie Smith
Cultural Services - Music sets and Play sets - Music set hire (Obtained through Essex CC) - Chamber music (3 or more parts) Cultural Services - Music sets and Play sets - Music set hire (Obtained through Essex CC) - Orchestral set Cultural Services - Music sets and Play sets - Music set hire (Obtained through Essex CC) - Play sets hire (3-15 copies)	0 0	Essex CC Essex CC	f f f	- - - -	Essex CC Essex CC	S 0 0	Standard Printing Fees Essex CC Essex CC Essex CC	£ 0.05 £ - £ - £ - £ -	Sta Print Ess Ess Ess	andard ing Fees sex CC sex CC	f - f f - f	-	£		0.00% 0.00% 0.00%	D D D D D D		АНН АНН АНН	HWB HWB HWB	Natalie Smith Natalie Smith Natalie Smith Natalie Smith
Cultural Services - Music sets and Play sets - Music set hire (Obtained through Essex CC) - Chamber music (3 or more parts) Cultural Services - Music sets and Play sets - Music set hire (Obtained through Essex CC) - Orchestral set Cultural Services - Music sets and Play sets - Music set hire (Obtained through Essex CC) - Play sets hire (3-15 copies) Cultural Services - Music sets and Play sets - Music set hire (Obtained through Essex CC) - Sheets (per set) Cultural Services - Music sets and Play sets - Music set hire (Obtained through Essex CC) - Vocal Scores (per item)	0 0	Essex CC Essex CC	f f f f	0.17 £	Essex CC Essex CC	S 0 0	Standard Printing Fees Essex CC Essex CC Essex CC Essex CC	£ 0.05 £ - £ - £ - £ - £ -	Sta Print Ess Ess Ess	andard ing Fees sex CC sex CC sex CC	f - f f - f f - f f - f f - f f - f f - f f - f	- - - -	£	0.30 - - - - -	0.00% 0.00% 0.00% 0.00%	D D D D D D D		АНН АНН АНН АНН	HWB HWB HWB	Natalie Smith Natalie Smith Natalie Smith Natalie Smith Natalie Smith
Cultural Services - Music sets and Play sets - Music set hire (Obtained through Essex CC) - Chamber music (3 or more parts) Cultural Services - Music sets and Play sets - Music set hire (Obtained through Essex CC) - Orchestral set Cultural Services - Music sets and Play sets - Music set hire (Obtained through Essex CC) - Play sets hire (3-15 copies) Cultural Services - Music sets and Play sets - Music set hire (Obtained through Essex CC) - Sheets (per set) Cultural Services - Music sets and Play sets - Music set hire (Obtained through Essex CC) - Sheets (per set) Cultural Services - Music sets and Play sets - Music set hire (Obtained through Essex CC) - Vocal Scores (per item) Cultural Services - Photocopiers - Single copy A3 size - Colour	0 0 0 0 s	Essex CC Essex CC Essex CC		0.17 £	Essex CC Essex CC Essex CC 1.00	S O O S S	Standard Printing Fees Essex CC Essex CC Essex CC Essex CC Essex CC 0.83	f - f - f - f - f - f - f - f - f - f -	Sta Printi Ess Ess Ess	andard ing Fees sex CC sex CC sex CC sex CC	f - f f - f f - f f - f f - f f - f f - f f - f f - f f - f	- - - -	f f f f	0.30 - - - - - -	0.00% 0.00% 0.00% 0.00% 0.00%	D D D D D D D D		АНН АНН АНН АНН	HWB HWB HWB	Natalie Smith Natalie Smith Natalie Smith Natalie Smith Natalie Smith Natalie Smith
Cultural Services - Music sets and Play sets - Music set hire (Obtained through Essex CC) - Chamber music (3 or more parts) Cultural Services - Music sets and Play sets - Music set hire (Obtained through Essex CC) - Orchestral set Cultural Services - Music sets and Play sets - Music set hire (Obtained through Essex CC) - Play sets hire (3-15 copies) Cultural Services - Music sets and Play sets - Music set hire (Obtained through Essex CC) - Sheets (per set) Cultural Services - Music sets and Play sets - Music set hire (Obtained through Essex CC) - Vocal Scores (per item) Cultural Services - Photocopiers - Single copy A3 size - Colour Cultural Services - Photocopiers - Single copy A3 size - Monochrome	O O S S	Essex CC Essex CC Essex CC Essex CC Essex CC	£		Essex CC Essex CC Essex CC 1.00	S O O S S S	Standard Printing Fees Essex CC Essex CC Essex CC Essex CC Essex CC 0.83	f - f - f - f - f - f - f - f - f - f -	Sta Printi Ess Ess Ess Ess	andard ing Fees sex CC sex CC sex CC sex CC 1.00	f - f f - f f - f f - f f - f f - f f - f f - f f - f f - f f - f	- - - -	f f f f f	0.30	0.00% 0.00% 0.00% 0.00% 0.00% 0.00%	D D D D D D D D D		АНН АНН АНН АНН АНН	HWB HWB HWB HWB	Natalie Smith Natalie Smith Natalie Smith Natalie Smith Natalie Smith Natalie Smith
Cultural Services - Music sets and Play sets - Music set hire (Obtained through Essex CC) - Chamber music (3 or more parts) Cultural Services - Music sets and Play sets - Music set hire (Obtained through Essex CC) - Orchestral set Cultural Services - Music sets and Play sets - Music set hire (Obtained through Essex CC) - Play sets hire (3-15 copies) Cultural Services - Music sets and Play sets - Music set hire (Obtained through Essex CC) - Sheets (per set) Cultural Services - Music sets and Play sets - Music set hire (Obtained through Essex CC) - Sheets (per set) Cultural Services - Music sets and Play sets - Music set hire (Obtained through Essex CC) - Vocal Scores (per item) Cultural Services - Photocopiers - Single copy A3 size - Colour Cultural Services - Photocopiers - Single copy A3 size - Monochrome Cultural Services - Photocopiers - Single copy A4 size - Colour	O O O S S S S	Essex CC Essex CC Essex CC CONTRACTOR OF THE CO	£	0.05 £	Essex CC Essex CC Essex CC 1.00 0.30	S O O S S S	Standard Printing Fees Essex CC Essex CC Essex CC Essex CC Essex CC f 0.83 f 0.25 f 0.42	f - f - f - f - f - f - f - f - f - f -	Sta Printi Ess Ess Ess £	andard ing Fees sex CC sex CC sex CC sex CC 1.00 0.30	f - f f - f f - f f - f f - f f - f f - f f - f f - f f - f f - f f - f	- - - - -	f f f f f	0.30	0.00% 0.00% 0.00% 0.00% 0.00% 0.00%	D D D D D D D D D D D D	U U U U	АНН АНН АНН АНН АНН АНН АНН	HWB HWB HWB HWB HWB	Natalie Smith
Cultural Services - Music sets and Play sets - Music set hire (Obtained through Essex CC) - Chamber music (3 or more parts) Cultural Services - Music sets and Play sets - Music set hire (Obtained through Essex CC) - Orchestral set Cultural Services - Music sets and Play sets - Music set hire (Obtained through Essex CC) - Play sets hire (3-15 copies) Cultural Services - Music sets and Play sets - Music set hire (Obtained through Essex CC) - Sheets (per set) Cultural Services - Music sets and Play sets - Music set hire (Obtained through Essex CC) - Vocal Scores (per item) Cultural Services - Photocopiers - Single copy A3 size - Colour Cultural Services - Photocopiers - Single copy A4 size - Colour Cultural Services - Photocopiers - Single copy A4 size - Colour Cultural Services - Photocopiers - Single copy A4 size - Colour Cultural Services - Photocopiers - Single copy A4 size - Monochrome	O O O S S S S S S S S S S S S S S S S S	Essex CC Essex CC Essex CC £ 0.83 £ 0.25 £ 0.42 £ 0.13	£ £	0.05 £	Essex CC Essex CC Essex CC 1.00 0.30 0.50	S O O S S S	Standard Printing Fees Essex CC Essex CC Essex CC Essex CC Essex CC f 0.83 f 0.25 f 0.42	f - f - f - f - f - f - f - f - f - f -	Sta Printi Ess Ess Ess £	andard ing Fees sex CC sex CC sex CC 1.00 0.30 0.50	f - f f - f f - f f - f f - f f - f f - f f - f f - f f - f f - f f - f f - f	- - - - -	f f f f f f f	0.30	0.00% 0.00% 0.00% 0.00% 0.00% 0.00% 0.00%	D D D D D D D D D D D D D D	U U U U	АНН АНН АНН АНН АНН АНН АНН АНН	HWB HWB HWB HWB HWB HWB	Natalie Smith
Cultural Services - Music sets and Play sets - Music set hire (Obtained through Essex CC) - Chamber music (3 or more parts) H131-NS Cultural Services - Music sets and Play sets - Music set hire (Obtained through Essex CC) - Orchestral set Cultural Services - Music sets and Play sets - Music set hire (Obtained through Essex CC) - Play sets hire (3-15 copies) Cultural Services - Music sets and Play sets - Music set hire (Obtained through Essex CC) - Sheets (per set) Cultural Services - Music sets and Play sets - Music set hire (Obtained through Essex CC) - Sheets (per set) Cultural Services - Music sets and Play sets - Music set hire (Obtained through Essex CC) - Vocal Scores (per item) Cultural Services - Photocopiers - Single copy A3 size - Colour H136-NS Cultural Services - Photocopiers - Single copy A3 size - Monochrome H137-NS Cultural Services - Photocopiers - Single copy A4 size - Colour Cultural Services - Photocopiers - Single copy A4 size - Monochrome Cultural Services - Photocopiers - Single copy A4 size - Monochrome Cultural Services - Photocopiers - Single copy A4 size - Monochrome Cultural Services - Photocopiers - Single copy A4 size - Monochrome Cultural Services - Photocopiers - Single copy A4 size - Monochrome	O O O O S S S S S S S S S S S S S S S S	Essex CC Essex CC Essex CC £ 0.83 £ 0.25 £ 0.42 £ 0.13	£ £	0.05 £ 0.08 £ 0.02 £	Essex CC Essex CC Essex CC 1.00 0.30 0.50 0.15	S O O O S S S S	Standard Printing Fees Essex CC Essex CC Essex CC Essex CC Essex CC f 0.83 f 0.25 f 0.42 f 0.13	f - f - f - f - f - f - f - f - f - f -	Sta Printi Ess Ess Ess £ £	andard ing Fees sex CC sex CC sex CC 1.00 0.30 0.50 0.15	f - f f - f f - f f - f f - f f - f f - f f - f f - f f - f f - f f - f f - f f - f	- - - - - -	f f f f f f f	0.30	0.00% 0.00% 0.00% 0.00% 0.00% 0.00% 0.00% 0.00%	D D D D D D D D D D D D D D D D D D	U U U U	АНН АНН АНН АНН АНН АНН АНН АНН АНН	HWB HWB HWB HWB HWB HWB	Natalie Smith
Cultural Services - Music sets and Play sets - Music set hire (Obtained through Essex CC) - Chamber music (3 or more parts) Cultural Services - Music sets and Play sets - Music set hire (Obtained through Essex CC) - Orchestral set (3-15 copies) Cultural Services - Music sets and Play sets - Music set hire (Obtained through Essex CC) - Play sets hire (3-15 copies) Cultural Services - Music sets and Play sets - Music set hire (Obtained through Essex CC) - Sheets (per set) Cultural Services - Music sets and Play sets - Music set hire (Obtained through Essex CC) - Vocal Scores (per item) Cultural Services - Photocopiers - Single copy A3 size - Colour Cultural Services - Photocopiers - Single copy A3 size - Monochrome Cultural Services - Photocopiers - Single copy A4 size - Colour Cultural Services - Photocopiers - Single copy A4 size - Monochrome Cultural Services - Photocopiers - Single copy A4 size - Monochrome Cultural Services - Photocopiers - Single copy A4 size - Monochrome Cultural Services - Photocopiers - Songle copy A4 size - Monochrome Cultural Services - Photocopiers - Songle copy A4 size - Monochrome Cultural Services - Photocopiers - Songle copy A4 size - Monochrome Cultural Services - Photocopiers - Songle copy A4 size - Monochrome Cultural Services - Photocopiers - Songle copy A4 size - Monochrome Cultural Services - Photocopiers - Songle copy A4 size - Monochrome Only - A3 Cultural Services - Photocopiers - Songle copy A4 size - Monochrome Only - A4	O O O O S S S S S S S S S S S S S S S S	Essex CC Essex CC Essex CC C	£ £ £	0.05 £ 0.08 £ 0.02 £ 0.03 £	Essex CC Essex CC Essex CC 1.00 0.30 0.50 0.15 0.20 0.10	S O O O S S S S	Standard Printing Fees Essex CC Essex CC Essex CC Essex CC 6 0.83 6 0.25 6 0.42 6 0.13 6 0.17	£ - £ - £ - £ - £ - £ 0.17 £ 0.05 £ 0.08 £ 0.02	Ess Ess Ess Ess £	andard ing Fees sex CC sex CC sex CC 1.00 0.30 0.50 0.15	f - f f - f f - f f - f f - f f - f f - f f - f f - f f - f f - f f - f f - f f - f f - f f - f	- - - - - -	£ £ £ £ £ £ £ £ £	0.30	0.00% 0.00% 0.00% 0.00% 0.00% 0.00% 0.00% 0.00% 0.00%	D D D D D D D D D D D D D D D D D D D	U U U U	АНН АНН АНН АНН АНН АНН АНН АНН АНН	HWB HWB HWB HWB HWB HWB HWB	Natalie Smith
Cultural Services - Music sets and Play sets - Music set hire (Obtained through Essex CC) - Chamber music (3 or more parts) Cultural Services - Music sets and Play sets - Music set hire (Obtained through Essex CC) - Orchestral set (3-15 copies) Cultural Services - Music sets and Play sets - Music set hire (Obtained through Essex CC) - Play sets hire (3-15 copies) Cultural Services - Music sets and Play sets - Music set hire (Obtained through Essex CC) - Sheets (per set) Cultural Services - Music sets and Play sets - Music set hire (Obtained through Essex CC) - Sheets (per set) Cultural Services - Music sets and Play sets - Music set hire (Obtained through Essex CC) - Vocal Scores (per item) Cultural Services - Photocopiers - Single copy A3 size - Colour Cultural Services - Photocopiers - Single copy A4 size - Monochrome Cultural Services - Photocopiers - Single copy A4 size - Monochrome Cultural Services - Photocopiers - Single copy A4 size - Monochrome Cultural Services - Photocopiers - Single copy A4 size - Monochrome Cultural Services - Photocopiers - 50+ Copies (price per copy) - Monochrome Only - A3 H139-NS Cultural Services - Photocopiers - 50+ Copies (price per copy) - Monochrome only - A4 Cultural Services - Photocopiers - 50+ Copies (price per copy) - Colour - A3	O O O O O S S S S S S S S S S S S S S S	Essex CC Essex CC Essex CC 6 0.83 6 0.25 6 0.42 6 0.13 6 0.17 6 0.08	£ £ £ £	0.05 £ 0.08 £ 0.02 £ 0.03 £	Essex CC Essex CC Essex CC 1.00 0.30 0.50 0.15 0.20 0.10	S O O O S S S S	Standard Printing Fees Essex CC Essex CC Essex CC Essex CC f 0.83 f 0.25 f 0.42 f 0.13 f 0.17 f 0.08	f - f - f - f - f - f - f - f - f - f -	Sta Printi Ess Ess Ess £ £ £	andard ing Fees sex CC sex CC sex CC 1.00 0.30 0.50 0.15 0.20 0.10	f - f f f - f f f - f f f - f f f - f f f - f f f - f f f - f f - f f f - f f - f f - f f - f	- - - - - -	£ £ £ £ £ £ £ £ £	0.30	0.00% 0.00% 0.00% 0.00% 0.00% 0.00% 0.00% 0.00% 0.00%	D D D D D D D D D D D D D D D D D D D	U U U U	АНН	HWB HWB HWB HWB HWB HWB HWB	Natalie Smith
Cultural Services - Music sets and Play sets - Music set hire (Obtained through Essex CC) - Chamber music (3 or more parts) Cultural Services - Music sets and Play sets - Music set hire (Obtained through Essex CC) - Orchestral set (3-15 copies) Cultural Services - Music sets and Play sets - Music set hire (Obtained through Essex CC) - Play sets hire (3-15 copies) Cultural Services - Music sets and Play sets - Music set hire (Obtained through Essex CC) - Sheets (per set) Cultural Services - Music sets and Play sets - Music set hire (Obtained through Essex CC) - Vocal Scores (per item) Cultural Services - Photocopiers - Single copy A3 size - Colour Cultural Services - Photocopiers - Single copy A3 size - Monochrome Cultural Services - Photocopiers - Single copy A4 size - Colour Cultural Services - Photocopiers - Single copy A4 size - Monochrome Cultural Services - Photocopiers - Single copy A4 size - Monochrome Cultural Services - Photocopiers - Songle copy A4 size - Monochrome Cultural Services - Photocopiers - 50+ Copies (price per copy) - Monochrome Only - A3 Cultural Services - Photocopiers - 50+ Copies (price per copy) - Monochrome only - A4 Cultural Services - Photocopiers - 50+ Copies (price per copy) - Colour - A3	O O O O O O O O O O O O O O O O O O O	Essex CC Essex CC Essex CC Essex CC £ 0.83 £ 0.25 £ 0.42 £ 0.13 £ 0.17 £ 0.08 £ 0.67	£ £ £ £	0.05 £ 0.08 £ 0.02 £ 0.03 £ 0.02 £ 0.13 £	Essex CC Essex CC Essex CC 1.00 0.30 0.50 0.15 0.20 0.10 0.80	S O O O S S S S	Standard Printing Fees Essex CC Essex CC Essex CC Essex CC 6 0.83 6 0.25 6 0.42 6 0.13 6 0.17 6 0.08	f - f - f - f - f - f - f - f - f - f -	Sta Printi Ess Ess Ess £ £ £	andard ing Fees sex CC sex CC sex CC 1.00 0.30 0.50 0.15 0.20 0.10 0.80	f - f f f - f f f - f f f - f f f - f f f - f f f - f f f - f f - f f f - f f - f f - f f - f	- - - - - - - - -	£ £ £ £ £ £ £ £ £	0.30	0.00% 0.00% 0.00% 0.00% 0.00% 0.00% 0.00% 0.00% 0.00% 0.00%	D D D D D D D D D D D D D D D D D D D	U U U U	АНН АНН	HWB HWB HWB HWB HWB HWB HWB HWB	Natalie Smith Natalie Smith

												,								
Cultural Services - Premises Hire - Outside Opening Hours - Hire of complete building requiring opening - Statutory and Political Parties	Z	£ 30.50 £	-	£ 3	0.50 Z	£	£ 41.00	£ -	£ 41.0	00	f 10.50 f	-	£	10.50	34.43%	D	ı	АНН	HWB	Natalie Smith
Cultural Services - Premises Hire - Outside Opening Hours - Hire of complete building requiring opening - Voluntary Sector	Z	£ 30.50 £	-	£ 3	0.50 Z	£	£ 41.00	£ -	£ 41.0	00	£ 10.50 £	-	£	10.50	34.43%	D	ı	АНН	HWB	Natalie Smith
Cultural Services - Premises Hire - Outside Opening Hours - Hire of complete building (with registered key holder) - Statutory and Political Parties	Z	£ 25.50 £	-	£ 2	5.50 Z	. f	£ 25.50	£ -	£ 25.	50 f	£ - £	-	£	-	0.00%	D	U	АНН	HWB	Natalie Smith
Cultural Services - Premises Hire - Outside Opening Hours - Hire of complete building (with registered key holder) - Voluntary Sector	Z	£ 20.25 £	-	£ 2	0.25 Z	. £	£ 20.25	£ -	£ 20.	25 f	£ - £	-	£	-	0.00%	D	U	АНН	HWB	Natalie Smith
Cultural Services - Premises Hire - During Opening Hours - Hire of meeting rooms seating over 30 people Commercial Organisations	- Z	£ 41.00 £	-	£ 4	1.00 Z	. £	£ 35.75	£ -	£ 35.	75 f	£ 5.25 £	-	-£	5.25	-12.80%	D	D	АНН	HWB	Natalie Smith
Cultural Services - Premises Hire - During Opening Hours - Hire of meeting rooms seating over 30 people Statutory and Political Parties	- z	£ 30.50 £	-	£ 3	0.50 Z	£	£ 30.50	£ -	£ 30.	50 f	£ - £	-	£	-	0.00%	D	U	АНН	HWB	Natalie Smith
Cultural Services - Premises Hire - During Opening Hours - Hire of meeting rooms seating over 30 people Voluntary Sector	Z	£ 25.50 £	-	£ 2.	5.50 Z	í f	£ 25.50	£ -	£ 25.	50 1	£ - £	-	£	-	0.00%	D	U	АНН	HWB	Natalie Smith
Cultural Services - Premises Hire - During Opening Hours - Hire of meeting rooms seating over 30 people General Public	-				Z	. £	£ 35.75	£ -	£ 35.	75 f	£ 35.75 £	-	£	35.75	0.00%	D	N	АНН	HWB	Natalie Smith
Cultural Services - Premises Hire - During Opening Hours - Hire of meeting rooms seating under 30 people - Commercial Organisations	Z	£ 20.25 £	-	£ 2	0.25 Z	. £	£ 20.25	£ -	£ 20.	25 f	£ - £	-	£	-	0.00%	D	U	АНН	HWB	Natalie Smith
Cultural Services - Premises Hire - During Opening Hours - Hire of meeting rooms seating under 30 people - Statutory and Political Parties	Z	£ 15.25 £	-	£ 1	5.25 Z	. £	£ 15.25	£ -	£ 15.	25 f	£ - £	-	£	-	0.00%	D	U	АНН	HWB	Natalie Smith
Cultural Services - Premises Hire - During Opening Hours - Hire of meeting rooms seating 5 - 30 people - Voluntary Sector	Z	f 10.25 f	-	£ 1	0.25 Z	. £	£ 10.25	£ -	£ 10.	25 f	£ - £	-	£	-	0.00%	D	U	АНН	HWB	Natalie Smith
Cultural Services - Premises Hire - During Opening Hours - Hire of meeting rooms seating 5 - 30 people - General Public					Z	í f	£ 20.25	£ -	£ 20.	25 f	£ 20.25 £	-	£	20.25	0.00%	D	N	АНН	HWB	Natalie Smith
Cultural Services - Premises Hire - During Opening Hours - Hire of meeting rooms seating up to 4 people Commercial Organisations	Z	f 10.25 f	-	£ 1	0.25 Z	í f	£ 10.25	£ -	£ 10.	25	£ - £	-	£	-	0.00%	D	U	АНН	HWB	Natalie Smith
Cultural Services - Premises Hire - During Opening Hours - Hire of meeting rooms seating up to 4 people Statutory and Political Parties	Z	f 10.25 f	-	£ 1	0.25 Z	£	£ 7.50	£ -	£ 7.	50 f	£ 2.75 £	-	-£	2.75	-26.83%	D	D	АНН	HWB	Natalie Smith
Cultural Services - Premises Hire - During Opening Hours - Hire of meeting rooms seating up to 4 people Voluntary Sector	Z	£ 5.15 £	-	£	5.15 Z	£	£ 5.15	£ -	£ 5.	15 f	£ - £	-	£	-	0.00%	D	U	АНН	HWB	Natalie Smith
Cultural Services - Premises Hire - During Opening Hours - Hire of meeting rooms seating up to 4 people Voluntary Sector - General Public	-				Z	£	£ 10.25	£ -	£ 10.	25 f	£ 10.25 £	-	£	10.25	0.00%	D	N	АНН	HWB	Natalie Smith
AHH206-NS Cultural Services - Use of library space for home schooling (if space is available)					Z	ː F	Free of Charge	£ -	Free of Char	ge 1	f - f	-	£	-	0.00%	D	N	АНН	HWB	Natalie Smith
AHH177-NS Cultural Services - Use of library space for private tuition per hour - Private Tutor	S	£ 4.17 £	0.83	£	5.00 S	£	£ 4.17	£ 0.83	£ 5.	00	£ - £	-	£	-	0.00%	D	U	АНН	HWB	Natalie Smith
AHH178-NS Cultural Services - Use of library space for private tuition per hour - Council Department/ School	S	£ 2.08 £	0.42	£	2.50 S	£	£ 2.08	£ 0.42	£ 2.	50 f	£ - £	-	£	-	0.00%	D	U	АНН	HWB	Natalie Smith
AHH207-NS Cultural Services - Library and Hub Group Events					Z	£	£1 - £5 or Cost	£ -	£1 - £5 or Co	ost 1	£ - £	-	£	-	0.00%	D	N	АНН	HWB	Natalie Smith
AHH210-NS Cultural Services - Library and Hub Social Events					Z	. F	Free of Charge	£ -	Free of Char	ge i	£ - £	-	£	-	0.00%	D	N	АНН	HWB	Natalie Smith
AHH157-NS Cultural Services - Sales - Adult fiction - Hardback	Z	£ 0.50 £	-	£	0.50 Z	£	£ 0.50	£ -	£ 0.	50 £	£ - £	-	£	-	0.00%	D	U	АНН	HWB	Natalie Smith
AHH158-NS Cultural Services - Sales - Adult fiction - Paperback	Z	£ 0.25 £	-	£	0.25 Z	£	£ 0.25	£ -	£ 0.	25	£ - £	-	£	-	0.00%	D	U	АНН	HWB	Natalie Smith
AHH159-NS Cultural Services - Sales - Adult non fiction - Hardback	Z	£ 0.50 £	-	£	0.50 Z	£	£ 0.50	£ -	£ 0.	50 f	£ - £	-	£	-	0.00%	D	U	АНН	HWB	Natalie Smith
AHH160-NS Cultural Services - Sales - Adult non fiction - Paperback	Z	£ 0.25 £	-	£	0.25 Z	£	£ 0.25	£ -	£ 0.	25 f	£ - £	-	£	-	0.00%	D	U	АНН	HWB	Natalie Smith
AHH161-NS Cultural Services - Sales - CD's	Z	£ 0.50 £	-	£	0.50 Z	£	£ 0.50	£ -	£ 0.	50 1	£ - £	-	£	-	0.00%	D	U	АНН	HWB	Natalie Smith
AHH162-NS Cultural Services - Sales - Children's - Hardback	Z	£ 0.50 £	-	£	0.50 Z	£	£ 0.50	£ -	£ 0.	50 f	£ - £	-	£	-	0.00%	D	U	АНН	HWB	Natalie Smith
AHH163-NS Cultural Services - Sales - Children's - Paperback	Z	£ 0.25 £	-	£	0.25 Z	£	£ 0.25	£ -	£ 0.	25 f	£ - £	-	£	-	0.00%	D	U	АНН	HWB	Natalie Smith
AHH230-NS Cultural Services - Sales - Children's Workbooks - Each					S	£	£ 1.25	£ 0.25	£ 1.	50 f	£ 1.25 £	0.25	£	1.50	0.00%	D	N	АНН	HWB	Natalie Smith
AHH231-NS Cultural Services - Sales - Children's Workbooks - Any 4					S	£	£ 4.17	£ 0.83	£ 5.	00 f	£ 4.17 £	0.83	£	5.00	0.00%	D	N	АНН	HWB	Natalie Smith
AHH232-NS Cultural Services - Sales - Heritage Books					S		Sold at RRP	£ -	Sold at RRI	P	£ - £	-	£	-	0.00%	D	N	АНН	HWB	Natalie Smith
AHH173-NS Cultural Services - Internet and Library Computer Use - First 2 hours	S	Free of Charge £	-	Free of Ch	arge S	F	Free of Charge	£ -	Free of Char	ge 1	£ - £	-	£	-	0.00%	D	U	АНН	HWB	Natalie Smith
AHH176-NS Cultural Services - Board Games per issue	S	£ 1.25 £	0.25	£	1.50 S	£	£ 1.25	£ 0.25	£ 1.	50 f	£ - £	-	£	-	0.00%	D	U	АНН	HWB	Natalie Smith
AHH211-NS Cultural Services - Refreshments - Drinks - Sachet machine per sachet					S	£	£ 0.58	£ 0.12	£ 0.	70 f	£ 0.58 £	0.12	£	0.70	0.00%	D	N	АНН	HWB	Natalie Smith
AHH212-NS Cultural Services - Refreshments - Drinks - Urn per drink					S	£	£ 0.42	£ 0.08	£ 0.	50 f	£ 0.42 £	0.08	£	0.50	0.00%	D	N	АНН	HWB	Natalie Smith
AHH213-NS Cultural Services - Refreshments - Biscuits per pack					S	£	£ 0.25	£ 0.05	£ 0.	30 f	£ 0.25 £	0.05	£	0.30	0.00%	D	N	АНН	HWB	Natalie Smith

				_										_				
				S	£ 0.13	£ 0.0	03 £	0.15	£ 0.13	£ 0.0	03 £	0.15	0.00%	D	N	АНН	HWB	Natalie Smith
				S	£ 0.08	£ 0.0	02 £	0.10	£ 0.08	£ 0.0)2 £	0.10	0.00%	D	N	АНН	HWB	Natalie Smith
				S	£ 0.08	£ 0.0	02 £	0.10	£ 0.08	£ 0.0)2 £	0.10	0.00%	D	N	АНН	HWB	Natalie Smith
				S	£ 1.67	£ 0.3	33 £	2.00	£ 1.67	£ 0.3	33 £	2.00	0.00%	D	N	АНН	HWB	Natalie Smith
				S	£ 4.17	£ 0.8	83 £	5.00	£ 4.17	£ 0.8	33 £	5.00	0.00%	D	N	АНН	HWB	Natalie Smith
				S	£ 0.17	£ 0.0	03 £	0.20	£ 0.17	£ 0.0	03 £	0.20	0.00%	D	N	АНН	HWB	Natalie Smith
				S	£ 0.79	£ 0.1	16 £	0.95	£ 0.79	£ 0.1	16 £	0.95	0.00%	D	N	АНН	HWB	Natalie Smith
				S	£ 0.57	£ 0.1	11 £	0.68	£ 0.57	£ 0.1	11 £	0.68	0.00%	D	N	АНН	HWB	Natalie Smith
				S	£ 1.21	£ 0.2	24 £	1.45	£ 1.21	£ 0.2	24 £	1.45	0.00%	D	N	АНН	HWB	Natalie Smith
				S	£ 0.88	£ 0.1	18 £	1.05	£ 0.88	£ 0.1	18 £	1.05	0.00%	D	N	АНН	HWB	Natalie Smith
				S	£ 3.17	£ 0.6	63 £	3.80	£ 3.17	£ 0.6	53 £	3.80	0.00%	D	N	АНН	HWB	Natalie Smith
				S	£ 6.33	£ 1.2	27 £	7.60	£ 6.33	£ 1.2	27 £	7.60	0.00%	D	N	АНН	HWB	Natalie Smith
				S	£ 4.53	£ 0.9	91 £	5.44	£ 4.53	£ 0.9	91 £	5.44	0.00%	D	N	АНН	HWB	Natalie Smith
				S	£ 4.83	£ 0.9	97 £	5.80	£ 4.83	£ 0.9	97 £	5.80	0.00%	D	N	АНН	HWB	Natalie Smith
				S	£ 3.50	£ 0.7	70 £	4.20	£ 3.50	£ 0.7	70 £	4.20	0.00%	D	N	АНН	HWB	Natalie Smith
				S	£ 1.67	£ 0.3	33 £	2.00	£ 1.67	£ 0.3	33 £	2.00	0.00%	D	N	АНН	HWB	Natalie Smith
О	Up to £745 £	-	Up to £745	0	Up to £745	£	-	Up to £745	£ -	£	- £	-	0.00%	D	U	SEG	HWB	Sarah Attersall /Mike Jones
О	Up to £775 £	-	Up to £775	0	Up to £775	£	-	Up to £775	£ -	£	- £	-	0.00%	D	U	SEG	HWB	Sarah Attersall /Mike
0	Up to £650 £	-	Up to £650	0	Up to £650	£	-	Up to £650	£ -	£	- f	-	0.00%	D	U	SEG	HWB	Sarah Attersall /Mike
О	Up to 3.5% of net assets of P	-		()		T	-		£ -	£	- £	-	0.00%	D	U	SEG	HWB	Sarah Attersall /Mike
О	Up to £300 £	-	Up to £300	0	Up to £300	£			£ -	£	- f	Ξ -	0.00%	D	U	SEG	HWB	Sarah Attersall /Mike
О	Up to £216 £	-	Up to £216	0	Up to £216	£	-	Up to £216	£ -	£	- f	-	0.00%	D	U	SEG	HWB	Sarah Attersall /Mike
О	Up to £70 £	-	Up to £70	0	Up to £70	£	-	Up to £70	£ -	£	- f	-	0.00%	D	U	SEG	HWB	Sarah Attersall /Mike
О	Up to £140 £	-	Up to £140	0	Up to £140	£	-	Up to £140	£ -	£	- f	-	0.00%	D	U	SEG	HWB	Sarah Attersall /Mike
or o	υρ το 2.5% σι		υρ ιυ 2.5% υι		υρ ιο 2.5% οι	£	U	op to 2.5% or et assets of P,					0.00%	D		SEG	HWB	Sarah Attorsall /Miko
	0 0 0 0 0	O Up to £775 £ O Up to £650 £ O Up to 3.5% of net assets of P O Up to £300 £ O Up to £216 £ O Up to £70 £	O Up to £775 £ - O Up to £650 £ - O Up to 3.5% of net assets of P O Up to £300 £ - O Up to £216 £ - O Up to £70 £ -	O Up to £775 £ - Up to £775 O Up to £650 £ - Up to £650 O Up to 3.5% of net assets of P O Up to £300 £ - Up to £300 O Up to £216 £ - Up to £216 O Up to £70 £ - Up to £70 O Up to £140 £ - Up to £140	S S S S S S S S S S S S S S S S S S S	S	S £ 0.08 £ 0.00	S £ 0.08 £ 0.02 £ S £ 0.08 £ 0.03 £ S £ 0.17 £ 0.03 £ S £ 0.17 £ 0.03 £ S £ 0.57 £ 0.11 £ S £ 0.57 £ 0.57 £ D 0.57 £ 0.57 £ D 0.58 £ 0.57 £ 0.57 £ D 0.58 £ 0.57 £ 0.57 £ D 0.59 £ 0.59 £ D 0.5	S E 0.08 E 0.02 E 0.10 S E 0.08 E 0.02 E 0.10 S E 1.67 E 0.33 E 2.00 S E 1.67 E 0.33 E 2.00 S E 0.17 E 0.03 E 0.20 S E 0.79 E 0.16 E 0.95 S E 0.57 E 0.11 E 0.68 S E 1.21 E 0.24 E 1.45 S E 0.88 E 0.18 E 1.05 S E 0.88 E 0.97 E 5.80 S E 0.97 E 5	S £ 0.08 £ 0.02 £ 0.10 £ 0.08 S £ 0.08 £ 0.02 £ 0.10 £ 0.08 S £ 1.67 £ 0.33 £ 2.00 £ 1.67 S £ 4.17 £ 0.83 £ 5.00 £ 4.17 S £ 0.17 £ 0.03 £ 0.20 £ 0.17 S £ 0.17 £ 0.03 £ 0.20 £ 0.17 S £ 0.17 £ 0.03 £ 0.20 £ 0.17 S £ 0.57 £ 0.11 £ 0.68 £ 0.57 S £ 0.57 £ 0.11 £ 0.68 £ 0.57 S £ 0.57 £ 0.11 £ 0.68 £ 0.57 S £ 0.58 £ 0.58 £ 0.18 £ 1.05 £ 0.88 S £ 0.88 £ 0.18 £ 1.05 £ 0.88 S £ 0.88 £ 0.18 £ 1.05 £ 0.88 S £ 0.88 £ 0.18 £ 1.05 £ 0.88 S £ 0.88 £ 0.18 £ 1.05 £ 0.88 S £ 0.88 £ 0.18 £ 1.05 £ 0.88 S £ 0.88 £ 0.18 £ 1.05 £ 0.88 S £ 0.89 £ 0.97 £ 5.40 £ 0.33 S £ 0.97 £ 5.40 £ 0.33 S £ 0.97 £ 5.40 £ 0.33 S £ 0.97 £ 5.80 £ 0.35 S £ 0.97 £ 0.97 £ 5.80 £ 0.97 S £ 0.97 £ 0.97 £ 5.80 £ 0.97 S £ 0.97 £ 0.97 £ 5.80 £ 0.97 S £ 0.97 £ 0.97 £	S E 0.08 E 0.02 E 0.10 E 0.08 E 0.04	S & 0.08 & 0.02 & 0.10 & 0.08 & 0.02 & 0.10 & 0.08 & 0.02 & 0.02 & 0.00	S £ 0.08 £ 0.02 £ 0.10 £ 0.08 £ 0.02 £ 0.10 S £ 0.08 £ 0.02 £ 0.10 £ 0.08 £ 0.02 £ 0.10 S £ 1.67 £ 0.33 £ 2.00 £ 1.67 £ 0.33 £ 2.00 S £ 4.17 £ 0.83 £ 5.00 £ 4.17 £ 0.83 £ 5.00 S £ 0.17 £ 0.03 £ 0.20 £ 0.17 £ 0.03 £ 0.20 S £ 0.79 £ 0.16 £ 0.95 £ 0.79 £ 0.16 £ 0.95 £ 0.79 £ 0.16 £ 0.95 S £ 0.57 £ 0.11 £ 0.68 £ 0.57 £ 0.	S E 0.08 E 0.02 E 0.10 E 0.08 E 0.02 E 0.10 0.00% S E 1.67 E 0.33 E 2.00 E 1.67 E 0.33 E 2.00 0.00% S E 4.17 F 0.83 F 5.00 E 4.17 E 0.83 F 5.00 E 4.17 E 0.83 F 5.00 0.00% S E 0.17 E 0.33 E 2.00 E 0.16 E 0.03 E 0.00 E	S E 0.08 E 0.02 E 0.10 E 0.08 E 0.02 E 0.10 0.00% D S E 0.08 E 0.02 E 0.10 E 0.08 E 0.02 E 0.10 0.00% D S E 1.67 E 0.33 E 2.00 E 1.67 E 0.33 E 2.00 E 1.67 E 0.33 E 2.00 0.00% D S E 0.17 E 0.03 E 0.09 E 0.17 E 0.03 E 0.09 E 0.17 E 0.03 E 0.00 E 0.00% D S E 0.17 E 0.03 E 0.09 E 0.17 E 0.03 E 0.09 E 0.17 E 0.03 E 0.00 E 0.00% D S E 0.57 E 0.11 E 0.68 E 0.57 E 0.	N		S E ORB E ORB E ORB E DAD E DAD E DAD E DAD E DAD E DAD DAD

			202	2/23 - Charges					23/24 - Charges			Changes fr	om 2022/23					Detail	
Ref.	Name of Fee or Charge	VAT	Net Charge		_	al Charge	VAT		VAT Amount		Net Change			Total (%)	S/D S	Status	Direct.		Owner
AHH3-CW	Meals on Wheels - Service not applicable 2015-16 - per meal for services at day centres - Mid day meal	0	£ 4.00		6	4.00	0	REMOVED	£ -	REMOVED	£ -	£ -	£ -	0.00%	D	R	АНН	HWB	Catherine Wilson
AHH4-CW	Meals on Wheels - Service not applicable 2015-16 - per meal served at home	0	£ 4.00	£ -	£	4.00	0	REMOVED	£ -	REMOVED	£ -	£ -	£ -	0.00%	D	R	АНН	HWB	Catherine Wilson
AHH5-CW	Meals on Wheels - Service not applicable 2015-16 - per meal served at Luncheon Club	0	£ 4.00	£ -	£	4.00	0	REMOVED	£ -	REMOVED	£ -	£ -	£ -	0.00%	D	R	АНН	HWB	Catherine Wilson
AHH90-NS	Cultural Services - Borrowers Lost Tickets - Adult - First Loss	0	£ 2.60	£ -	£	2.60	0	REMOVED	£ -	REMOVED	£ -	£ -	£ -	0.00%	D	R	АНН	HWB	Natalie Smith
AHH91-NS	Cultural Services - Borrowers Lost Tickets - Adult - Second and subsequent loss	0	£ 3.10	£ -	£	3.10	0	REMOVED	£ -	REMOVED	£ -	£ -	£ -	0.00%	D	R	АНН	HWB	Natalie Smith
AHH92-NS	Cultural Services - Children's Lost Tickets - First Loss	0	Free of Charge	£ -	Free	e of Charge	0	REMOVED	£ -	REMOVED	£ -	£ -	£ -	0.00%	D	R	АНН	HWB	Natalie Smith
AHH93-NS	Cultural Services - Children's Lost Tickets - Second Loss	0	£ 2.60	£ -	£	2.60	0	REMOVED	£ -	REMOVED	£ -	£ -	£ -	0.00%	D	R	АНН	HWB	Natalie Smith
AHH98-NS	Cultural Services - Damaged and Lost items - Books for which no current value can be traced - Adults books	0	£ 30.00	£ -	£	30.00	0	REMOVED	£ -	REMOVED	£ -	£ -	£ -	0.00%	D	R	АНН	HWB	Natalie Smith
AHH99-NS	Cultural Services - Damaged and Lost items - Books for which no current value can be traced - Children's books	0	£ 20.00	£ -	£	20.00	0	REMOVED	£ -	REMOVED	£ -	£ -	£ -	0.00%	D	R	АНН	HWB	Natalie Smith
AHH100-NS	Cultural Services - Lost compact disc cassette inserts/ Cases and book wallets - Book wallets	0	£ 1.60	£ -	£	1.60	0	REMOVED	£ -	REMOVED	£ -	£ -	£ -	0.00%	D	R	АНН	HWB	Natalie Smith
AHH101-NS	Cultural Services - Lost compact disc cassette inserts/ Cases and book wallets - Compact Disc/CD Rom case	0	£ 2.10	£ -	£	2.10	0	REMOVED	£ -	REMOVED	£ -	£ -	£ -	0.00%	D	R	АНН	HWB	Natalie Smith
AHH102-NS	Cultural Services - Lost compact disc cassette inserts/ Cases and book wallets - Compact Disc/CD Rom or Cassette insert	0	Full Cost	£ -	F	ull Cost	0	REMOVED	£ -	REMOVED	£ -	£ -	£ -	0.00%	D	R	АНН	HWB	Natalie Smith
AHH103-NS	Cultural Services - Lost compact disc cassette inserts/ Cases and book wallets - DVD case	0	£ 2.10	£ -	£	2.10	0	REMOVED	£ -	REMOVED	£ -	£ -	£ -	0.00%	D	R	АНН	HWB	Natalie Smith
AHH104-NS	Cultural Services - Lost compact disc cassette inserts/ Cases and book wallets - DVD insert	0	Full Cost	£ -	F	ull Cost	0	REMOVED	f -	REMOVED	£ -	£ -	£ -	0.00%	D	R	АНН	HWB	Natalie Smith
AHH164-NS	Cultural Services - Sales - DVD's	S	£ 0.83	£ 0.17	£	1.00	S	REMOVED	f -	REMOVED	£ -	£ -	£ -	0.00%	D	R	АНН	HWB	Natalie Smith
AHH174-NS	Cultural Services -Internet and Word processing - Word processing - Black and white	S	£ 0.25	£ 0.05	£	0.30	S	REMOVED	f -	REMOVED	£ -	£ -	£ -	0.00%	D	R	АНН	HWB	Natalie Smith
AHH175-NS	Cultural Services -Internet and Word processing - Word processing - Colour	S	£ 0.25	£ 0.05	£	0.30	S	REMOVED	f -	REMOVED	£ -	£ -	£ -	0.00%	D	R	АНН	HWB	Natalie Smith

This page is intentionally left blank

3 November 2022	ITEM: 13										
Health and Wellbeing Overview and Scrutiny Committee											
Service Harmonisation Mid and South Essex ICB											
Wards and communities affected:	Key Decision:										
All	N/A										
Report of: Claire Hankey, Director of C South Essex Integrated Care Board	Communications and Eng	gagement Mid and									
Accountable Assistant Director: N/A											
Accountable Director: N/A											
This report is Public											

Executive Summary

The purpose of this report is to update the Committee on the Service Harmonisation Consultation for Mid and South Essex (MSE) Integrated Care Board (ICB). It sets out our ambition to harmonise the provision of six service areas due to differing historic commissioning policies within the five clinical commissioning groups.

The six service areas are:

- Bariatric Surgery (weight loss surgery)
- Breast asymmetry (surgery for uneven breasts)
- Breast reduction (making breasts smaller)
- Female Sterilisation
- Vasectomy (male sterilisation)
- Tertiary Fertility Services including:
 - Intra-uterine insemination (IUI)
 - In vitro fertilisation (IVF), with or without intra-cytoplasmic sperm injection (ICSI)
 - Sperm and oocyte donation.

1. Recommendation(s)

The Health and Wellbeing Overview and Scrutiny Committee is asked to:

- Note this update.
- Support the promotion of the consultation.
- Agree to receive the analysis of public consultation at a future meeting.

2. Introduction and Background

We want to change the policies for six clinical services that are only funded by the NHS in our area under certain circumstances.

At the moment the policies for these six services differ depending on where you live in our area. For example, people living in the commissioning areas of Basildon, Brentwood and Mid Essex can't access IVF services on the NHS, when people living in other areas of mid and south Essex can.

We want to change these policies, so everyone living in mid and south Essex has the same opportunities.

We have looked at the latest clinical evidence and practice for all six services nationally and locally. We have taken advice from a range of doctors, nurses, and other health and care professionals.

We have spoken to patients, the public and other key stakeholders across mid and south Essex to understand what is important for people when we make these decisions.

The cost of providing these services and the potential consequences of a decision to be made in the future has also been reviewed.

This is because we will need to balance the cost of providing these services with the cost of all the other care provided by the NHS in our area.

3. Process so far

3.1 Clinical Review Process

The Clinical and Multi-Professional Congress (hereafter referred to as Congress) is a group of experienced clinical and multi-professional staff, drawing together expertise from across our health and care system. The Congress was asked to review the six service areas (listed above) where service provision policies differed across the five CCGs. A panel of expert clinicians from across mid and south Essex was also convened where Congress recommended the use of criteria to define the population for which care should be funded e.g. Group Prior Approval or Individual Prior Approval.

3.2 Equality and Health Inequality Impact Assessments

Draft Equality and Health Inequality Impact Assessments (EHIIA) were completed for all six areas by a panel with expertise in inequalities, public health, Place (Alliance), primary care, clinical and procurement

3.3 Pre-consultation engagement

Pre-consultation engagement took place during August 2022. This was conducted via an online survey and targeted focus groups with those most likely to be impacted by the policies.

A desk-top review of all previous reports, consultations and engagement covering these areas was undertaken.

This also covered a review of the policies for neighbouring ICS's. The following points appeared across all six treatment areas for the committee to note:

- The importance of fairness and equity.
- Affordability (particularly about fertility services).
- Impact on mental health for individuals.

Two clear and consistent themes were fairness and equity, ensuring that anyone in mid and south Essex should be able to access services in the same way regardless of where they live.

Affordability, keeping a service free, was also essential to provide those on lower income or those with an inability to pay access to services.

When it comes to making decisions about access to services, people wanted there to be greater consideration of the emotional impact of infertility, dealing with larger and/or uneven breasts and obesity.

3.4 Review of Finance

Looking at our finances, we have found:

- The current cost of the existing provision of these services is around £1 million
- We estimate adopting the policies across mid and south Essex will result in an additional annual cost of around £1 1.1 million.
- The largest increase in demand would relate to fertility services because of extending their availability in areas where previously there was less availability.

The proposals we have set out are therefore likely to mean a greater cost to the NHS as more people will be able to access them than are currently entitled to under the existing policies.

4. Consulting on Proposals

The proposals for the consultation can be found in appendix 1 and the consultation period will run from 31st October to 19th December 2022.

The consultation process will be promoted as a programme of activities with an emphasis on seeking participation from those groups most likely to be impacted by any change.

People will be encouraged to use an online feedback questionnaire to submit their views, but we will also invite feedback in any of the following ways:

- By letter or email to the ICB central get involved email.
- By attending a meeting or workshop, where there will be structured notes taking and minutes.
- Focus group/conversations with a range of targeted groups including, LGBTQ+, learning disabilities groups, faith groups, fertility groups, men's groups.

The consultation plan, documents and questionnaire will be sent out to all Committee members before the committee meeting.

For the intervening period between now and decision-making, residents will continue to be subject to the policy according to the location of their registered GP (e.g., if registered to a practice in Basildon and Brentwood, the service offered for the registered population by the predecessor CCG would be observed).

5. Reasons for Recommendation

The committee is asked to note and support the service harmonisation consultation process with the mid and south Essex residents on the proposed harmonisation of the ICB's commissioning policy.

6. Next Steps

The consultation will commence 31st October 2022 and run through until 19th December 2022.

The MSE ICB Board will be presented with a decision-making business case in February 2023 including the analysis of the public consultation

7. Appendices to the report

Appendix 1 – Consultation Process

Report Author:

Claire Hankey

Director of Communications and Engagement

Mid and South Essex Integrated Care Board

Consultation proposal

Procedure	Proposal (for consultation)
	Service provision via: Group Prior Approval
Bariatric Surgery	 Recommended threshold criteria: NICE criteria, e.g. The person has a BMI of 40 kg/m2 or more, or between 35 kg/m2 and 40 kg/m2 and other significant disease (e.g. type 2 diabetes or high blood pressure) that could be improved if they lost weight. All appropriate non-surgical measures have been tried but the person has not achieved or maintained adequate, clinically beneficial weight loss. The person has been receiving or will receive intensive management in a tier 3 service. The person is generally fit for anaesthesia and surgery. The person commits to the need for long-term follow-up. EHIIA points of note: Race/ ethnicity - BMI threshold for different ethnic groups may be reviewed in accordance with latest national evidence.
	Service provision via: Individual Prior Approval
Breast Asymmetry	 Recommended threshold criteria: The goal of surgery is to correct a significant deformity which is causing an impact on health. Patients will be eligible if all the following are confirmed: Clinical evidence rules out any other medical/physical problems to cause these symptoms; and the wearing of a professionally fitted brassiere has not relieved the symptoms, and There is a difference of at least 2 cup sizes (e.g. C and DD cup size differential) OR evidence of another serious functional impairment for at least one year. and Full evidence is provided of all conservative management options that have been attempted, and The patient is a non-smoker and Patient has had no change in cup size for 1 year, and has reached end of puberty (referral should be delayed if
	 end of puberty has not been reached). Only unilateral breast reduction (not unilateral breast augmentation) will be funded.

Proposal (for consultation)		
This policy does not cover gynaecomastia.		
EHIIA points of note : Sex (Gender) - may result in increased access for women, as not previously funded in B&B or ME.		
Service provision via: Individual Prior Approval		
 Recommended threshold criteria: The patient is suffering from neck ache or backache. Clinical evidence will need to be produced to rule out any other medical/physical problems to cause these symptoms; and the wearing of a professionally fitted brassiere has not relieved the symptoms, and The patient has persistent intertrigo for at least one year and confirmed by GP OR another serious functional impairment for at least one year. and Full evidence is provided of all conservative management options that have been attempted, including weight management services where appropriate and The patient has a BMI <27 and evidence that the weight has been stable for 12 months, and The patient is a non-smoker and At least 1kg is planned to be removed from each breast. Patients who have predictable breast changes due to pregnancy are excluded. EHIIA points of note: Sex (Gender) - may result in increased access for women, as not previously funded in ME. 		
Service provision via: Group Prior Approval		
Recommended threshold criteria:		
• Family complete: The woman is certain that her family is complete or that she never wants children in the future.		

Procedure	Proposal (for consultation)		
	 Contraception: AND there is an absolute clinical contraindication to Long Acting Reversible Contraception (LARC) or has severe side effects to the use of LARC or declines a trial of LARC after counselling from a healthcare professional experienced in fitting these devices. Capacity: AND the woman has mental capacity OR all necessary arrangements have been completed to either support her to a position of having capacity or where appropriate advocacy arrangements are in place, in compliance with latest capacity guidance. 		
	• Counselling: AND she aware that the procedure is permanent but has a failure rate, that reversal is not funded on the NHS (except via Individual Funding Requests), that other forms of LARC have a similar success rate, with lower risk profile. Counselling must also include consideration of vasectomy for her partner where appropriate.		
	BMI: AND she must have a BMI less than 35, due to increased clinical risk associated with BMI of 35 and above.		
	• Exemptions: women who have a medical condition making pregnancy dangerous or where LARC is contra- indicated or inappropriate will be exempt from these criteria and female sterilisation will be routinely funded.		
	EHIIA points of note:		
	 Mental Health/ Learning disability: criteria clarified around mental capacity, to ensure equality of access for those with impaired capacity. 		
	• Sex (Gender): Not previously commissioned in Mid Essex (ME), was routinely funded in Castle Point and Rochford (CPR), Southend, Thurrock. Women in ME should have greater access. Do not expect negative impact in CPR, S & T as criteria used should reflect previous clinical decision-making criteria.		
	• Economically deprived communities: higher rates of obesity, therefore more affected by BMI criterion than less economically deprived communities. However, criteria reflect prior clinical practice and so is not anticipated to result in a change in access.		
	Service provision via:		
	Vasectomy under Local anaesthetic: Routinely funded		
Vasectomy	Vasectomy under General anaesthetic: Group Prior Approval		
vasectomy	Recommended threshold criteria for Vasectomy under General Anaesthetic:		
	Previous documented adverse reaction to local anaesthesia.		

Procedure	Proposal (for consultation)		
	OR		
	 Scarring or deformity distorting the anatomy of the scrotal sac or content making identification and/or control of the spermatic cord through the skin difficult to achieve. 		
	EHIIA points of note:		
	 Equality: may increase gender equality, reducing burden on women to undergo long-acting reversible contraception, female sterilisation, abortion or pregnancy. 		
	• Economically deprived communities: may increase access to permanent contraception, reduce need for abortion.		
	Service provision via: Individual Prior Approval		
	Recommended threshold criteria:		
Tertiary Fertility Services	• IVF: A full cycle defined as up to one fresh and one frozen embryo transfer. This will include the cost of freezing and storage. For patients who do not achieve a live birth with the fresh embryo transfer, the transfer of one frozen embryo will be funded. The age of mother at the time that the embryos are frozen is required to be within the age limits set out in the policy. This also applies to the age at transfer.		
	 Cause of infertility: Couples who have been diagnosed as having a male factor or female factor problems or have had unexplained infertility for at least 2 years, taking into consideration both age and waiting list times. Where the partner receiving IVF is 40-42, the period of unexplained infertility should be at least 1 year. 		
	• Eligible Couples will be offered: a maximum of 2 full cycles of IVF+/-ICSI (local definition of a full cycle) where the partner receiving treatment is between the age of 23 and 39.		
	 Where the partner is between the age of 40-42, a maximum of 1 full cycle (local definition) will be offered. Patients younger than 23 will be considered where investigations have shown conception would be impossible without fertility treatment. 		
	 Any previous IVF cycles, whether self- or NHS-funded, will count towards the total number offered by the ICB. The partner receiving IVF should have been registered to an MSE practice for at least 12 months preceding referral to IVF services. 		
	• BMI : Women will only be considered for treatment if their BMI is between 19-30 (Kg/m2). Women with BMI >30 should be referred to the appropriate obesity management pathway.		

Procedure	Proposal (for consultation)		
	 Men with a BMI of >35 will not be considered for treatment and should be referred to appropriate obesity management pathway. 		
	Smoking: Couples must not be non-smoking at the time of treatment.		
	Same Sex Couples: If six cycles of privately funded IUI have been unsuccessful, demonstrating infertility, the couple will be eligible for IVF as above.		
	 Donor gametes: Up to one batch (usually 6) of donor oocytes and one batch of sperm will be funded. Where more than two viable embryos are generated, up to two transfers will be funded in line with the rest of the policy. Any remaining embryos will be subject to the same criteria as if the oocytes were the couple's own. Fertility products will be stored in line with relevant national guidance. 		
	• Living Children : Fertility treatment will only be offered to couples where the following two criteria are met: a where there are no living children in the current relationship b) where neither partner has children from previous relationships. This includes any adopted child within their current or previous relationships		
	Intrauterine insemination (IUI) will not be funded.		
	 EHIIA points of note: Age: note age restrictions within criteria. 		
	 Sexual orientation: women in same-sex relationship have to self-fund IUI prior to being eligible for IVF. Under recommended criteria, same sex couples would now be eligible for the same number of cycles as heterosexual couples. 		
	Sex (gender): Men unable to access this service.		

The table below clarifies any changes proposed to service provision consultation.

Procedure	Previous CCG service provision	ICB service provision proposal for consultation
Bariatric surgery	Basildon and Brentwood (BB): Individual Prior Approval (IPA) Mid Essex (ME): IPA Southend and Castle Point and Rochford (SCPR): Group Prior Approval (GPA) Thurrock: GPA	Group Prior Approval (GPA)
Breast asymmetry	BB: Not funded ME: Not funded S&CPR: IPA T: IPA	Individual Prior Approval (IPA)
Breast reduction	BB: IPA ME: Not funded SCPR: IPA T: IPA	IPA
Female sterilisation	BB: GPA ME: Not funded S&CPR: Routinely funded T: Routinely funded	GPA
Vasectomy	BB: Local Anaesthetic (LA) = Routinely funded General Anaesthetic (GA) = GPA ME: Not funded SCPR: LA = Routinely funded GA = GPA T: LA = Routinely funded GA = GPA	LA: Routinely funded GA: GPA

Procedure	Previous CCG service provision	ICB service provision proposal for consultation
Tertiary Fertility services	BB: Not funded ME: Not funded SCPR: IPA T: IPA	IPA

This page is intentionally left blank

Health and Wellbeing Overview & Scrutiny Committee Work Programme 2022/2023

Dates of Meetings: 7 June 2022, 1 September 2022, 3 November 2022, 12 January 2023 and 9 March 2023

Topic	Lead Officer	Requested by Officer/Member	
7 June 2022			
HealthWatch	Kim James	Members	
Thurrock Health and Wellbeing Strategy 2022 - 2026	Jo Broadbent	Officers	
Integrated Medical Centres Update (PowerPoint)	Tiffany Hemming	Members	
Adult's Integrated Care Strategy	Les Billingham / Ceri Armstrong	Officers	
Integrated Community Equipment Service (ICES)	lan Kennard	Officers	
Work Programme	Democratic Services	Officers	
1 September 2022			
HealthWatch	Kim James	Members	
2021/22 Annual Complaints and Representations Report – Adult Social Care	Lee Henley	Officers	
Gray's IMWC Engagement Update (PowerPoint)	Tina Starling and Stephen Porter	Members	
Contract for Occupational Therapy and Independent Mobility Assessment Service	lan Kennard	Officers	
Contract to Supply, Install, Maintain & Repair Telecare Equipment	lan Kennard	Officers	
Work Programme	Democratic Services	Officers	
3 November 2022			

HealthWatch	Kim James	Members
Annual Public Health Report 2022	Jo Broadbent	Members
Adults, Housing and Health - Fees and Charges Pricing Strategy 2023/24	Catherine Wilson	Officers
Under Doctoring in Thurrock (PowerPoint)	Steve Porter	Members
Integrated Medical Centres Update (PowerPoint)	Tiffany Hemming	Members
Community In-Patient Beds in Mid and South Essex	James Wilson and Andy Vowles	Officers
Transforming Health and Care in Thurrock (PowerPoint)	Tiffany Hemmings	Officers
Request to Consult for the Charging of Assistive Technology Monitoring Service	lan Kennard	Officers
Service Harmonisation Mid and South Essex ICB	Claire Hankey	Officers
Work Programme	Democratic Services	Officers
	12 January 2023	
HealthWatch	Kim James	Members
Health and Air Quality	Leigh Nicholson	Members
Developing a New Residential Care Facility in South Ockendon	Christopher Smith	Officers
Integrated Medical Centres Update (PowerPoint)	Tiffany Hemming	Members
Active Travel Needs Assessment	Jo Ferry	Officers
Self-Care Joint Strategic Needs Assessment	Emma Sanford	Officers
Alcohol & Substance Misuse	Phil Gregory or Helen Forster	Officers
Portfolio Holder Report	Cllr Huelin	Members
Work Programme	Democratic Services	Officers

9 March 2023			
HealthWatch	Kim James	Members	
Personality Disorders and Complex Needs Report	Mark Tebbs	Members	
Dementia Strategy - Thurrock Implementation Plan -	Sarah Turner	Officers	
Integrated Medical Centres Update (PowerPoint)	Tiffany Hemming	Members	
Work Programme	Democratic Services	Officers	
Briefing Notes			

Items for 2023/24 Work Programme:

Portfolio Holder Report

Clerk: Jenny Shade Last Updated: July 2022

This page is intentionally left blank